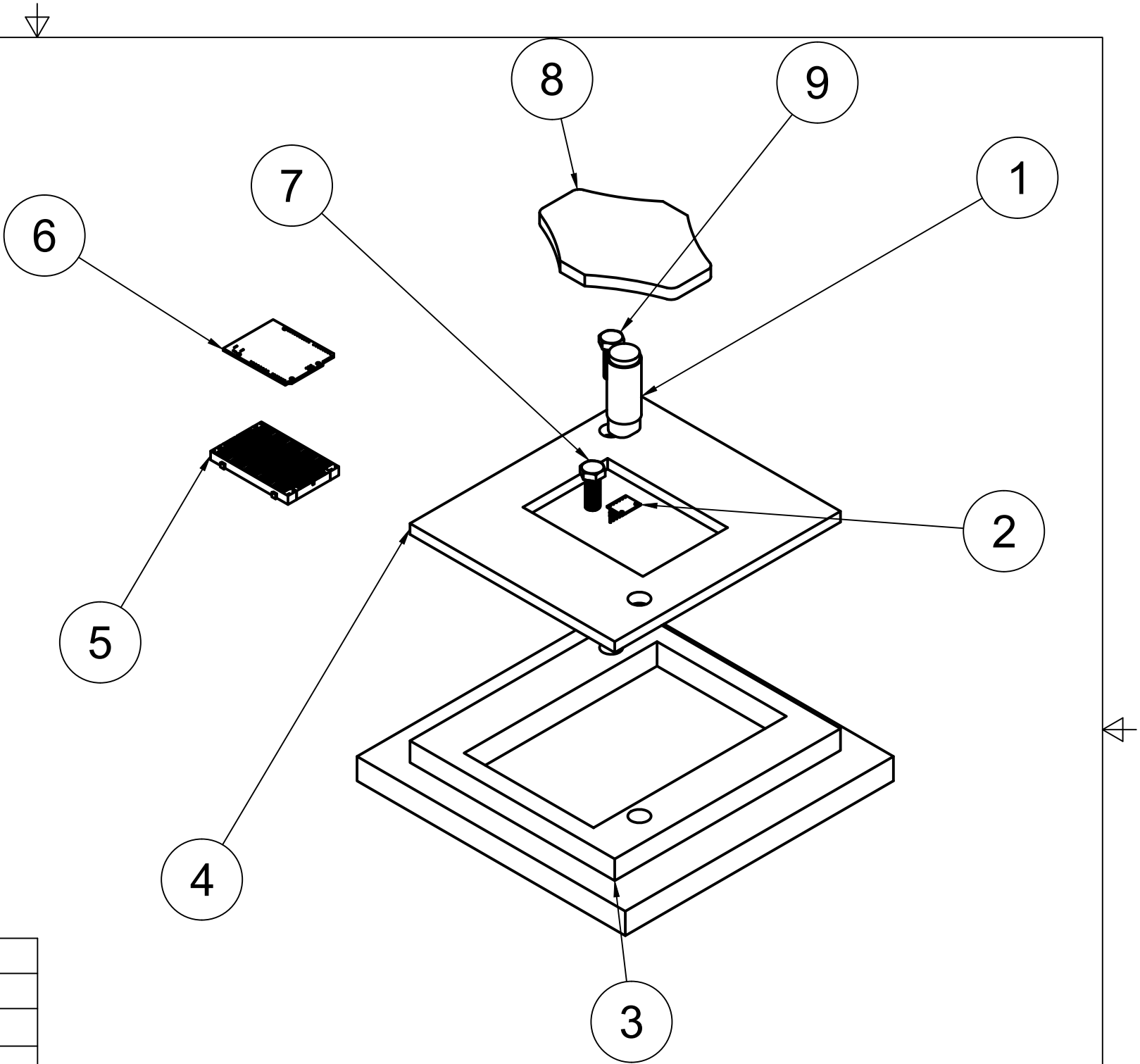
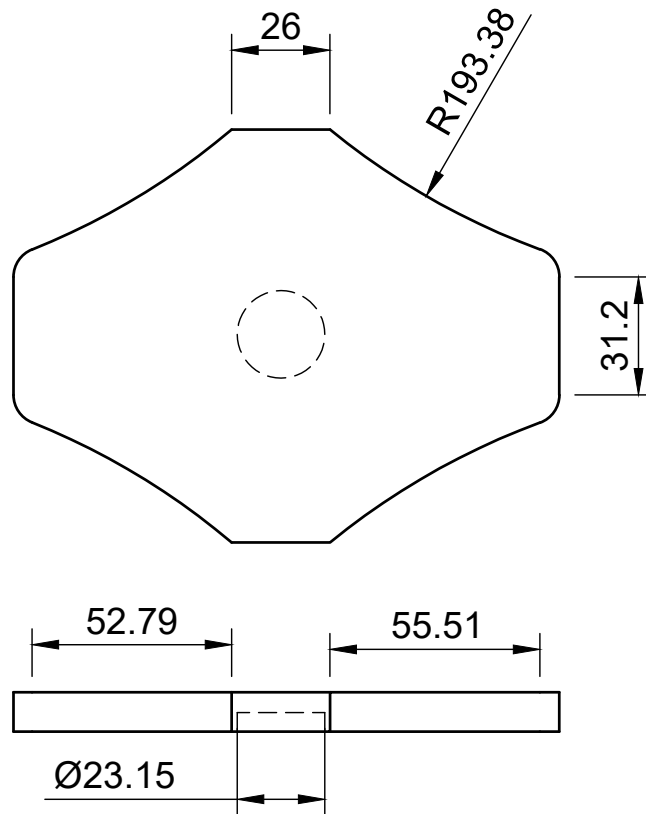


Dept.	Technical reference	Created by Abdalla Mohamed 2022-10-25	Approved by		
		Document type	Document status		
		Title Directional Controller	DWG No. 1		
			Rev. 0	Date of issue 2022-10-25	Sheet 1/1

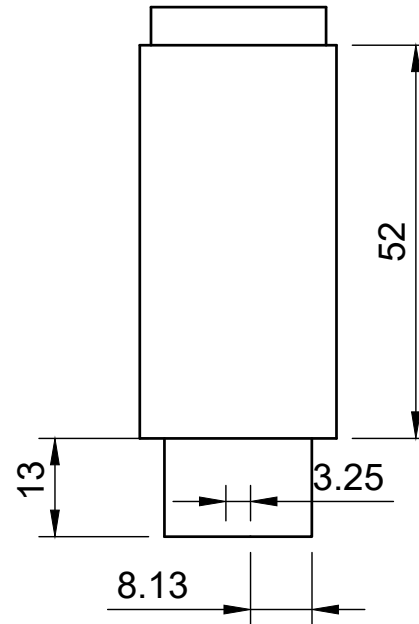
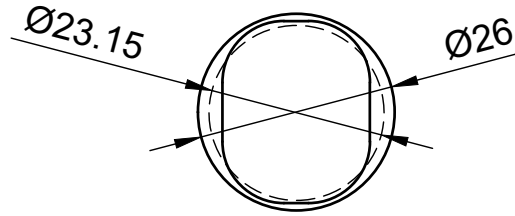


PARTS LIST				
ITEM	QTY	PART NUMBER	DESCRIPTION	MATERIAL
1	1	STICK		STEEL
2	1	GYROSENSOR		STEEL
3	1	BASE		STEEL
4	1	COVER		STEEL
5	1	BREADBOARD		STEEL
6	1	ARDUINO_LEONARD O		STEEL
7	1	M10 V1		STEEL
8	1	TOP		STEEL
9	1	M10 V1 (1)		STEEL

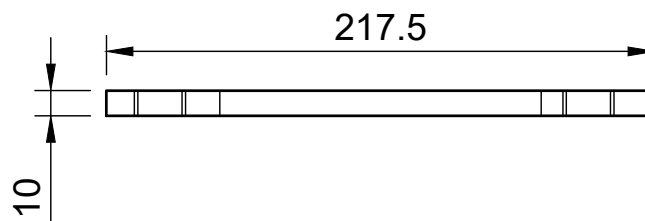
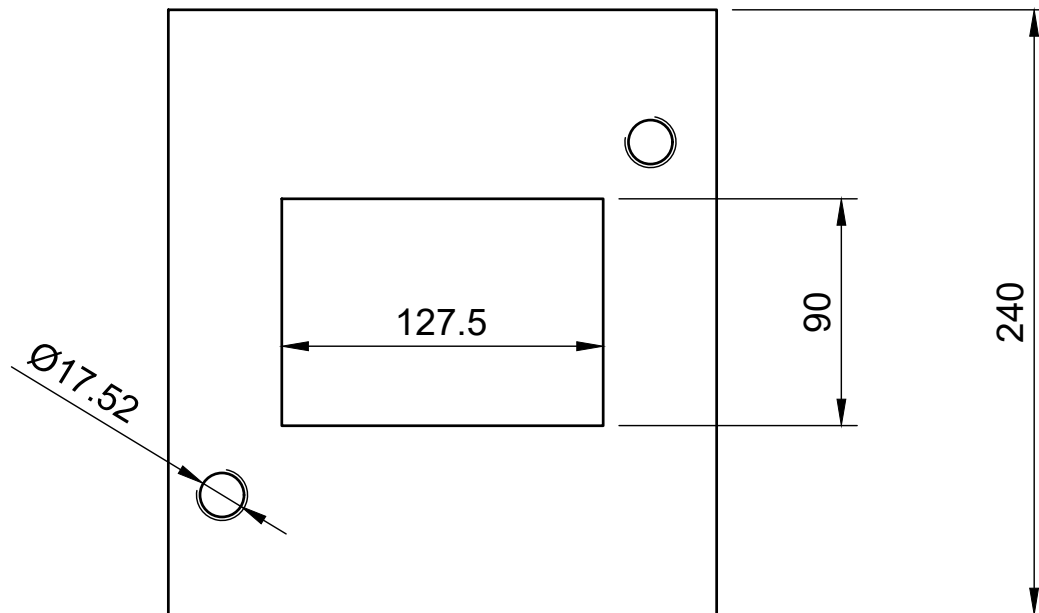
		PROJECT			
		Foot Controller			
		TITLE			
		Directional Controller Exploded View			
APPROVED		SIZE	CODE	DWG NO	REV
CHECKED		B			
DRAWN		SCALE 1:4		WEIGHT	SHEET 1/1
Abdalla Mohamed 2022-10-25					



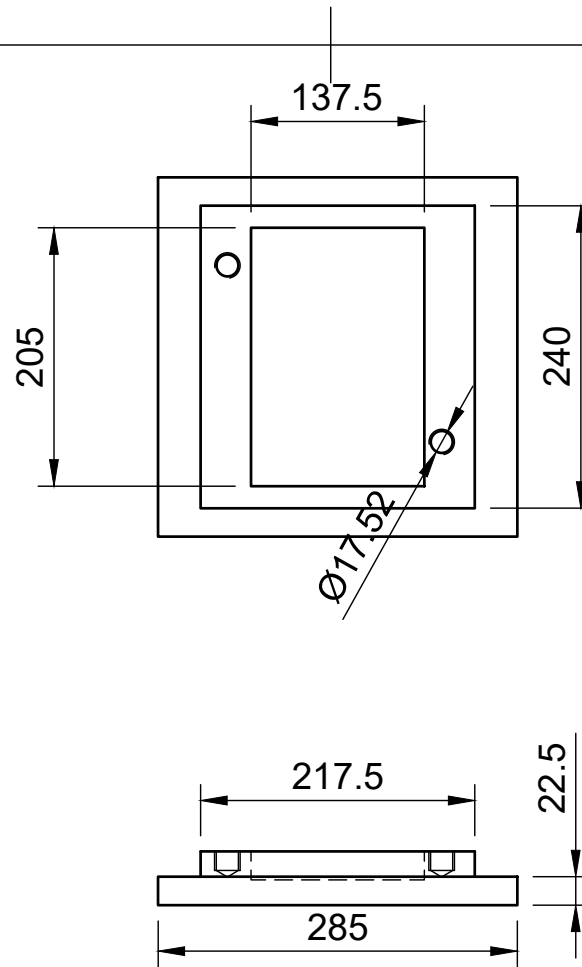
Dept.	Technical reference	Created by Abdalla Mohamed 2022-10-25	Approved by		
		Document type	Document status		
		Title Foot Placement (Top)	DWG No. 1		
			Rev. 0	Date of issue 2022-10-25	Sheet 1/1



Dept.	Technical reference	Created by Abdalla Mohamed 2022-10-25	Approved by		
		Document type	Document status		
		Title Gyroscope Stick	DWG No. 1		
			Rev. 0	Date of issue 2022-10-25	Sheet 1/1



Dept.	Technical reference	Created by Abdalla Mohamed 2022-10-25	Approved by		
		Document type	Document status		
		Title Cover for Base of Directional Controller	DWG No.  1		
			Rev. 0	Date of issue 2022-10-25	Sheet 1/1



Dept.	Technical reference	Created by Abdalla Mohamed 2022-10-25	Approved by		
		Document type	Document status		
		Title Directional Controller Base	DWG No. 1		
			Rev. 0	Date of issue 2022-10-25	Sheet 1/1