

LAPORAN PRAKTIKUM BAB 13
(Upload & Registrasi)
DESAIN DAN PEMROGRAMAN WEB



Oleh :
ANGGA MAULANA ATHAARIQ
TI 2B / 09
1741720138

PROGRAM STUDI D-IV TEKNIK INFORMATIKA
JURUSAN TEKNOLOGI INFORMASI
POLITEKNIK NEGERI MALANG
2018

A.) UPLOAD

Link github: <https://github.com/anggamaulanaathaariq>

1. tambah_data.php

```
Welcome  edit.php  register.php  functions.php  hapus.php  index.php

1  <?php
2      require 'functions.php';
3      // cek apakah button submit sudah di tekan atau belum
4
5      if(isset($_POST['submit']))
6      {
7          // cek sukses data ditambah menggunakan function tambah pada function.php
8          //var_dump($_POST);
9          //var_dump($_FILES);
10         //die();
11
12         $nama = $_POST["Nama"];
13         $nim = $_POST["Nim"];
14         $email = $_POST["Email"];
15         $jurusan = $_POST["Jurusan"];
16         //$gambar=$_POST["Gambar"];
17
18
19         $gambar=upload();
20         if(!$gambar)
21         {
22             return false;
23         }
24         $query= "INSERT INTO mahasiswa VALUES
25         |      ('', '$nama', '$nim', '$email', '$jurusan', '$gambar')";
26         mysqli_query($conn,$query);
27
28         if(mysqli_affected_rows($conn) > 0) {
29             echo "data berhasil disimpan";
30         }
31         else {
32             echo "gagal!";
33             echo "<br>";
34             echo mysqli_error($conn);
35         }
36     }
```

```

Welcome  edit.php  register.php  functions.php  hapus.php  index.php  tambah.php  registrasi.php  tambah_data.php x
38
39 <!DOCTYPE html>
40 <html lang="en">
41 <head>
42 <meta charset="UTF-8">
43 <meta name="viewport" content="width=device-width, initial-scale=1.0">
44 <meta http-equiv="X-UA-Compatible" content="ie=edge">
45 <link rel="stylesheet" href="https://maxcdn.bootstrapcdn.com/bootstrap/3.3.7/css/bootstrap.min.css">
46 <script src="https://ajax.googleapis.com/ajax/libs/jquery/3.3.1/jquery.min.js"></script>
47 <script src="https://maxcdn.bootstrapcdn.com/bootstrap/3.3.7/js/bootstrap.min.js"></script>
48 <title>Tambah Data</title>
49 </head>
50 <body>
51
52 <!-- Latest compiled and minified CSS -->
53 <link rel="stylesheet" href="https://maxcdn.bootstrapcdn.com/bootstrap/3.3.7/css/bootstrap.min.css" integrity="sha384-BViiSIFek1dGmJRAKycuHAHRg3
54
55 <!-- Optional theme -->
56 <link rel="stylesheet" href="https://maxcdn.bootstrapcdn.com/bootstrap/3.3.7/css/bootstrap-theme.min.css" integrity="sha384-rHyoN1iRsVXV4nD0Jutln
57
58 <!-- Latest compiled and minified JavaScript -->
59 <script src="https://maxcdn.bootstrapcdn.com/bootstrap/3.3.7/js/bootstrap.min.js" integrity="sha384-Tc5IQib027qvyjSMF4jOMaLkfuWvXZxUPnCJA712mCWNi
60
61 <nav class="navbar navbar-default" role="navigation">
62 <!-- Brand and toggle get grouped for better mobile display -->
63 <div class="navbar-header">
64 <button type="button" class="navbar-toggle" data-toggle="collapse" data-target=".navbar-ex1-collapse">
65 <span class="sr-only">Toggle navigation</span>
66 <span class="icon-bar"></span>
67 <span class="icon-bar"></span>
68 <span class="icon-bar"></span>
69 </button>
70 <a>
71 </div>
72
73 <!-- Collect the nav links, forms, and other content for toggling -->
74 <div class="collapse navbar-collapse navbar-ex1-collapse">
75 <ul class="nav navbar-nav">
76 <li class="active"><a href="index.php">Daftar Mahasiswa</a></li>
77 <li><a href="tambah_data.php">Tambah Data Mahasiswa</a></li>
78 <li><a href="registrasi.php">Registrasi Mahasiswa</a></li>
79 </ul>
80 </nav>
81
82 <h1 align=center>Tambah Data Mahasiswa</h1>
83 <center><h5> SELAMAT DATANG DI WEB POLITEKNIK NEGERI MALANG </h5></center>
84 <table align=center>
85 <form action="" method="post" enctype="multipart/form-data">
86 <tr>
87 <td>
88 <!-- for pada label terhubung dengan id jadi jika label nama diklik maka textfield nama akan aktif juga-->
89 <td><label for="Nama">Nama</label></td>
90 <td><input type="text" name="Nama" id="Nama"></td>
91 </tr>
92 <tr>
93 <td><label for="Nim">Nim</label></td>
94 <td><input type="text" name="Nim" id="Nim" required></td>
95 </tr>
96 <tr>
97 <td><label for="Email">Email</label></td>
98 <td><input type="text" name="Email" id="Email" required></td>
99 </tr>
100 <tr>
101 <td><label for="Jurusan">Jurusan</label></td>
102 <td><input type="text" name="Jurusan" id="Jurusan" required></td>
103 </tr>
104 <tr>
105 <td><label for="Gambar">Gambar</label></td>
106 <td><input type="file" name="Gambar" id="Gambar" required></td>
107 </tr>

```

2. Penambahan fungsi php pada tambah_data.php

```
1  <?php
2      require 'functions.php';
3      // cek apakah button submit sudah di tekan atau belum
4
5      if(isset($_POST['submit']))
6      {
7          // cek sukses data ditambah menggunakan function tambah pada function.php
8          var_dump($_POST);
9          var_dump($_FILES);
10         die();
11     }
```

3. Hasil page source tambah_data setelah menambahkan data

```
1  array(5) {
2      ["Nama"]=>
3      string(13) "Angga Maulana"
4      ["Nim"]=>
5      string(10) "1741720189"
6      ["Email"]=>
7      string(21) "am.athaariq@gmail.com"
8      ["Jurusan"]=>
9      string(5) "sipil"
10     ["submit"]=>
11     string(0) ""
12 }
13 array(1) {
14     ["Gambar"]=>
15     array(5) {
16         ["name"]=>
17         string(8) "dika.jpg"
18         ["type"]=>
19         string(10) "image/jpeg"
20         ["tmp_name"]=>
21         string(24) "C:\xampp\tmp\php8A69.tmp"
22         ["error"]=>
23         int(0)
24         ["size"]=>
25         int(17798)
26     }
27 }
28 }
```

4. Penambahan function tambah \$data pada functions.php

```
21
22     function tambah_data($data)
23     {
24         global $conn;
25
26         $nama = htmlspecialchars($data["Nama"]);
27         $nim = htmlspecialchars($data["Nim"]);
28         $email = htmlspecialchars($data["Email"]);
29         $jurusan = htmlspecialchars($data["Jurusan"]);
30         //$gambar=$_POST["Gambar"];
31
32
33         $gambar=upload();
34         if(!$gambar)
35         {
36             return false;
37         }
38         $query= "INSERT INTO mahasiswa VALUES
39         |      ('','$nama','$nim','$email','$jurusan','$gambar')";
40         mysqli_query($conn,$query);
41
42         return mysqli_affected_rows($conn);
43     }
44
```

5. Penambahan function upload pada fucntions.php

```
52     function upload()
53     {
54         $nama_file  =$_FILES['Gambar']['name'];
55         $ukuran_file=$_FILES['Gambar']['size'];
56         $error       =$_FILES['Gambar']['error'];
57         $tmpfile     =$_FILES['Gambar']['tmp_name'];
58
59
60         if($error===4)
61         {
62             echo "
63             <script>
64             alert('Tidak ada gambar yang diupload');
65             </script>
66             ";
67             return false;
68         }
69         $jenis_gambar=['jpg','jpeg','gif'];
70         $pecah_gambar=explode('.', $nama_file);
71         $pecah_gambar=strtolower(end($pecah_gambar));
72         if(!in_array($pecah_gambar,$jenis_gambar))
73         {
74             echo "
75             <script>
76             alert('yang anda upload bukan file gambar');
77             </script>
78             ";
79             return false;

```

```
81     if($ukuran_file> 1000000)
82     {
83         echo"
84         <script>
85         alert('ukuran gambar terlalu besar');
86         </script>
87         ";
88         return false;
89     }
90     move_uploaded_file($tmpfile, 'image/'.$nama_file);
91
92     return $nama_file;
93
94     $namafilebaru=uniqid();
95     $namafilebaru .= '.';
96     $namafilebaru .= $pecah_gambar;
97
98     move_uploaded_file($tempfile, 'image/'.$namafilebaru);
99
100    return $namafileterbaru;
```

6. Hasil tambah_data.php setelah upload

Daftar Mahasiswa

Tambah Data Mahasiswa

Registrasi Mahasiswa

Tambah Data Mahasiswa

SELAMAT DATANG DI WEB POLITEKNIK NEGERI MALANG

Nama

Angga Maulana Athaariq

Nim

1741720138

Email

am.athaariq@gmail.com

Jurusan

Informatika

Gambar






Choose File

dika.jpg

Tambah

Daftar Mahasiswa

Tambah Data Mahasiswa




No.	Nama	Nim	Email	Jurusan	Gambar	Aksi
1	Angga Maulana	174172013	am.athaariq@gmail.com	Informatika		Edit Hapus
2	Angga Maulana	174172013	am.athaariq@gmail.com	Informatika		Edit Hapus
3	pace	174172013	pace@gmail.com	Informatika		Edit Hapus
4	Angga Maulana	174172018	am.athaariq@gmail.com	Informatika		Edit Hapus
5	Angga Maulana Athaariq	174172013	am.athaariq@gmail.com	Informatika		Edit Hapus

7. Perbaikan function upload pada functions.php

```
52 function upload()
53 {
54     $nama_file = $_FILES['Gambar']['name'];
55     $ukuran_file=$_FILES['Gambar']['size'];
56     $error      =$_FILES['Gambar']['error'];
57     $tmpfile     =$_FILES['Gambar']['tmp_name'];
58
59
60     if($error===4)
61     {
62         echo"
63         <script>
64         alert('Tidak ada gambar yang diupload');
65         </script>
66         ";
67         return false;
68     }
69     $jenis_gambar=['jpg','jpeg','gif'];
70     $pecah_gambar=explode('.', $nama_file);
71     $pecah_gambar=strtolower(end($pecah_gambar));
72     if(!in_array($pecah_gambar,$jenis_gambar))
73     {
74         echo "
75         <script>
76         alert('yang anda upload bukan file gambar');
77         </script>
78         ";
79         return false;
80
81     if($ukuran_file> 1000000)
82     {
83         echo"
84         <script>
85         alert('ukuran gambar terlalu besar');
86         </script>
87         ";
88         return false;
89     }
90     move_uploaded_file($tmpfile, 'image/'.$nama_file);
91
92     return $nama_file;
93
94     $namafilebaru=uniqid();
95     $namafilebaru .= '.';
96     $namafilebaru .= $pecah_gambar;
97
98     move_uploaded_file($tempfile, 'image/'.$namafilebaru);
99
100     return $namafileterbaru;
101 }
```


8. Database

+ Options

 			id	Nama	Nim	Email	Jurusan	Gambar	
<input type="checkbox"/>	 Edit	 Copy	 Delete	9	Angga Maulana	174172013	am.athaariq@gmail.com	Informatika	dito.jpg
<input type="checkbox"/>	 Edit	 Copy	 Delete	17	Angga Maulana	174172013	am.athaariq@gmail.com	Informatika	dika.jpg
<input type="checkbox"/>	 Edit	 Copy	 Delete	18	pace	174172013	pace@gmail.com	Informatika	dino.jpg
<input type="checkbox"/>	 Edit	 Copy	 Delete	42	Angga Maulana	174172018	am.athaariq@gmail.com	Informatika	dika.jpg
<input type="checkbox"/>	 Edit	 Copy	 Delete	43	Angga Maulana Athaariq	174172013	am.athaariq@gmail.com	Informatika	dika.jpg

9. penambahan code pada edit.php

```
18 <h1> Update Data Mahasiswa </h1>
19 <form action="" method="post" enctype="multipart/form-data">
20 <ul>
21 <li>
22 <input type="hidden" name="id" value="<?= $mhs[id] ?>">
23 <input type="hidden" name="GambarLama" value="<?= $mhs[Gambar]; ?>">
24 </li>
25 <li>
26 <!-- for pada label terhubung dengan id jadi jika label nama diklik maka textfield nama akan aktif juga-->
27 <label for="Nama">Nama</label>
28 <!-- untuk pengisian name besar kecilnya harus sesuai dengan fieldnya-->
29 <input type="text" name="Nama" id="Name" value="<?= $mhs[Nama]; ?>">
30 </li>
31 <li>
32 <label for="Nim">Nim</label>
33 <input type="text" name="Nim" id="Nim" required value="<?= $mhs[Nim]; ?>">
34 </li>
35 <li>
36 <label for="Email">Email</label>
37 <input type="text" name="Email" id="Email" required value="<?= $mhs[Email]; ?>">
38 </li>
39 <li>
40 <label for="Jurusan">Jurusan</label>
41 <input type="text" name="Jurusan" id="Jurusan" required value="<?= $mhs[Jurusan]; ?>">
42 </li>
43 <li>
44 <label for="Gambar">Gambar :</label>
45 <br>
46 <input type="file" name="Gambar" id="Gambar" >
47 </li>
48 <li>
49 <td><button type="submit" name="submit"> Update </button></td>
50 </li>
51 </ul>
```

10. Memodifikasi functions.php

```
103     function edit ($data) {
104         global $conn;
105
106
107         $id = $data["id"];
108         $nama = htmlspecialchars($data["Nama"]);
109         $nim = htmlspecialchars($data["Nim"]);
110         $email = htmlspecialchars($data["Email"]);
111         $jurusan = htmlspecialchars($data["Jurusan"]);
112         $GambarLama= htmlspecialchars($data["GambarLama"]);
113         //$gambar = htmlspecialchars($data["Gambar"]);
114
115         if($_FILES['Gambar'][error]===4)
116         {
117             $gambar=$GambarLama;
118         }else
119         {
120             $gambar=upload();
121         }
122
123         $query= "UPDATE mahasiswa SET
124                 Nama = '$nama',
125                 Nim = '$nim',
126                 Email = '$email',
127                 Jurusan = '$jurusan',
128                 Gambar = '$gambar',
129                 Where id = '$id';
130         mysqli_query($conn,$query);
131
132         return mysqli_affected_rows($conn);
133     }
134
135
```

11. Update

← → ↻ ⓘ localhost:8080/Week14/edit.php?id=9

Update Data Mahasiswa

- Nama Angga Maulana
- Nim 1741720138
- Email am.athaariq@gmail.com
- Jurusan Informatika
- Gambar :
 dito.jpg
-

Daftar Mahasiswa




Tambah Data Mahasiswa

Registrasi Mahasiswa

Daftar Mahasiswa

cari

Tambah Data Mahasiswa

No.	Nama	Nim	Email	Jurusan	Gambar	Aksi
1	Angga Maulana	174172013	am.athariq@gmail.com	Informatika		Edit Hapus
2	Angga Maulana	174172013	am.athariq@gmail.com	Informatika		Edit Hapus
3	pace	174172013	pace@gmail.com	Informatika		Edit Hapus

B.) REGISTRASI

12. registrasi.php

```
64 <h1 align=center>Halaman Registrasi</h1>
65 <center><h5> SELAMAT DATANG DI WEB POLITEKNIK NEGERI MALANG </h5></center>
66 <table align=center>
67 <form action="" method="post">
68 <ul>
69 <tr>
70 <td><label for="username">Username :</label></td>
71 <td><input type="text" name="username" id="username" ></td>
72 </tr>
73 <tr>
74 <td><label for="password">Password :</label></td>
75 <td><input type="password" name="password" id="password" required></td>
76 </tr>
77 <tr>
78 <td><label for="password2">Konfirmasi Password :</label></td>
79 <td><input type="password" name="password2" id="password2" required2 ></td>
80 </tr>
81 <tr>
82 <td><button type="submit" name="register">Registrasi</button></td>
83 </tr>
84 </ul>
85 </form>
86 </body>
87 </html>
```

13. Hasil registrasi.php

Daftar Mahasiswa Tambah Data Mahasiswa Registrasi Mahasiswa

Halaman Registrasi
SELAMAT DATANG DI WEB POLITEKNIK NEGERI MALANG

Username :

Password :

Konfirmasi Password :

14. Pembuatan table users di database phpdatabase

Server: 127.0.0.1 » Database: phpdatabase » Table: user

Browse Structure SQL Search Insert Export Import Privileges Operations Tracking Triggers

Table structure Relation view

#	Name	Type	Collation	Attributes	Null	Default	Comments	Extra	Action
1	id	int(11)			No	None	AUTO_INCREMENT		Change Drop Primary Unique Index Spatial Fulltext More
2	username	varchar(50)	latin1_swedish_ci		No	None			Change Drop Primary Unique Index Spatial Fulltext More
3	password	varchar(255)	latin1_swedish_ci		No	None			Change Drop Primary Unique Index Spatial Fulltext More

Check all With selected: Browse Change Drop Primary Unique Index Add to central columns Remove from central columns

Print Propose table structure Track table Move columns Improve table structure

Add 1 column(s) after password Go

15. Penambahan code php pada registrasi.php

```
1  <?php
2      require 'functions.php';
3
4      if (isset($_POST['register'])) {
5          if (registrasi($_POST) > 0) {
6              echo "
7                  <style>
8                      alert('user berhasil ditambahkan');
9                  </style>
10                 ";
11          }
12          else {
13              echo mysqli_error($conn);
14          }
15      }
16  ?>
```

16. Penambahan function registrasi pada functions.php

```
152     function registrasi($data) {
153         global $conn;
154
155         //stripslashes digunakan untuk menghilangkan backslashes
156         $username = strtolower(stripslashes($data['username']));
157
158         //mysqli_real_escape_string untuk memberikan perlindungan terhadap karakter-karakter unik (sql_injection)
159         //pada mysqli_real_escape_string terdapat 2 parameter
160         $password = mysqli_real_escape_string($conn, $data['password']);
161         $password2 = mysqli_real_escape_string($conn, $data['password2']);
162
163         // cek username sudah ada apa belum
164         $result = mysqli_query ($conn, "SELECT username FROM users WHERE username = '$username'");
165
166         // cek kondisi jika line 175 bernilai true maka cetak echo
167         if (mysqli_fetch_assoc($result)) {
168             echo "
169                 <script>
170                 | alert('username sudah ada');
171                 </script>
172             ";
173             // agar proses insertnya gagal
174             return false;
175         }
176
177         //cek konfirmasi password
178         if ($password !== $password2) {
179             echo "
180                 <script>
181                 | alert('password anda tidak sama');
182                 </script>
183             ";
184             return false;
185         }
186
187         // enkripsi password
188         $password = md5($password);
189         // $password = password_hash($password, PASSWORD_DEFAULT);
190         var_dump($password);
191
192         // tambahkan user baru ke database
193         mysqli_query($conn, "INSERT INTO users VALUES ('', '$username', '$password')");
194
195         return mysqli_affected_rows($conn);
196     }
197     ?>
198
```

17. Menggunakan md5

```
186
187     // enkripsi password
188     $password = md5($password);
189     // $password = password_hash($password, PASSWORD_DEFAULT);
190     var_dump($password);
191
```

18. Memasukkan data

Registrasi Mahasiswa

Halaman Registrasi

SELAMAT DATANG DI WEB POLITEKNIK NEGERI MALANG

Username :

Password :



Konfirmasi Password :

19. password hashes

`string(32) "827ccb0eea8a706c4c34a16891f84e7b" Table 'phpdatabase.users' doesn't exist`

20. Pencarian hash to text di google

Online Reverse Hash Lookup



The simplest cloud platform
for developers and teams.

Get started with \$100 credit.

TRY FREE

Hash values:

Hash function:

Results

Hash #1: 12345