

# Car Sales Dashboard | Overview

Female

Male

Year

All

Company

All

YTD Total Sales

\$371M

Sales Diff

\$71M

YOY Growth

23.59%

MTD Sales

\$54M

YTD Avg Price

\$27.99K

AVG Price Diff

(\$223)

YOY AVG Price Growth

-0.79%

MTD AVG Price

\$28.26K

YTD Cars Sold

13K

Diff Car Sold

2616


YOY Cars Sales Growth

24.57%

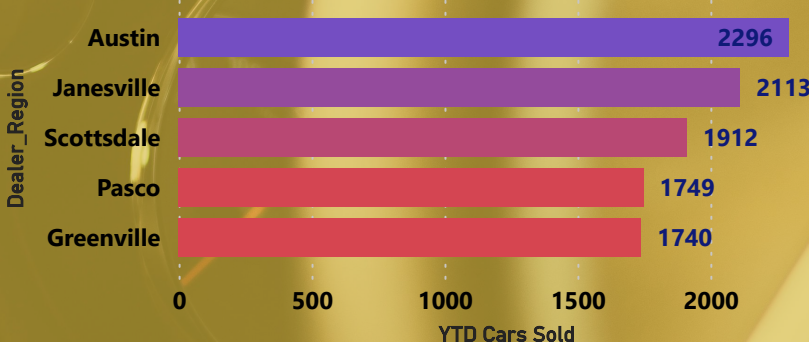
MTD Cars Sold

1921

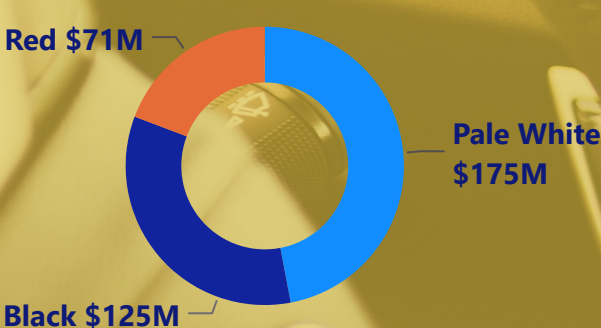
YTD Sales Weekly Trend



YTD Cars Sold by Dealer\_Region



YTD Sales by Body Colour



Company	YTD Total Sales	YTD Cars Sold	%GT YTD Total Sales
---------	-----------------	---------------	---------------------

Chevrolet	\$2,71,12,493	1043	7.30%
-----------	---------------	------	-------

Ford	\$2,54,29,240	886	6.85%
------	---------------	-----	-------

Dodge	\$2,50,17,441	949	6.74%
-------	---------------	-----	-------

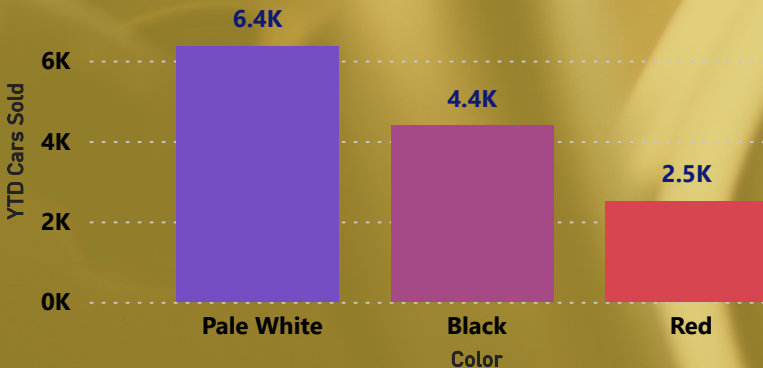
Oldsmobile	\$1,96,27,272	622	5.29%
------------	---------------	-----	-------

Mercedes-B	\$1,90,30,864	714	5.13%
------------	---------------	-----	-------

Mitsubishi	\$1,87,22,992	705	5.04%
------------	---------------	-----	-------

Total	\$37,11,85,120	13261	100.00%
-------	----------------	-------	---------

YTD Cars Sold by Color



YTD Sales by Body Style

