

CREDIT CARD CUSTOMER REPORT

Average of Revenue by Card_Category

Platinum

Gold

Silver

Blue

Week_Start_Date

15 January 2023

Revenue

1M

Transc. Amoun

923K

Income

12M

Avg. Age

46

Average of Revenue by Use Chip

Online

Chip

Swipe

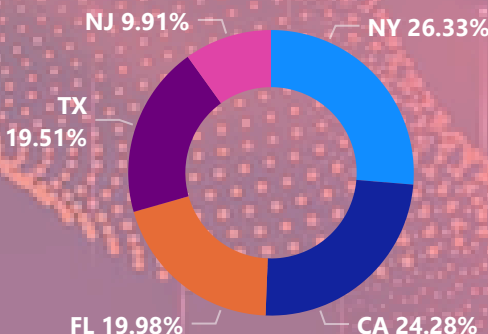
Sum of Revenue by Gender

M

F

| Card_Category | Client_Num | Age_Group | Customer_Job | Sum of Total_Trans_Amt |
|---------------|------------|-----------|--------------|------------------------|
| Platinum | 708942408 | 40-50 | Businessman | 16937 |
| Platinum | 709094358 | 40-50 | Businessman | 16737 |
| Silver | 709159308 | 50-60 | Businessman | 16622 |
| Gold | 709141908 | 50-60 | Businessman | 16359 |
| Gold | 709013208 | 40-50 | Businessman | 16101 |
| Blue | 708996708 | 40-50 | Businessman | 15584 |
| Silver | 708974283 | 50-60 | Businessman | 15427 |
| Total | | | | 923367 |

Revenue by Top 5 State



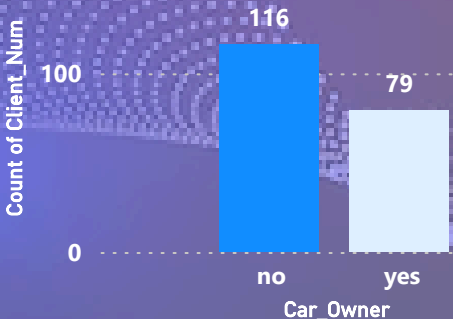
Revenue by Customer Job

Count of Exp Type 15 48



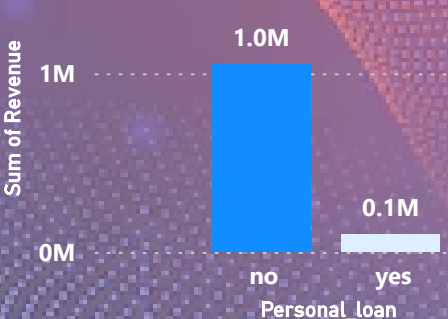
Client by Car Owner

Count of Exp Type 79 116



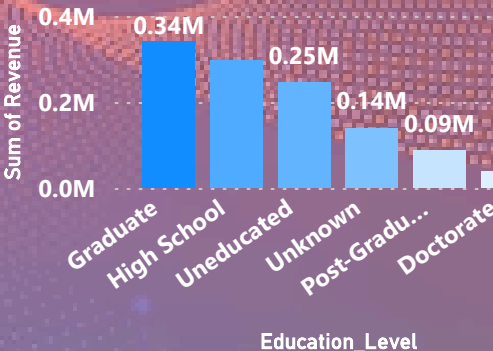
Revenue by Personal Loan

Count of Exp Type 22 173



Revenue by House Owner

Count of Exp Type 7 60



Age Group by Revenue

Count of Exp Type 4 108

