

Credit Card Transaction Report

Q4

Q3

Q2

Q1

Week Start date

All

Revenue

55M

Total Interest

8M

Transaction
Amount

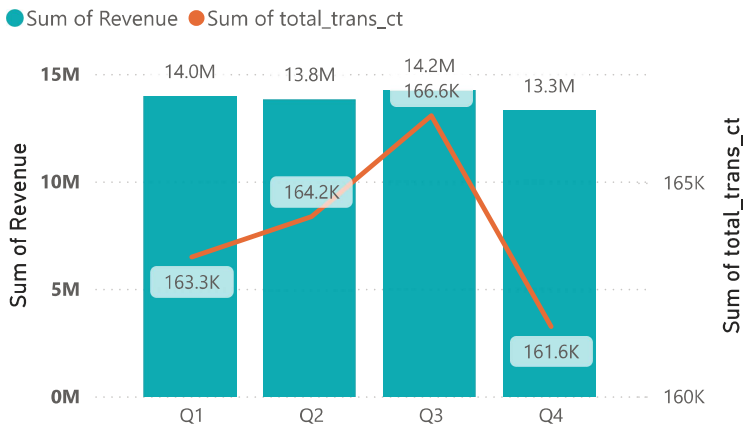
45M

Transaction Count

656K

card_category	Sum of Revenue	Sum of total_trans_amt	Sum of interest_earned
Blue	46139398	36957875	6495888
Silver	5586332	4586746	812081
Gold	2454072	2024078	373784
Platinum	1135608	953314	161629
Total	55315410	44522013	7843382

QTR Revenue and total trans count



F

M

Silver

Blue

Gold

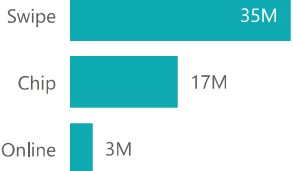
Platinum

Med

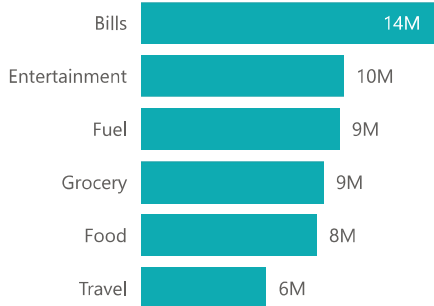
Low

High

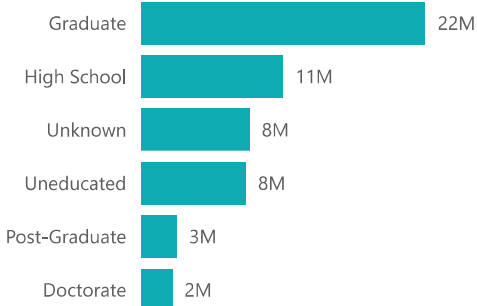
Revenue by Use Chip



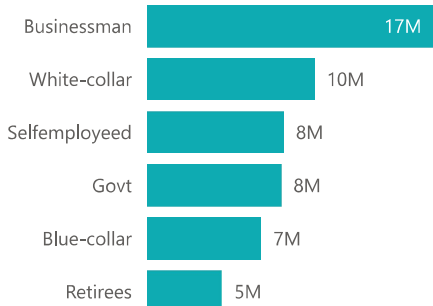
Revenue by Expenditure type



Revenue by Education level



Revenue by Customer Job



Revenue by Card Category

