

Month Year
May 2023

May 2023

Mon	Tue	Wed	Thu	Fri	Sat	Sun
1	2	3	4	5	6	7
8	9	10	11	12	13	14
15	16	17	18	19	20	21
22	23	24	25	26	27	28
29	30	31				

Hover on this visual to see details

Weekday/Weekend



Sales by store_location

Hell's Kitchen \$52.60K
▲ +30.5% +12.3K vs LM
Astoria \$52.43K
▲ +32.8% +12.1K vs LM

Total Sales

\$157K

▲ +31.8% | +37.8K vs LM



Total Orders

33527

▲ +32.3% | +8.2K vs LM



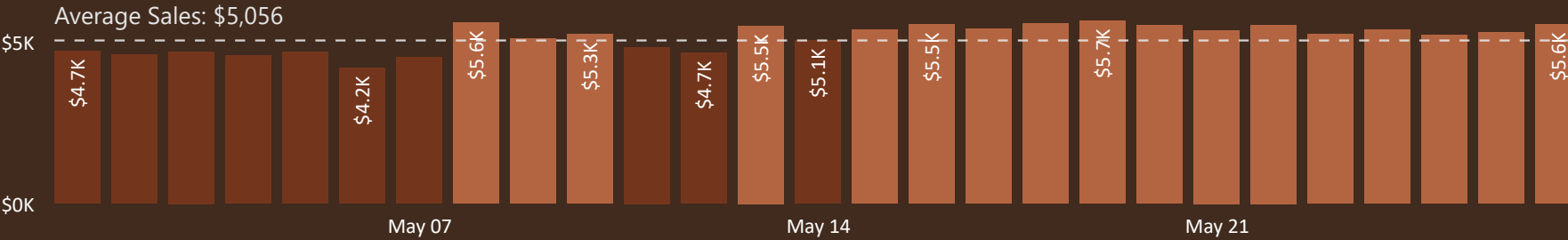
Total Quantity Sold

48233

▲ +32.3% | +11.8K vs LM



Sales Trend Over the period



Sales by product category

Coffee \$60.36K	▲ +31.3%
Tea \$44.54K	▲ +33.5%
Bakery \$18.57K	▲ +32.4%
Drinking Chocolate \$16.32K	▲ +33.0%
Coffee beans \$8.77K	▲ +28.5%
Branded \$2.89K	▲ +21.4%
Loose Tea \$2.40K	▲ +30.9%

Sales by product type

Barista Espresso \$20.42K	▲ +31.3%
Brewed Chai tea \$17.43K	▲ +31.1%
Hot chocolate \$16.32K	▲ +33.0%
Gourmet brewed coffee \$15.56K	▲ +31.6%
Brewed herbal tea \$10.93K	▲ +35.8%
Brewed Black tea \$10.78K	▲ +34.3%
Premium brewed coffee \$8.74K	▲ +33.1%
Organic brewed coffee \$8.35K	

Hour	Mon	Tue	Wed	Thu	Fri	Sat	Sun	Total
6								\$5K
7								\$14K
8								\$19K
9								\$19K
10								\$20K
11								\$10K
12								\$9K
13								\$9K
14								\$9K
15								\$10K
16								\$9K

Auto recovery contains some recovered fil...

View recovered files



Total Sales

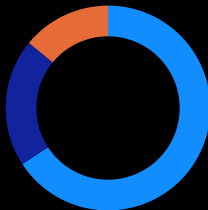
\$698,812

Total Orders

149116

Total Quantity Sold

214470



● Sales

● Qty

● Orders



Auto recovery contains some recovered fil...

View recovered files



Total Sales

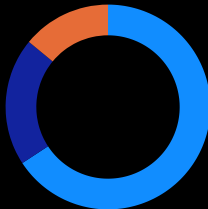
\$698,812

Total Orders

149116

Total Quantity Sold

214470



● Sales

● Qty

● Orders

