

Real Estate Data Management Dashboard

Property Analysis Report



22K

Total Properties

163

Waterfront Status Yes

0.75%

21K

Waterfront Status No

99.25%

10K

Renovated Status Yes

47.93%

11K

Renovated Status No

52.07%



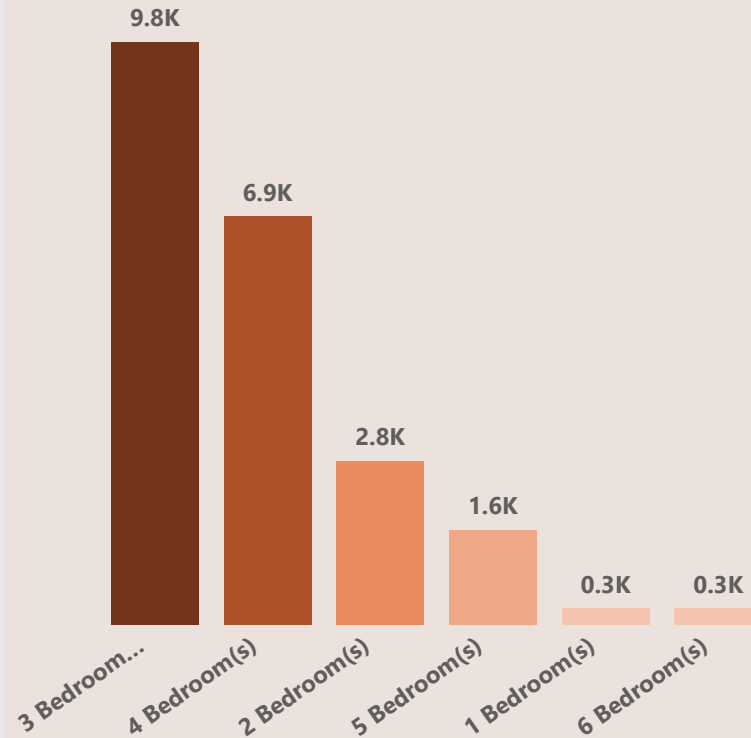
Over View

Property Conditions

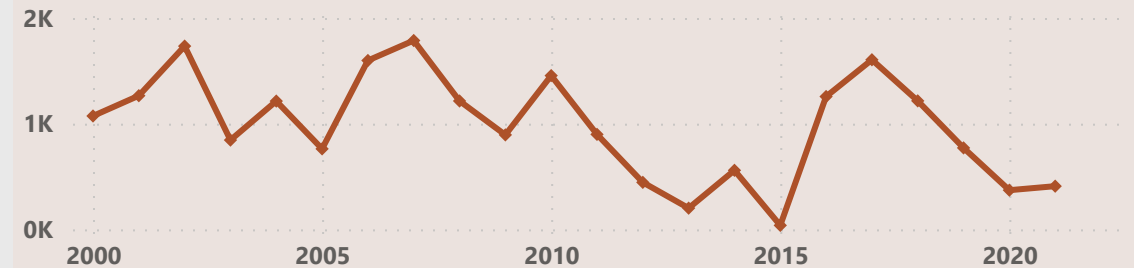
3057

Very Good


Bedrooms Contained in Properties



Total Properties by Year Built



Total Properties by Floors



Location

15K

Good



About

3485

Poor

Real Estate Data Management Dashboard

Property Analysis Report



Over View

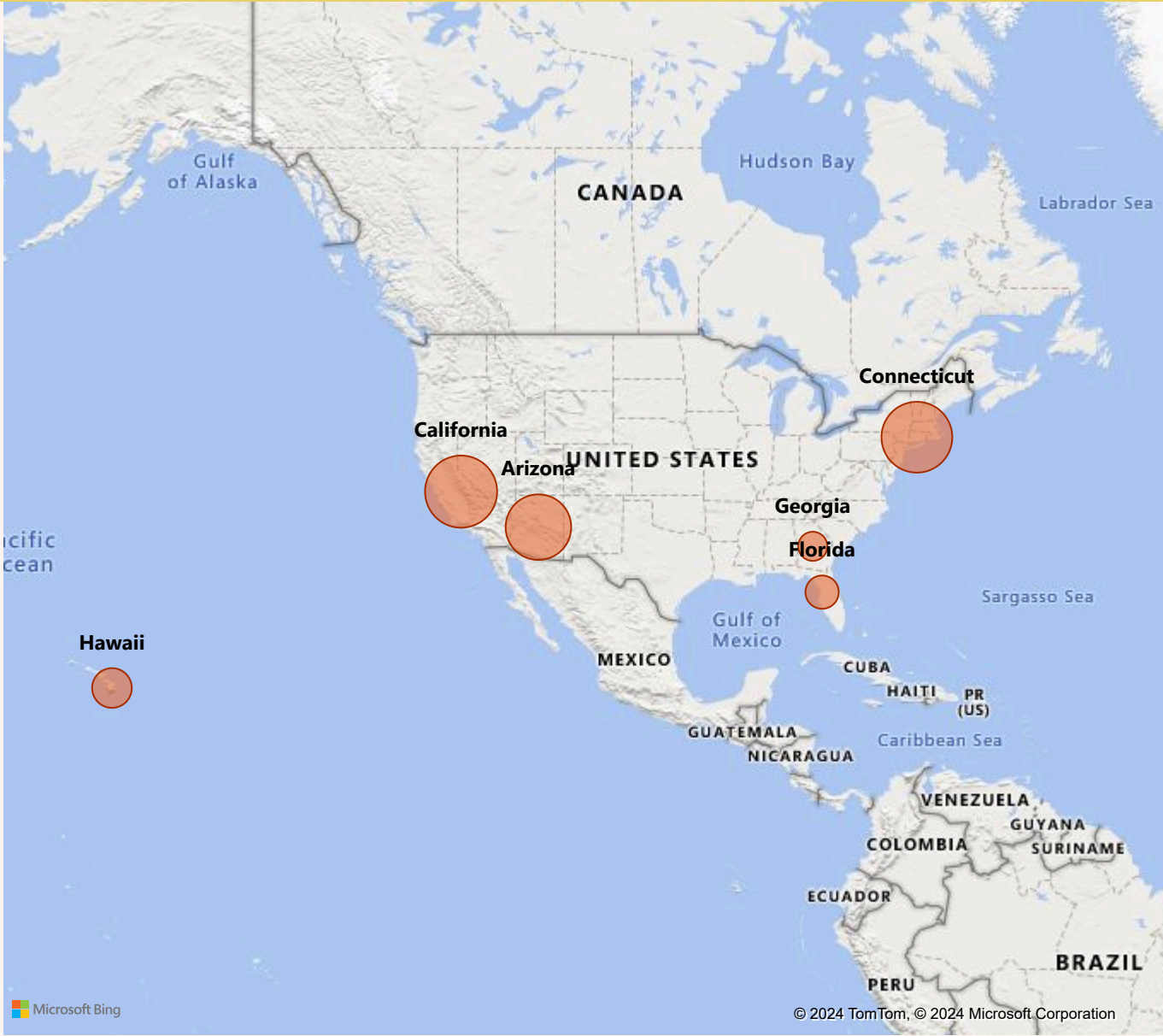


Location



About

Total Properties by Property Locations



Floors Status Sheet

Floors	Good	Poor	Very Good	Total
3.5 floor	4	2	2	8
3 floor	457	101	55	613
2.5 floor	110	28	23	161
2 floor	5657	1371	1213	8241
1.5 floor	1355	257	298	1910
1 floor	7488	1726	1466	10680
Total	15071	3485	3057	21613

Renovated Status Sheet

Year_Built	Not Renovated	Renovated	Total
2000	48	1025	1073
2001	32	1233	1265
2002	201	1533	1734
2003	10	835	845
2004	1072	142	1214
2005	587	175	762
Total	11253	10360	21613