

# Credit Card Transaction Report

Revenue

57M

Total interest

8.0M

Amount

46M

Count

667K

Card_Category	Sum of Revenue	Sum of Total_Trans_Amt	Sum of Interest_Earned
Blue	47188612	37840749	6614173
Gold	2533682	2091362	384755
Platinum	1135608	953314	161629
Silver	5659109	4647596	821923
Total	56517011	45533021	7982480

Q4

Q3

Q2

Q1

Week\_Start\_Date

All

F

M

Blue

Silver

Gold

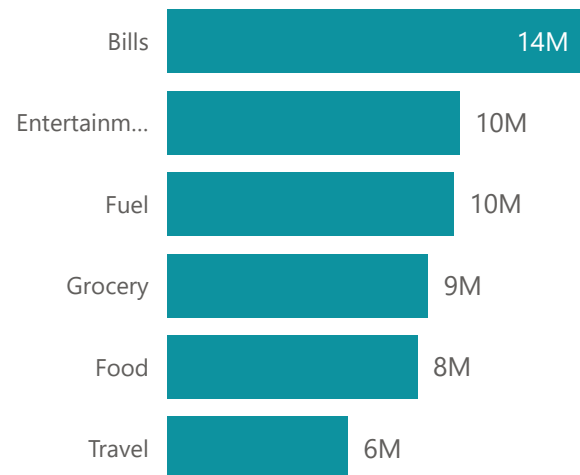
Plat...

Low

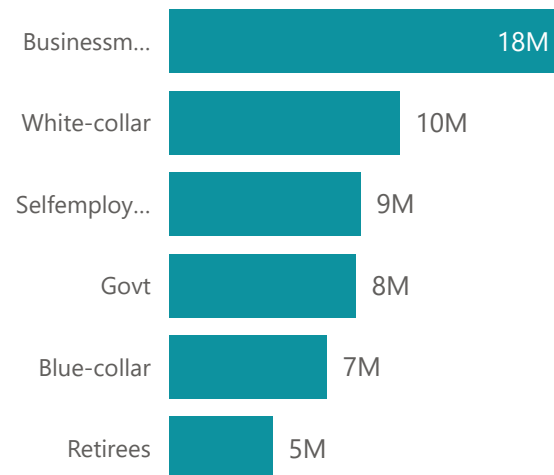
Med

High

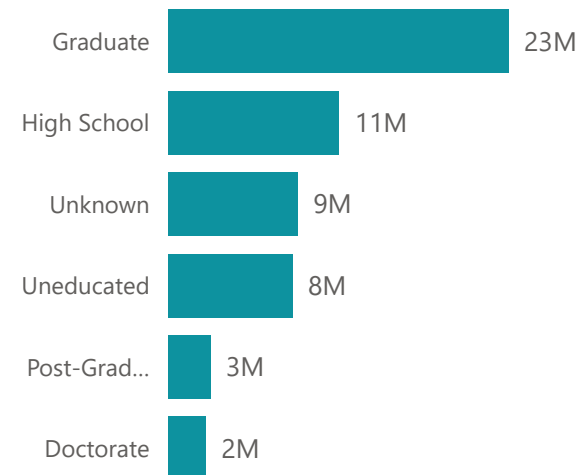
## Revenue by Expenditure type



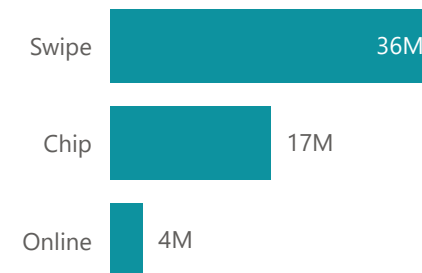
## Revenue by Customer job



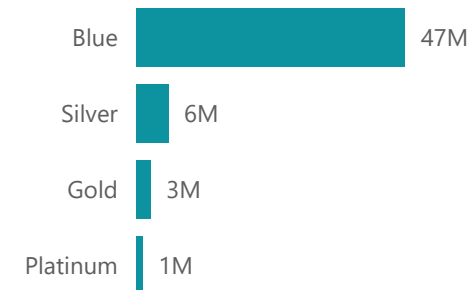
## Revenue by Education Level



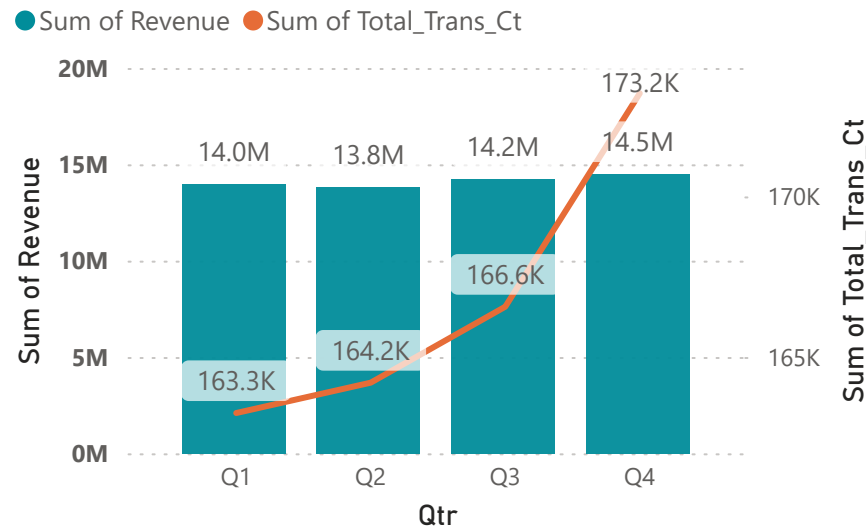
## Revenue by Use case



## Revenue by Card Category



## QTR Revenue and total trans count



# Credit Card Customer Report

Revenue

11M

Total interest

1.6M

Income

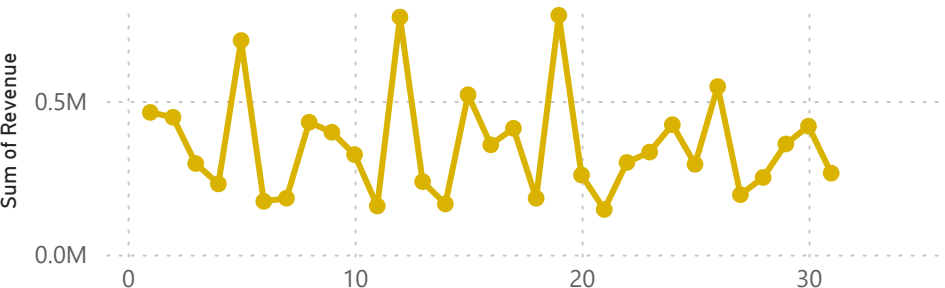
99M

CSS


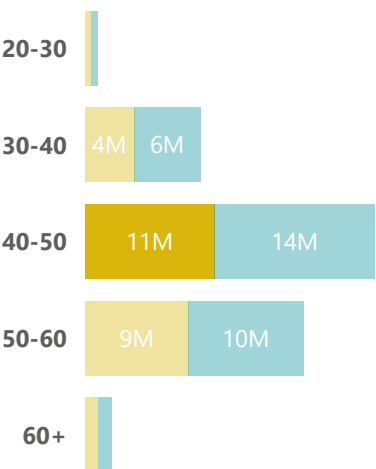
3.16

Revenue by Week

Gender ● F



Revenue by Age Group



Week\_Start\_Date

All

Online

Swipe

Chip

Blue

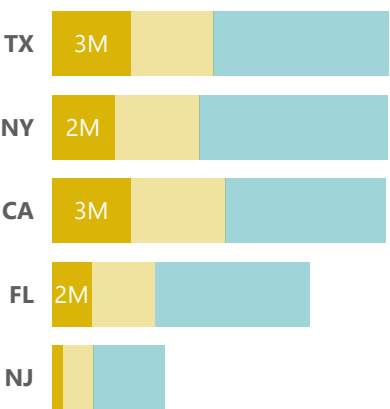
Silver

Gold

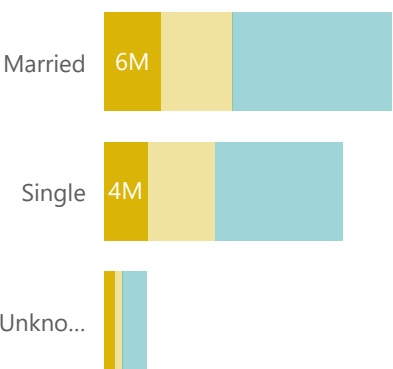
Plat...

Customer_Job	Sum of Revenue	Sum of Income	Sum of Interest_Earned
Blue-collar	1377350	11682380	183498
Businessman	3544630	36060707	551914
Govt	1345474	12523741	185172
Retirees	889115	7855032	126601
Selfemployed	2498077	18775433	325250
<b>Total</b>	<b>11026854</b>	<b>99270387</b>	<b>1570701</b>

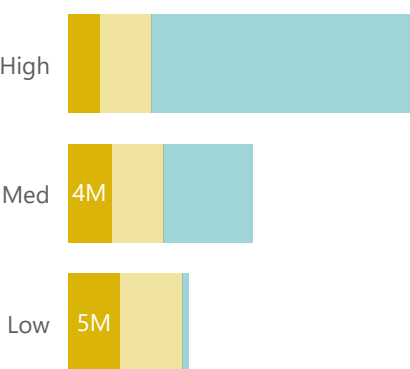
Top 5 States



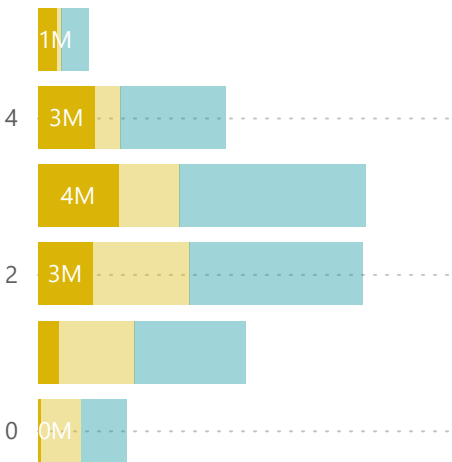
Revenue by Marital Status



Revenue by Income Group



Revenue by Dependent Count



Revenue by Education

