

\$3M

Sum of Sales

48K

Sum of Quantity

4

Average of Delivery Days

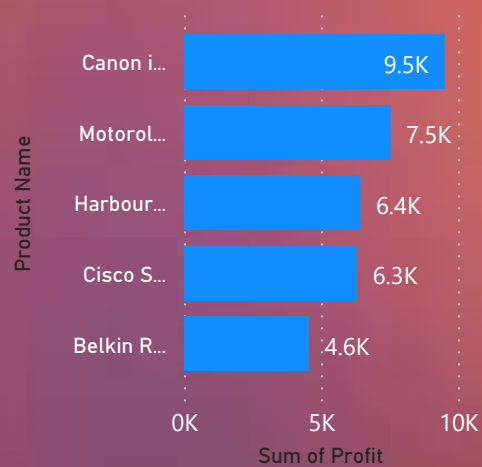
1079

Sum of Return Orders

Sum of Profit by Product Name



Sum of Profit by Product Name

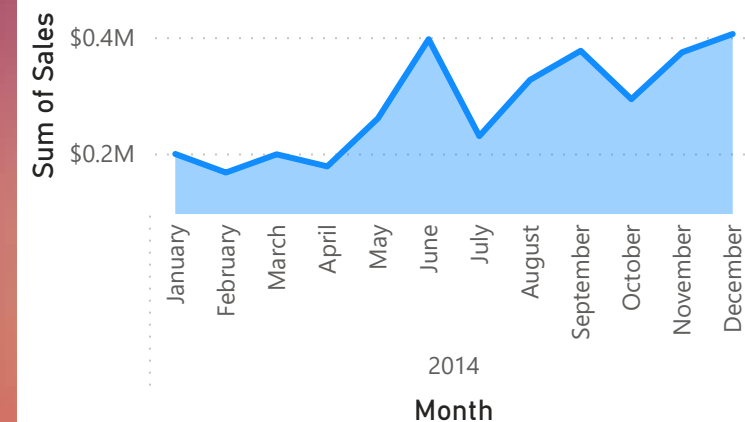


Sum of Profit by Customer Name

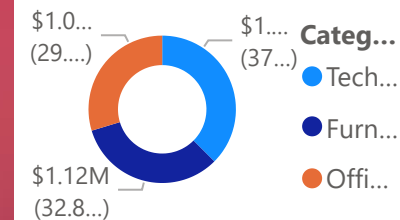


Sum of Sales by Year, Month and Year

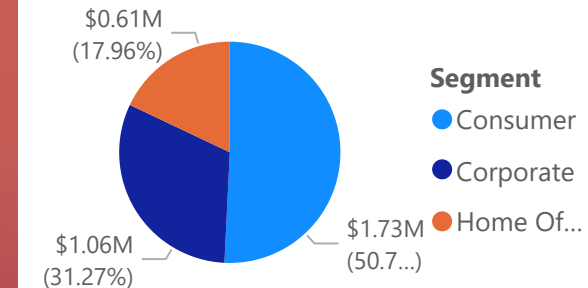
Year ● 2014



Sum of Sales by Category



Sum of Sales by Segment



Build visuals with your data

Select or drag fields from the **Data** pane onto the report canvas.

