

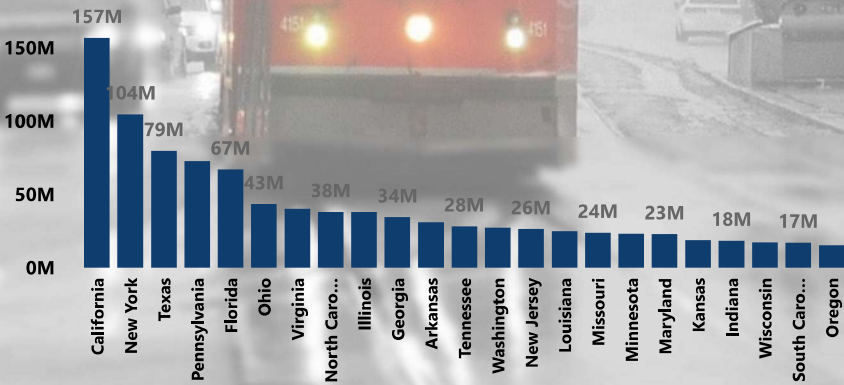
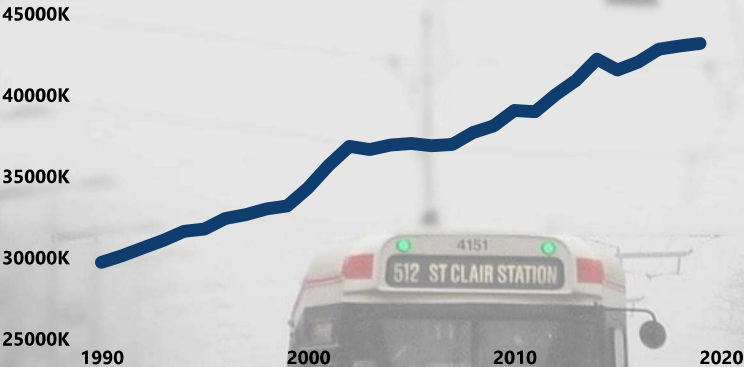
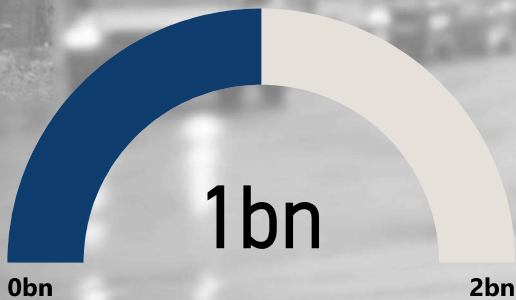
ELECTRIC BUSES

State Code

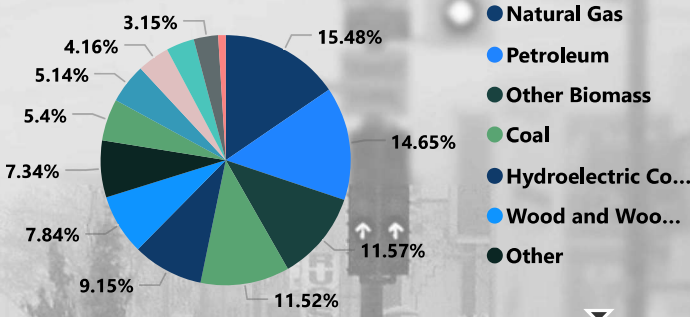
AK

State Name

Alabama



ENERGY SOURCES



State_name	Average	Count
Arkansas	9299.00	3312
Kansas	9299.00	2004
California	99692.00	1570
Michigan	8882.00	1354
Pennsylvania	56086.00	1292
New York	82848.00	1260
North Carolina	32296.00	1169
Wisconsin	14892.00	1158
Virginia	34801.00	1144
Texas	69966.00	1135
Washington	23846.00	1133
Total	23120.14	47429

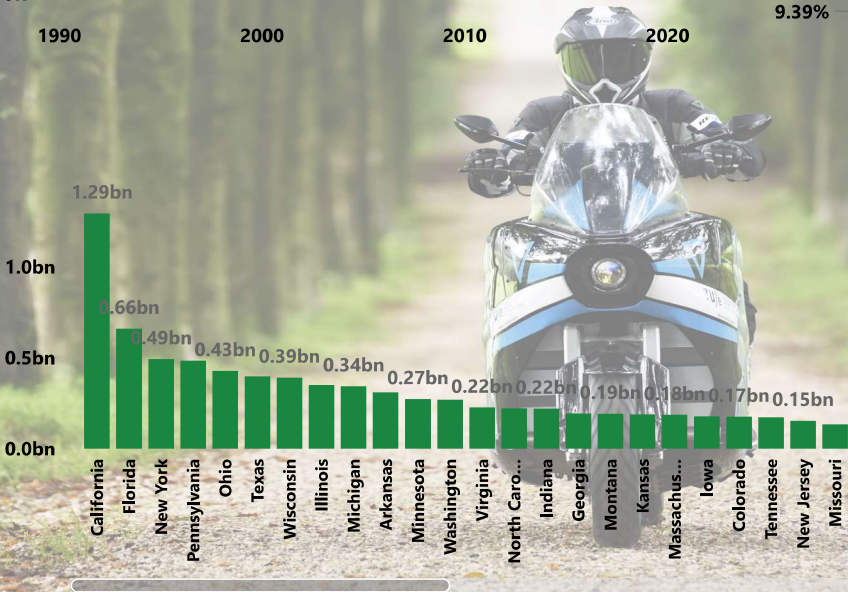
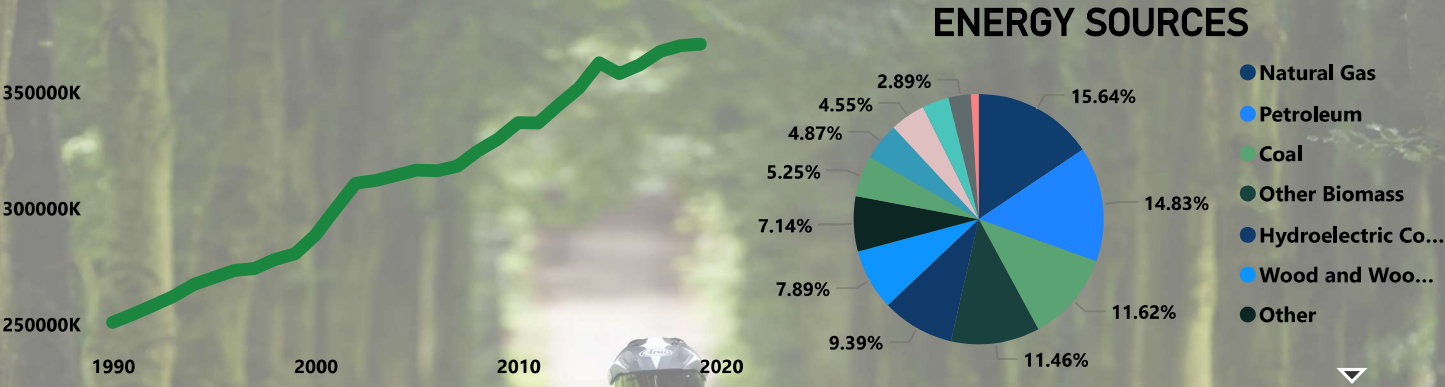
ELECTRIC MOTORCYCLES

State Code

AK

State Name

Alabama



State_name	Average	Count
Alabama	110012.00	811
Alaska	31550.00	628
Arizona	170274.00	767
Arkansas	92988.50	3312
California	822844.00	1570
Colorado	190869.00	911
Connecticut	87660.00	931
Delaware	28071.00	528
Florida	587499.00	1120
Georgia	203968.00	941
Hawaii	30998.00	811
Total	197358.78	47429

ELECTRIC TRUCKS

State Code

AK

State Name

Alabama



7000000K

6000000K

5000000K

4000000K

1990

2000

2010

2020

24bn

20bn

10bn

0bn

California

Texas

Florida

New York

Pennsylvania

Michigan

Illinois

Ohio

Arkansas

North Caro...

Virginia

Washington

Georgia

Wisconsin

Minnesota

Kansas

Indiana

New Jersey

Tennessee

Colorado

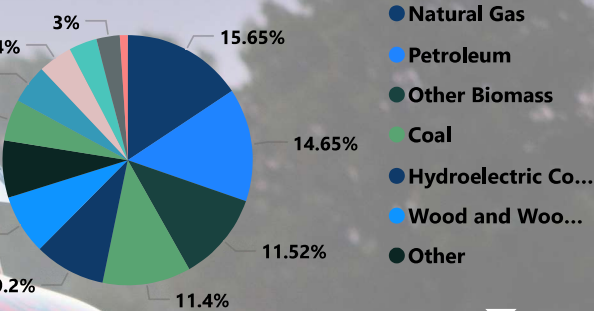
Massachus...

Missouri

Arizona

Alabama

ENERGY SOURCES



State_name	Average	Count
California	15033965.00	1570
Texas	13518871.00	1135
Florida	8882855.00	1120
New York	6297198.00	1260
Pennsylvania	5874767.00	1292
Ohio	5858774.00	1038
Illinois	5756734.00	1089
Michigan	5095522.00	1354
Georgia	4714799.00	941
North Carolina	4595651.00	1169
Virginia	4106265.00	1144
Total	3527646.04	47429

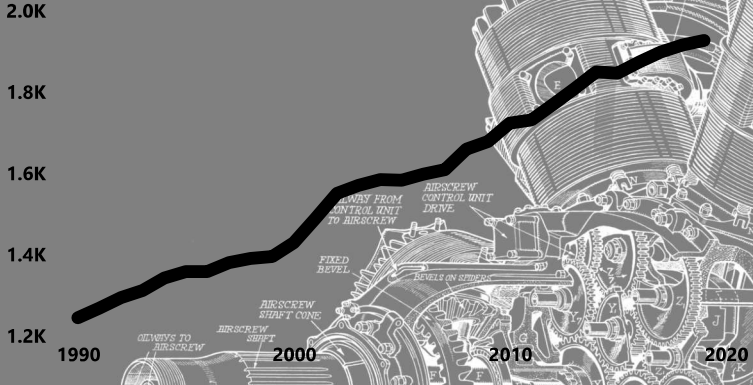
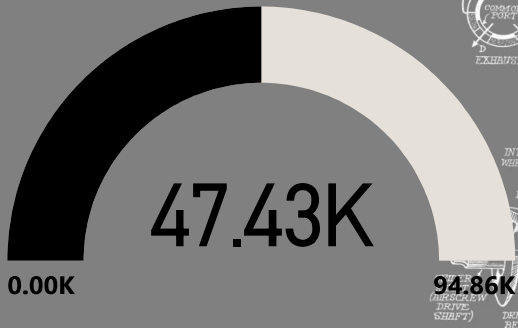
AUTOMOBILES

State Code

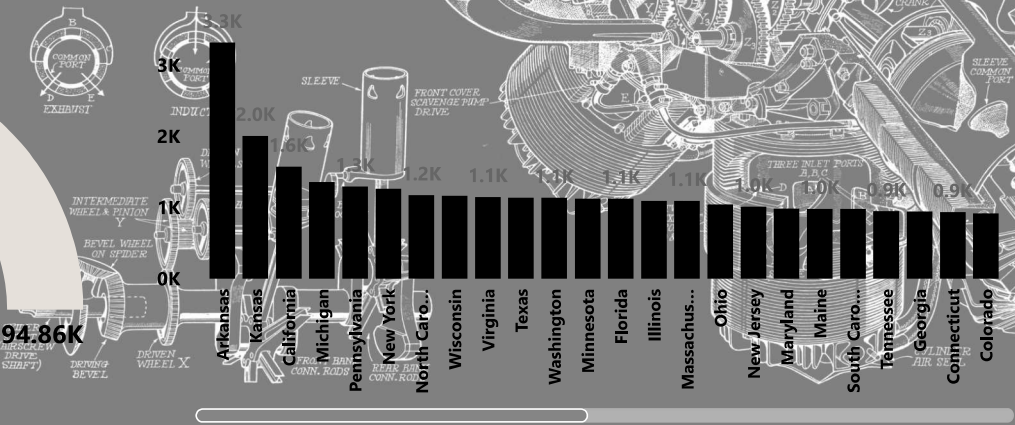
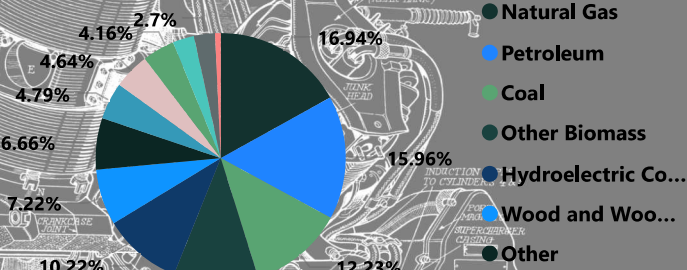
AK

State Name

Alabama



ENERGY SOURCES



State_name	Average	Count
Alabama	2161212.00	811
Alaska	183270.00	628
Arizona	2391772.00	767
Arkansas	948166.00	3312
California	15065827.00	1570
Colorado	1798177.00	911
Connecticut	1306709.00	931
Delaware	433363.00	528
Florida	7966091.00	1120
Georgia	3557469.00	941
Hawaii	509492.00	811
Total	2617887.23	47429

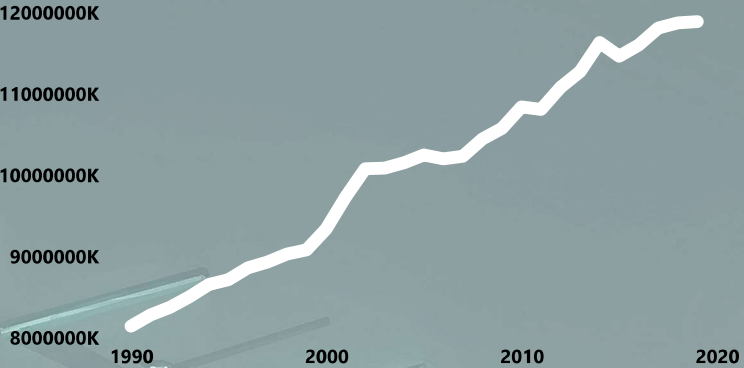
ELECTRIC ALL MOTOR VEHICLE

State Code


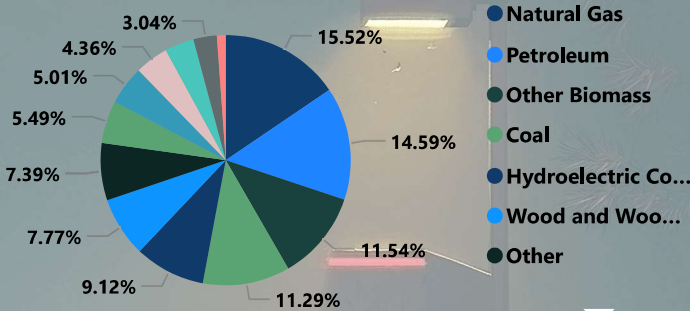
AK

State Name

Alabama



ENERGY SOURCES



State_name	Average	Count
Alabama	5300199.00	811
Alaska	803684.00	628
Arizona	5806313.00	767
Arkansas	2750577.50	3312
California	31022328.00	1570
Colorado	5356018.00	911
Connecticut	2879802.00	931
Delaware	1008468.00	528
Florida	17496002.00	1120
Georgia	8512550.00	941
Hawaii	1267385.00	811
Total	6366012.27	47429

ELECTRIC VEHICLES COMPARISION[BUS, MOTORCYCLE, TRUCK]

TOTAL BUSES

1bn

TOTAL MOTORCYCLES

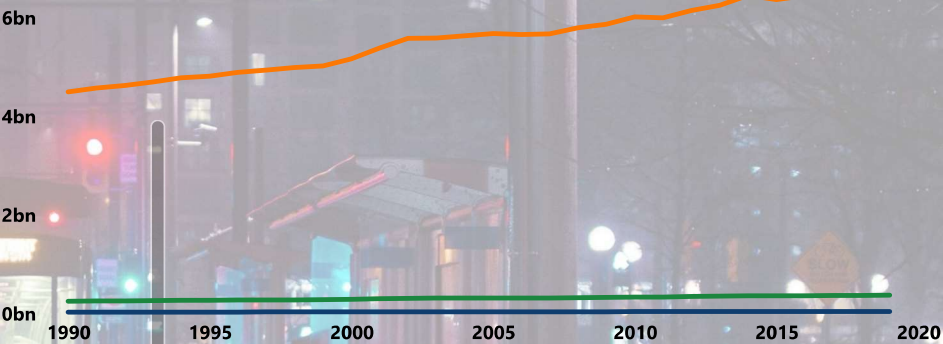
9bn

TOTAL TRUCKS

167bn

State_name	Registration Count	GENERATION (Megawatt)
Texas	25651000	23075167735
Arkansas	3527280	12431776880
Pennsylvania	10323080	12388029569
Florida	28224000	12113432942
California	403176000	11604137711
Kansas	2134260	10565436272
Illinois	13503600	10507408649
Ohio	6757380	8322463896
New York	20916000	8203295200
Alabama	1175950	7807307008
Georgia	14397300	7275635582
North Carolina	8557080	7100935273
Indiana	2636100	6926147858
Michigan	5700340	6562479305
Washington	32177200	6375167750
Arizona	11505000	5718747173
Louisiana	925740	5538728650
South Carolina	1001250	5500501730
Total	698382020	244779532734

● TRUCKS ● MOTORCYCLES ● BUSES



● TOTAL BUSES ● TOTAL MOTORCYCLES ● TOTAL TRUCKS

