

HR ANALYTICS DASHBOARD

1470

Count of EmpID

237

Sum of AttritionCount

16.1%

AttritionRate

37

Average of Age

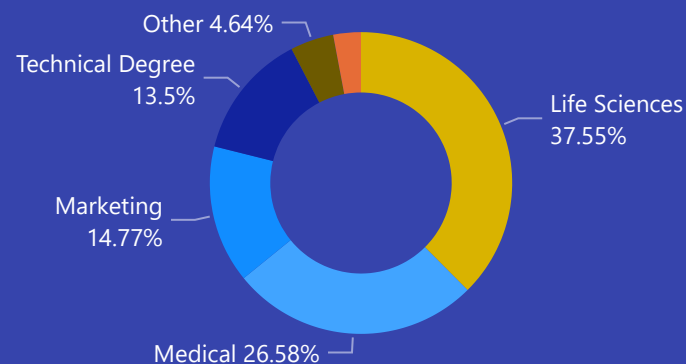
6.5K

Average of MonthlyIncome

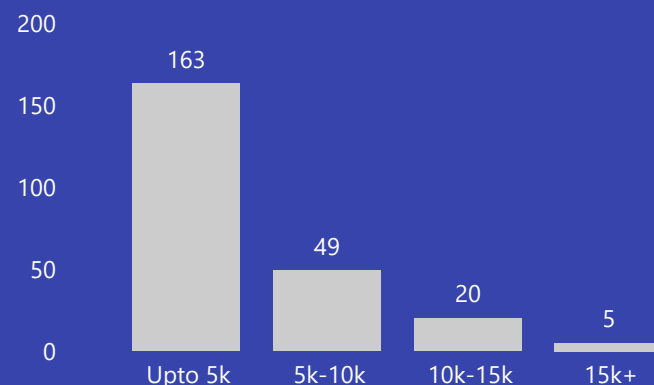
7.0

Average of YearsAtCompany

ATTRITION BY EDUCATION FIELD



ATTRITION BY SALARY SLAB



Human Resources

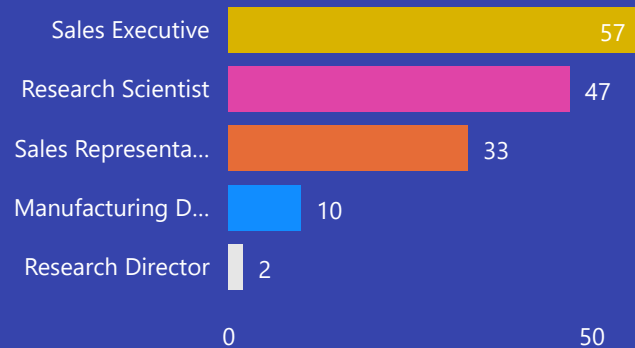
Research & Dev...

Sales

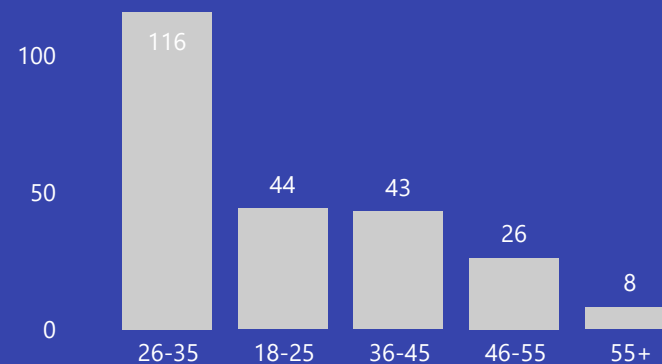
ATTRITION BY GENDRE



ATTRITION BY JOB ROLE



ATTRITION BY AGE GROUP



JobRole	1	2	3	4	Total
Healthcare Representative	2	2	1	4	9
Human Resources	5	2	3	2	12
Laboratory Technician	20	8	21	13	62
Manager	1	2	1	1	5
Manufacturing Director	2	2	4	2	10
Research Director	0	1	1	0	2
Research Scientist	13	10	15	9	47
Sales Executive	16	9	18	14	57
Total	66	46	73	52	237