

PROJECT REPORT

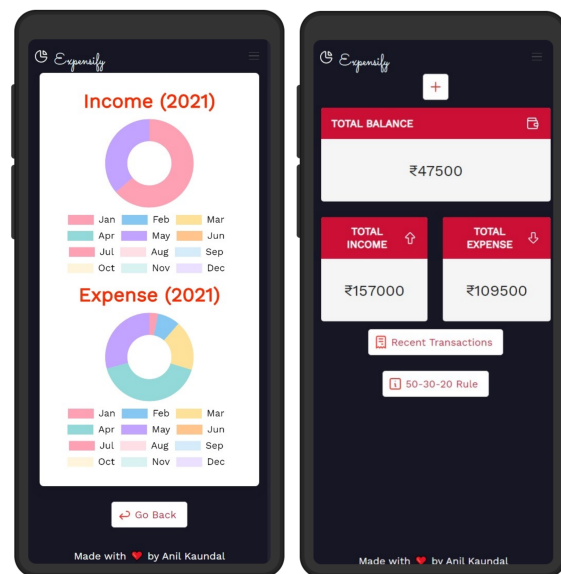
#VMWARETANZUBUILDATHON



EXPENSIFY

A minimalistic expense tracker app to track all your income & expenses without any hassle.

Made with love ❤️ by @anilkaundal



Website Link: [Expensify](#)

DEVELOPER: ANIL KAUNDAL

BUSINESS SECTOR: FINANCE

INTRODUCTION

IN SIMPLE WORDS, EXPENSIFY ENTAILS ALL THE FINANCIAL DECISIONS AND ACTIVITIES THAT MAKES YOUR LIFE EASIER BY HELPING YOU TO MANAGE YOUR FINANCES EFFICIENTLY. THIS APP WILL NOT ONLY HELP YOU WITH BUDGETING AND ACCOUNTING BUT ALSO GIVE YOU HELPFUL INSIGHTS ABOUT MONEY MANAGEMENT.

EXPENSIFY ASK USERS TO ADD THEIR EXPENSES AND BASED ON THEIR EXPENSES WALLET BALANCE WILL BE UPDATED WHICH IS VISIBLE TO THE USER. ALSO, USERS CAN GET AN ANALYSIS OF THEIR EXPENDITURE IN GRAPHICAL FORMS.

PROJECT REQUIREMENTS

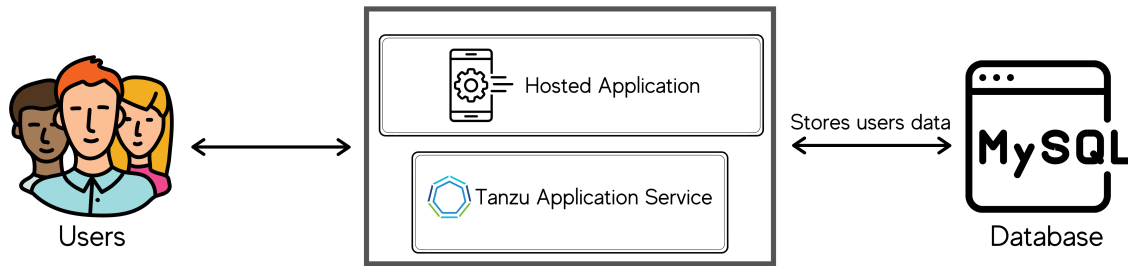
- ↪ HTML5
- ↪ BULMA
- ↪ MYSQL
- ↪ PYTHON-FLASK
- ↪ DOCKER
- ↪ CLOUD FOUNDRY
- ↪ TANZU APPLICATION SERVICE

PROJECT DURATION

- ↪ 3 WEEKS

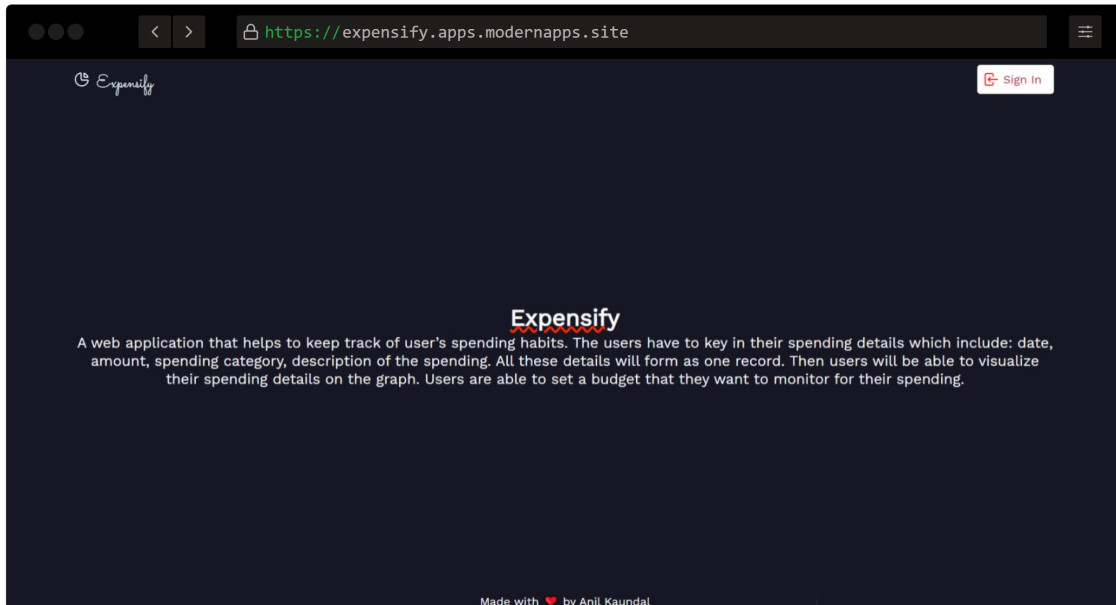
ARCHITECTURE

EXPENSIFY ARCHITECTURE

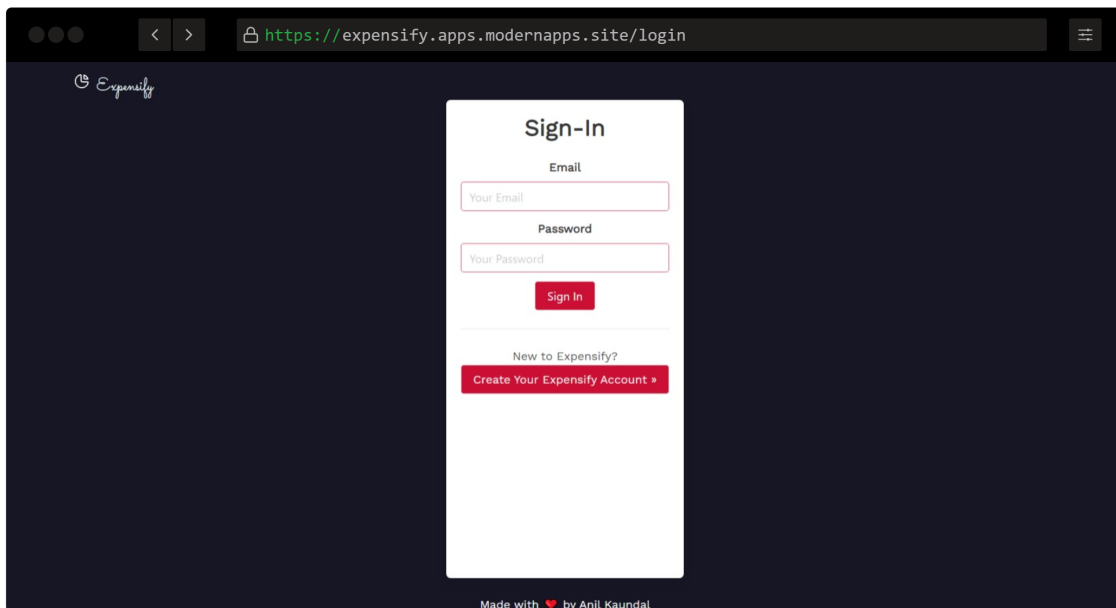


Made with love ❤️ by @anilkaundal

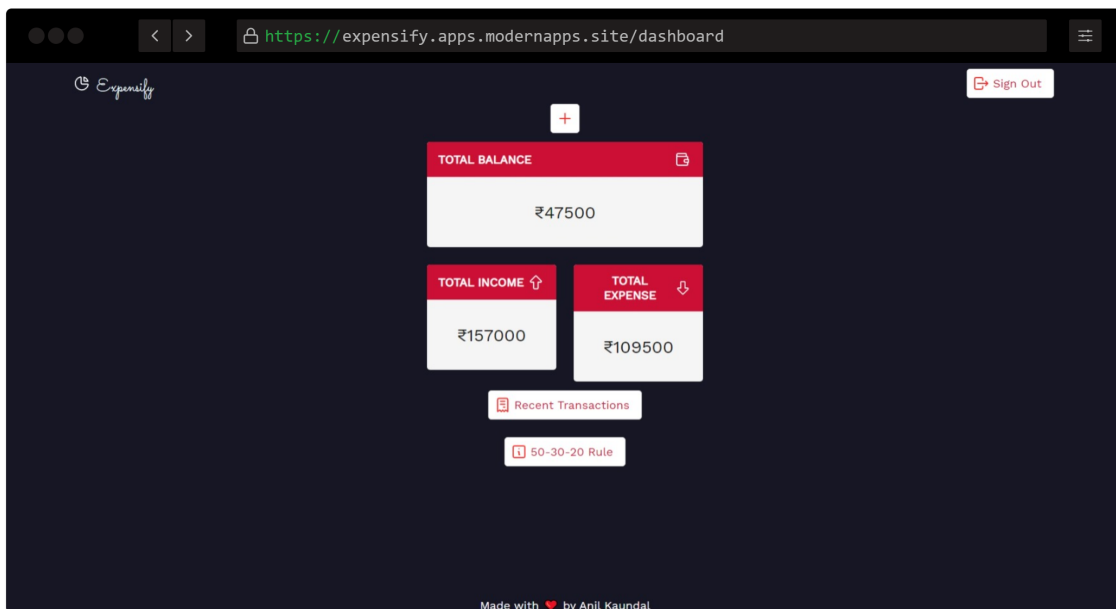
SCREENSHOTS



Home | Expensify



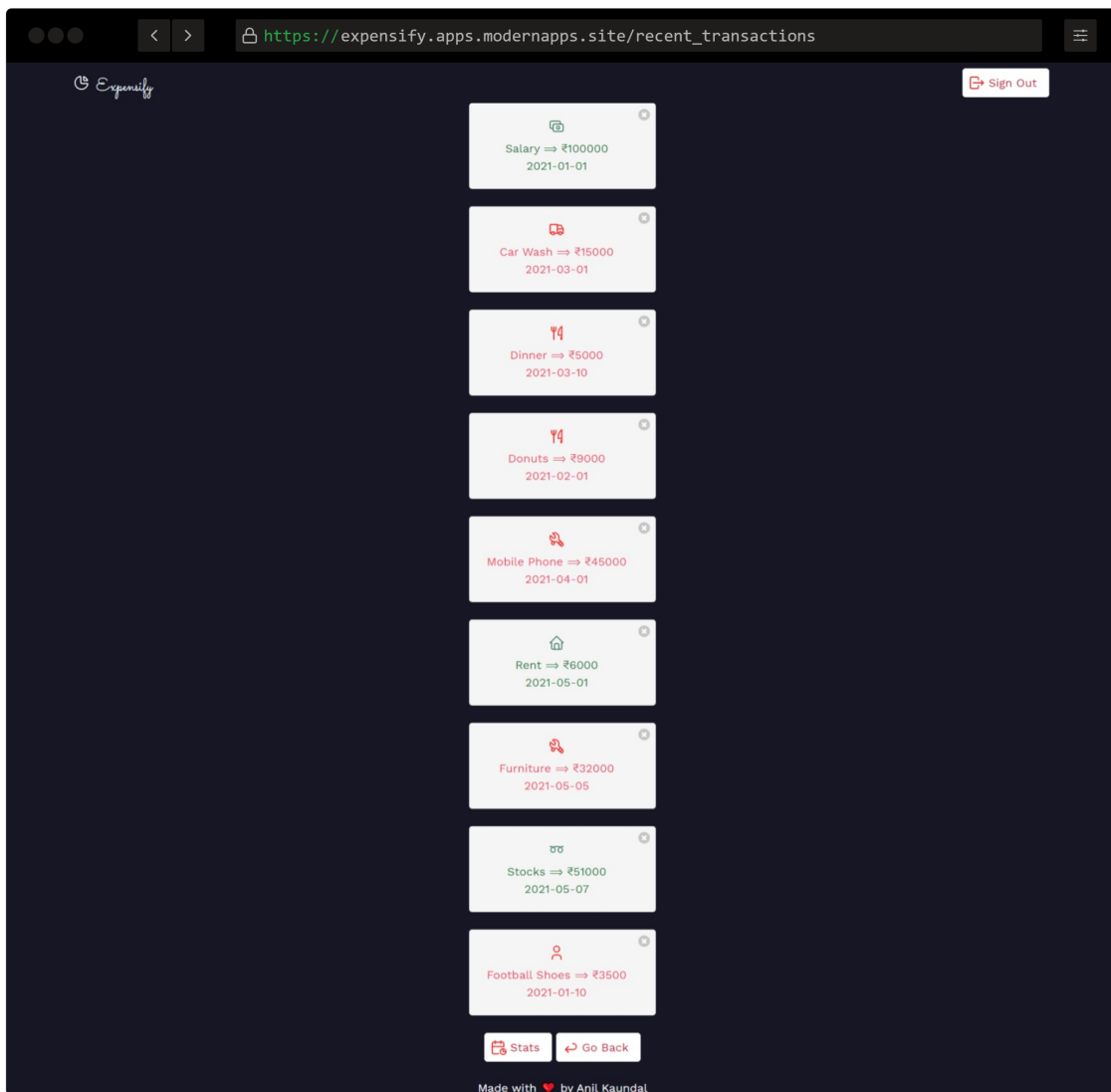
Sign-In | Expensify



Dashboard | Expensify



Stats | Expensify



Recent Transactions | Expensify

BIBLIOGRAPHY

- ↳ [DOWNLOAD PYTHON | PYTHON.ORG](#)
- ↳ [PYTHON AND FLASK DEV ENVIRONMENT SETUP GUIDE - TWILIO](#)
- ↳ [FREE REMOTE MYSQL](#)
- ↳ [INSTALLING THE CF CLI | CLOUD FOUNDRY DOCS](#)
- ↳ [CREATING A WEB APP FROM SCRATCH USING PYTHON FLASK AND MYSQL](#)
- ↳ [DESIGNING A RESTFUL API WITH PYTHON AND FLASK](#)
- ↳ [BUILDING MODERN USER INTERFACES WITH FLASK](#)
- ↳ [DOCKERIZE YOUR FLASK APP](#)
- ↳ [FLASK APP DEPLOYMENT ONTO THE TANZU APPLICATION SERVICE](#)