

Credit Card Transaction Report

Revenue

55M

Total Interest

8M

Amount

45M

Count

656K

F

739.07M

M

738.93M

Week_Start_Date

All

Q4

Q3

Q2

Q1

Med

Low

High

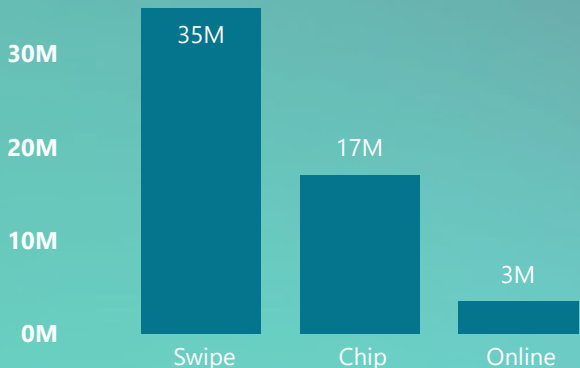
Silver

Gold

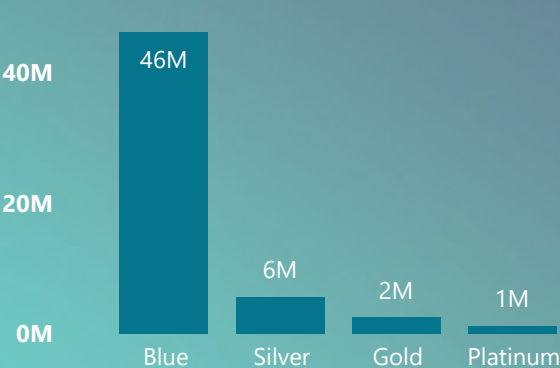
Blue

Platinum

Revenue by Transaction Type

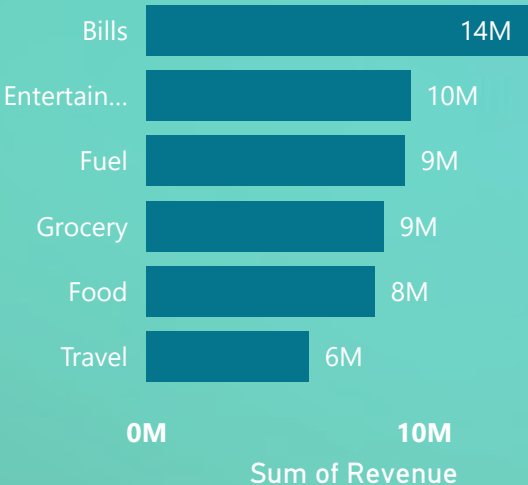


Revenue by Card Category

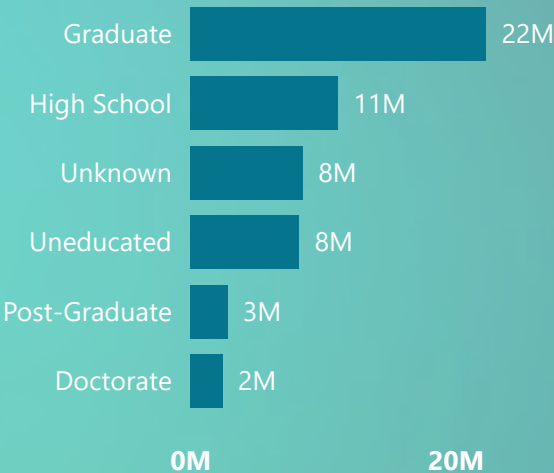


Customer_Job	Card_Category	Sum of Revenue	Sum of Total_Trans_Amt	Sum of Income
Businessman	Blue	11532852	9405137	122263419
White-collar	Blue	8612559	6984840	89814630
Selfemployeed	Blue	7801397	6038016	71304986
Govt	Blue	7448613	5975511	81720809
Blue-collar	Blue	6401617	5088612	67142033
Retirees	Blue	4242360	3465750	46571524
Total		55315410	44522013	575914439

Revenue by Expenditure Type



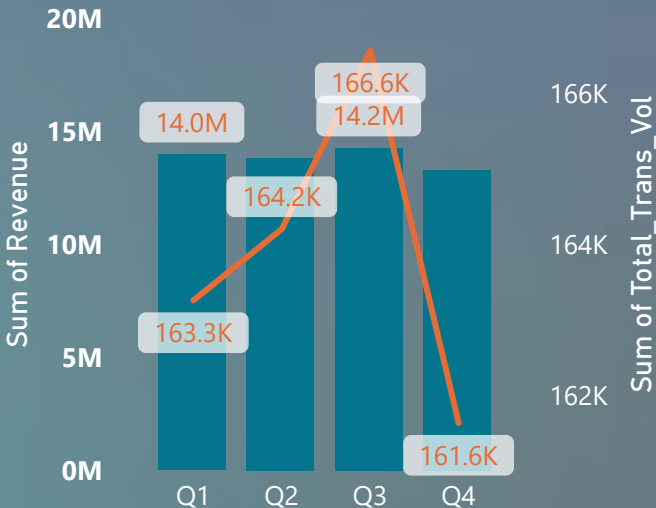
Revenue by Education Type



Revenue by Job Type



QTR Revenue and Total Trans Count



Credit Card Customer Report

Revenue

55M

Total Interest

8M

Income

576M

CSS

3.19

M

30M

F

25M

Week_Start_Date

All

Q4

Q3

Q2

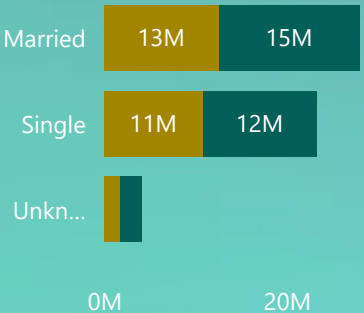
Q1

Swipe

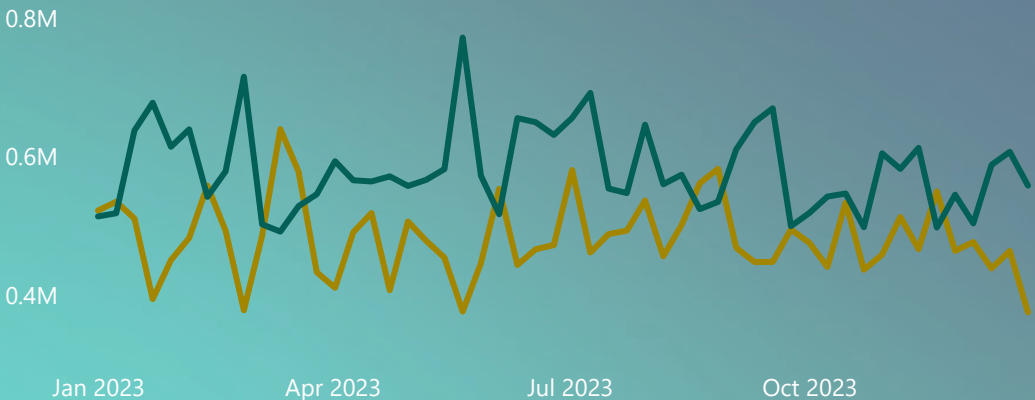
Online

Chip

Revenue by Marital Status

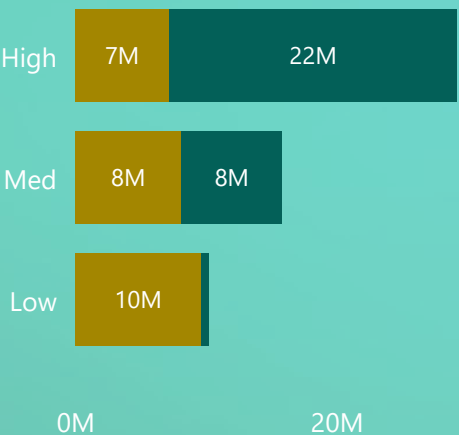


Total Revenue by Year




Customer_Job	Sum of Revenue	Sum of Interest_Earned	Sum of Income
Businessman	17387832	2539390	186959919
White-collar	10114656	1441074	103930055
Govt	8111701	1160016	88773989
Selfemployeed	8261758	1119742	75313288
Blue-collar	6904279	952801	72262158
Retirees	4535184	630359	48675030
Total	55315410	7843382	575914439

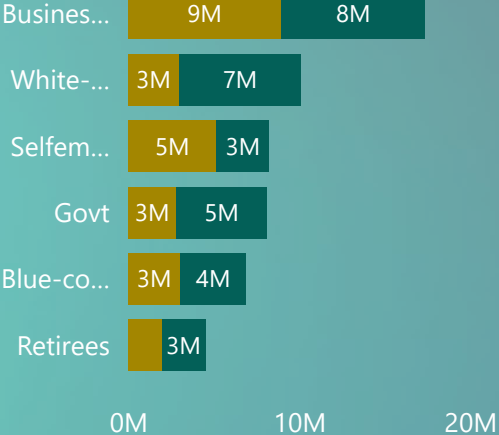
Revenue by Income Group



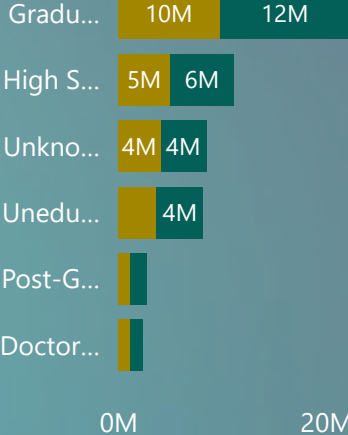
Revenue by Age Group



Revenue by Department



Revenue by Education



Top 5 States

