

# SALES ANALYST DASHBOARD

Year

2012

2013

2014

2015

Sales

\$2M

Quantity

31K

Avg Delivery Days

4

Returned Orders

1079

Sales by Segment

Home Office 17.44%



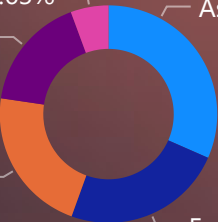
Corporate 30.61%

Consumer 51.94%

Sales by Market

Africa 5.63%

LATAM 17.04%



USCA 21.81%

Asia Pacific 31.59%

Europe 23.93%

Sales by Region

● Increase ● Decrease ● Total

\$2M

\$1M

\$0M

Western Europe

Central America

Eastern Asia

Oceania

Southeastern ...

Western US

Southern Asia

Eastern US

Northern Euro...

Southern US

Central US

South America

Southern Euro...

Caribbean

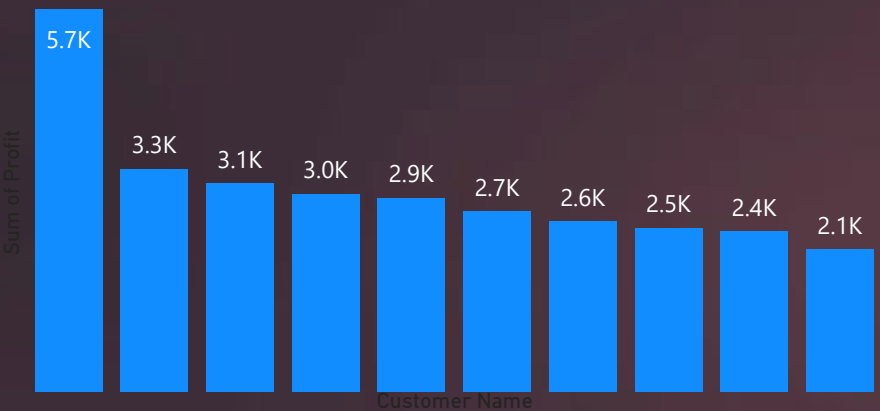
Western Asia

Eastern Europe

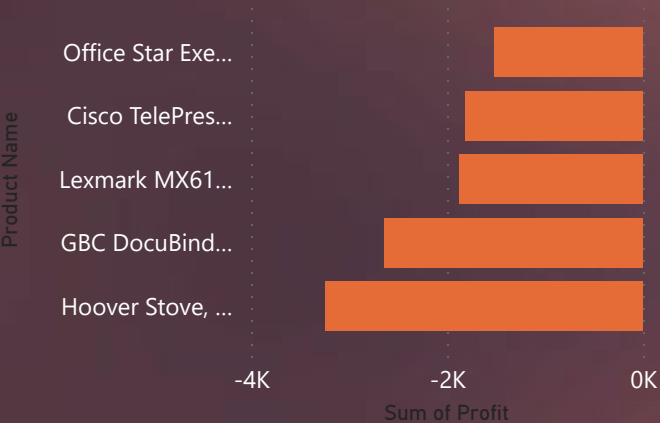
North Africa

Western Africa

Top 6 Profit Products



Top 5 Profit Products



Top 5 Loss Products

