



MOBILE SALES
DASHBOARD



Mobile Model

All

Payment Method

All

Brand

All

MTD Report

Same Period
Last Year

January

February

March

April

May

June

July

August

September

October

November

December

Total_Sales

769M



Total_Quantity

19K



Transactions

4K

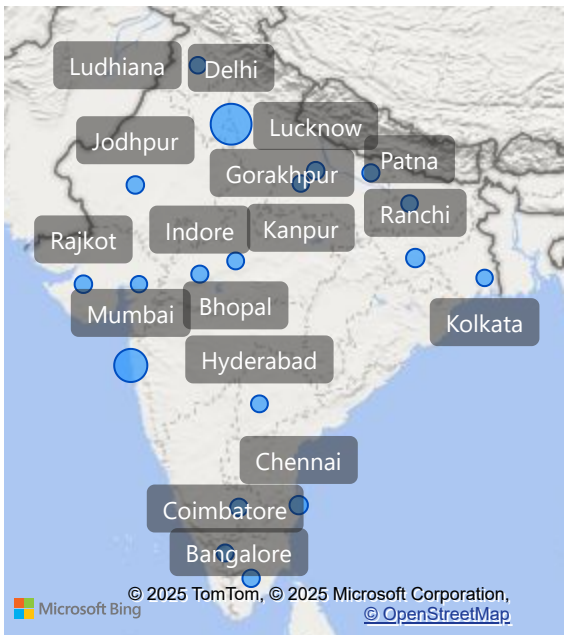


Average_Price

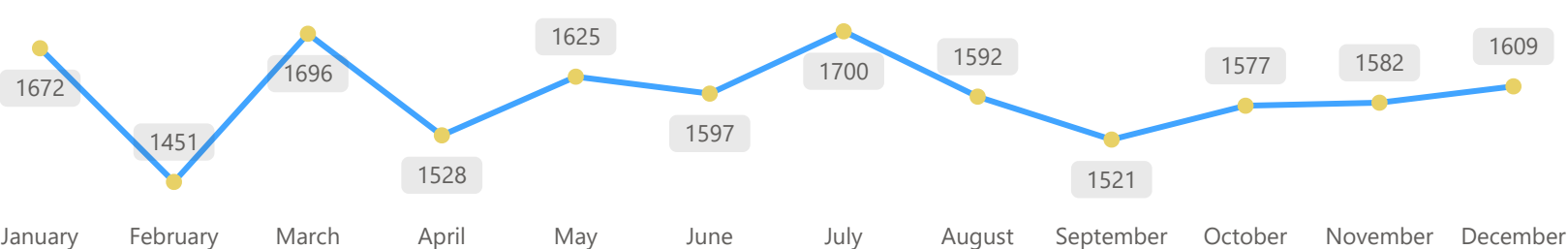
40.11K



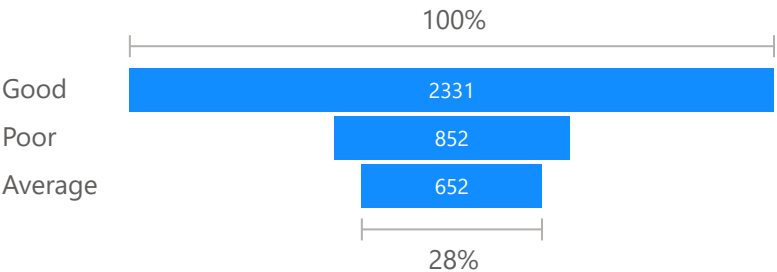
Sales Map



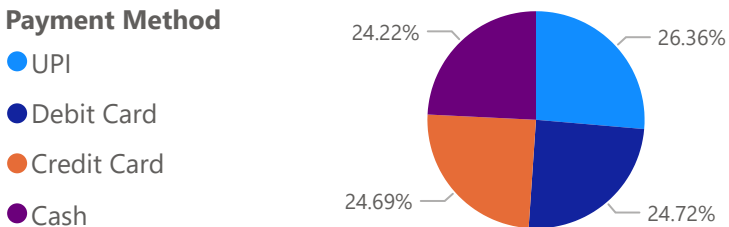
Total_Quantity by Month



Customer Ratings



Transactions by Payment Method




Brand	Total_Sales	Transactions
Apple	161615730	783
OnePlus	153719439	768
Samsung	160038055	775
Vivo	150078428	766
Xiaomi	143753337	743
Total	769204988	3835

Sales by Mobile Model



Sales by Day Name





MOBILE SALES DASHBOARD



Mobile Model

All

Payment Method

All

Year, Quarter, Month, Day

2022

Dashboard

Same Period
Last Year

January

February

March

April

May

June

July

August

September

October

November

December

Total_Sales

23M



Total_Quantity

604



Transactions

116

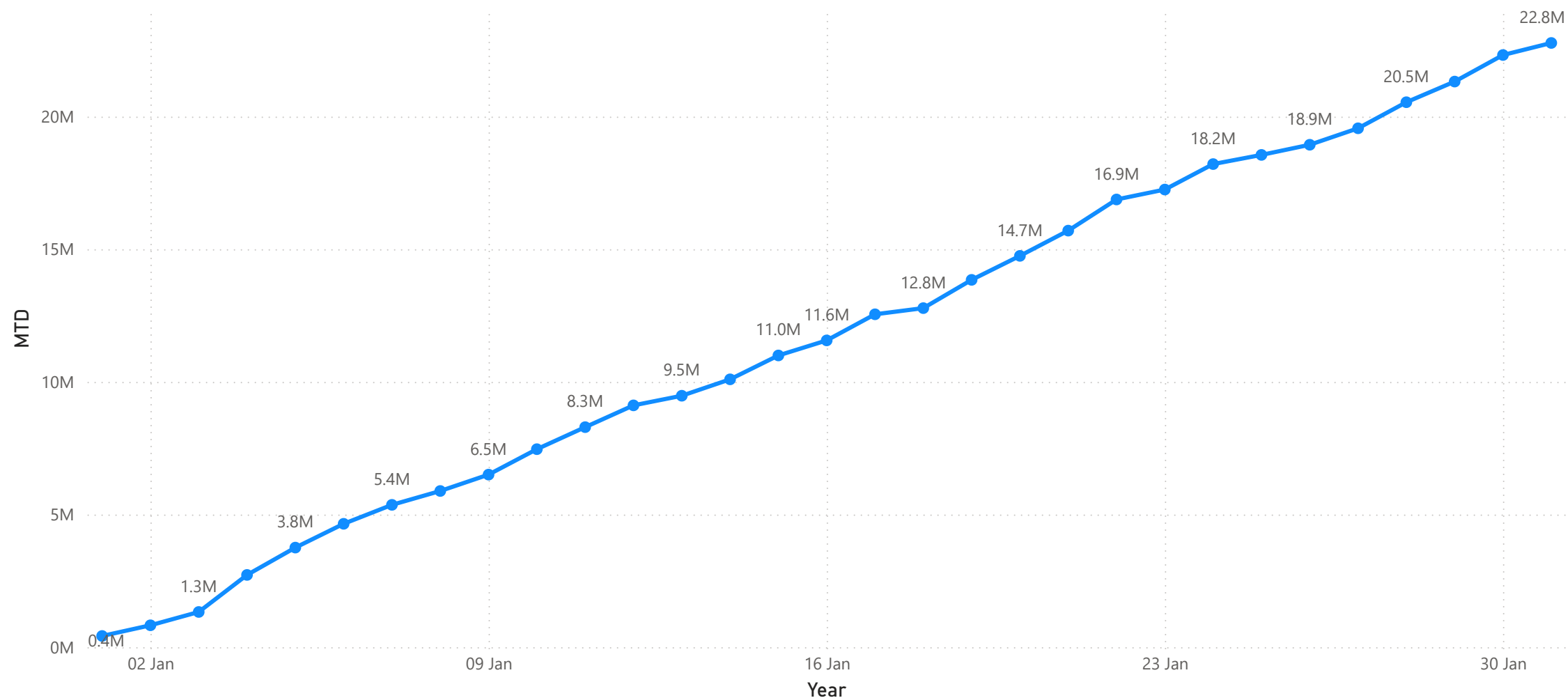


Average_Price

37.69K



MTD by Year, Quarter, Month and Day





MOBILE SALES
DASHBOARD



Mobile Model

All

Payment Method

All

Year, Quarter, Month, Day

All

Dashboard

MTD Report

January

February

March

April

May

June

July

August

September

October

November

December

Total_Sales

769M



Total_Quantity

19K



Transactions

4K



Average_Price

40.11K



Year	Quarter	Total_Sales	Same Period Last Year
------	---------	-------------	-----------------------

2021	Qtr 4	58815520	
------	-------	----------	--

2022	Qtr 1	66946186	
------	-------	----------	--

2022	Qtr 2	63949060	
------	-------	----------	--

2022	Qtr 3	66594369	
------	-------	----------	--

2022	Qtr 4	64500226	58815520
------	-------	----------	----------

2023	Qtr 1	62889301	66946186
------	-------	----------	----------

2023	Qtr 2	64392563	63949060
------	-------	----------	----------

2023	Qtr 3	62957202	66594369
------	-------	----------	----------

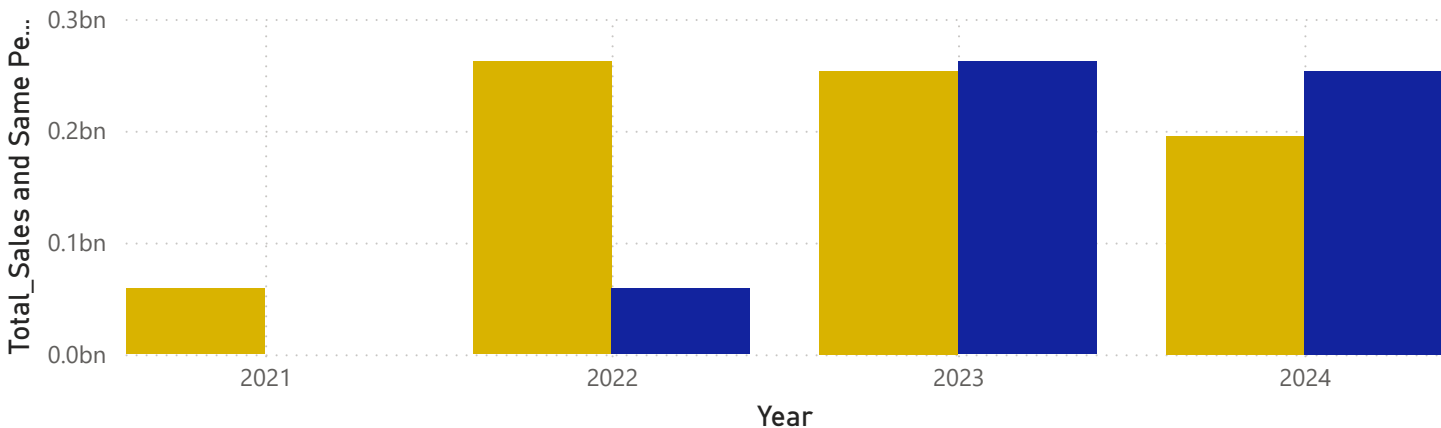
2023	Qtr 4	63075154	64500226
------	-------	----------	----------

2024	Qtr 1	66187436	62889301
------	-------	----------	----------

Total		769204988	574119580
-------	--	-----------	-----------

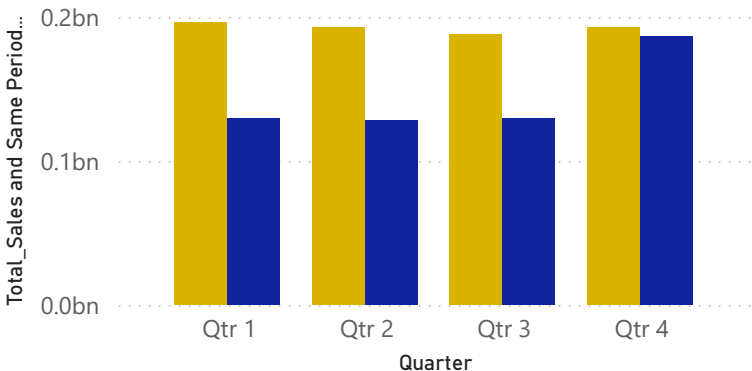
Sales Over Same Period Year by Year

Total_Sales Same Period Last Year



Sales Over Same Period Last Year by Quarter

Total_Sales Same Period Last Year



Sales Over Same Period Last Year by Month

Total_Sales Same Period Last Year

