

Nama : Anita Mega Budi Anggraini

NIM : 1900018396

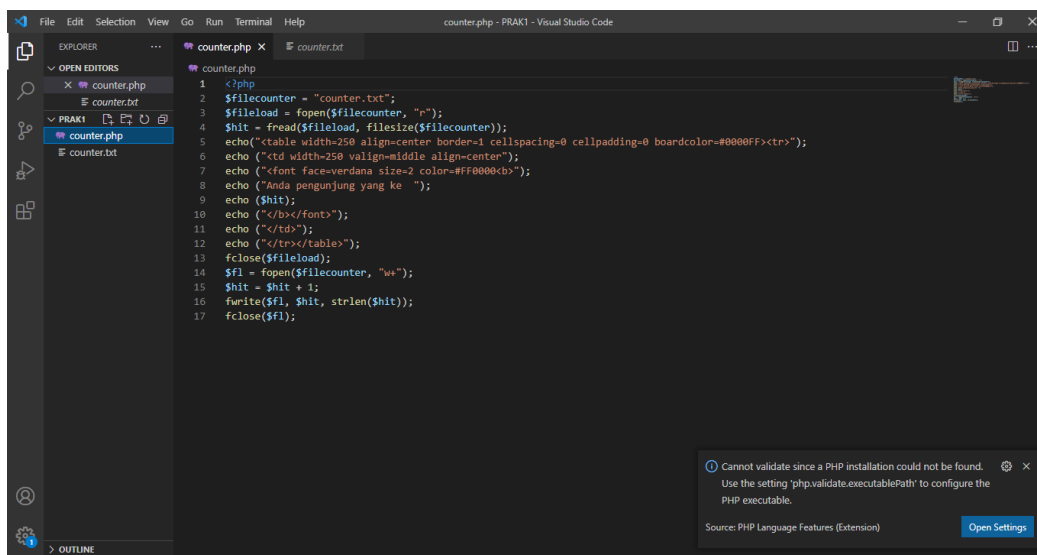
Kelas : H

Link github : <https://github.com/anitakk/PRAKPWD>

Kegiatan

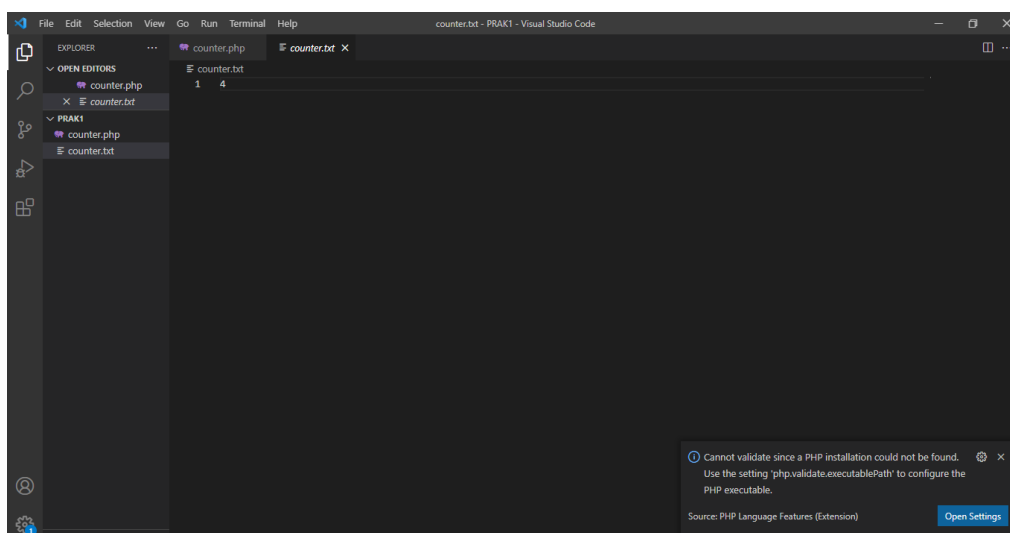
- Counter

Counter.php

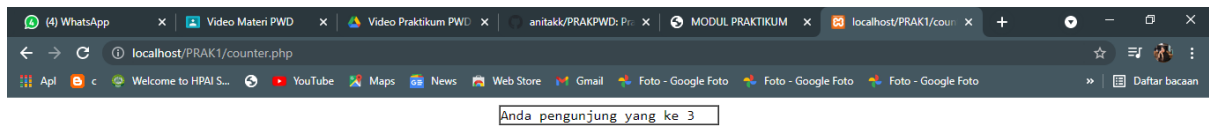


```
1 <?php
2 $filecounter = "counter.txt";
3 $fileload = fopen($filecounter, "r");
4 $shit = fread($fileload, filesize($filecounter));
5 echo("<table width=250 align=center border=1 cellpadding=0 cellspacing=0 boardcolor=#0000FF><tr>");
6 echo("<td width=250 valign=middle align=center>");
7 echo("<font face=verdana size=2 color=FF0000><b>");
8 echo("Anda pengunjung yang ke ");
9 echo($shit);
10 echo("</b></font>");
11 echo("</td>");
12 echo("</tr></table>");
13 fclose($fileload);
14 $fl = fopen($filecounter, "w+");
15 $shit = $shit + 1;
16 fwrite($fl, $shit, strlen($shit));
17 fclose($fl);
```

Counter.txt

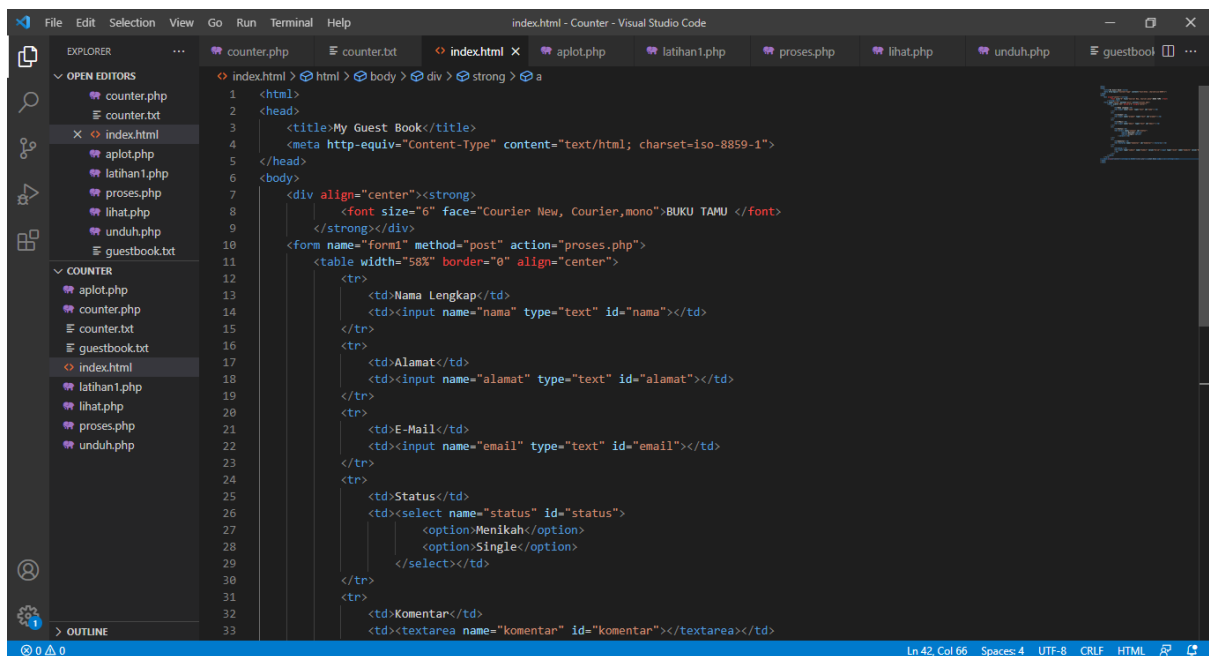


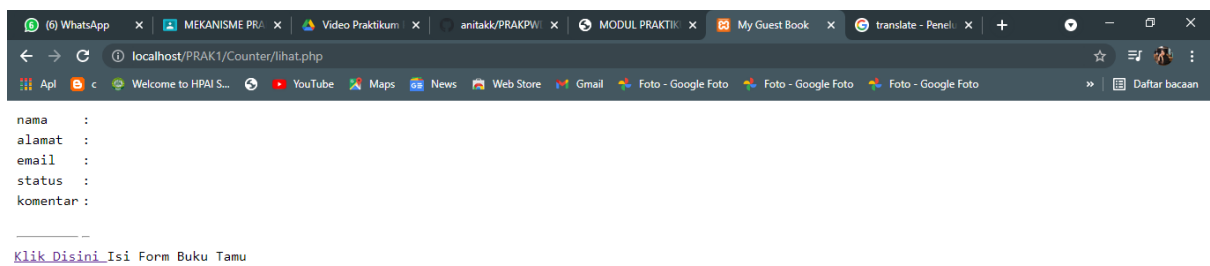
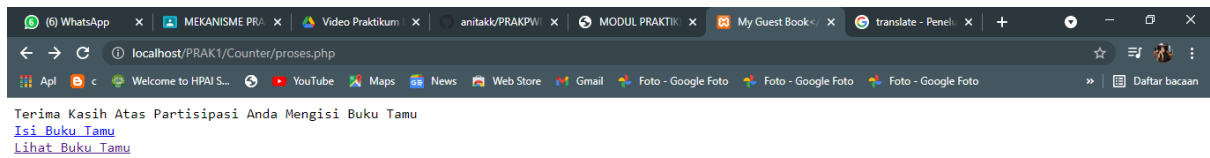
```
1 4
```



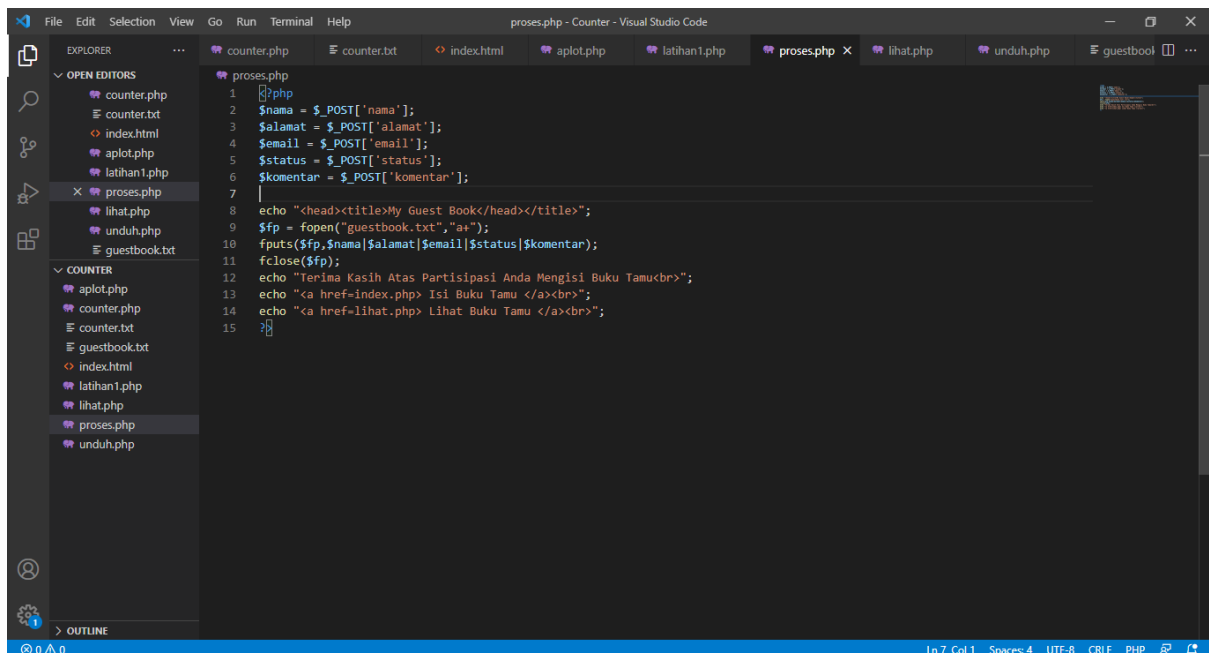
- Buku tamu

Index.html



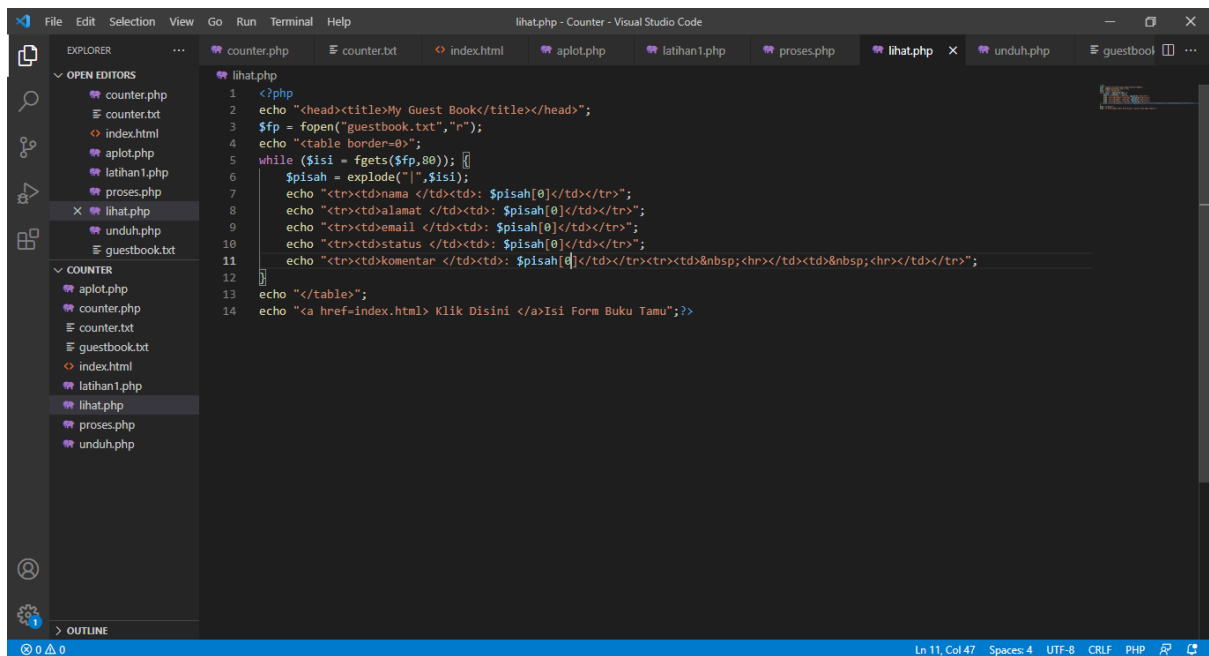


Proses.php



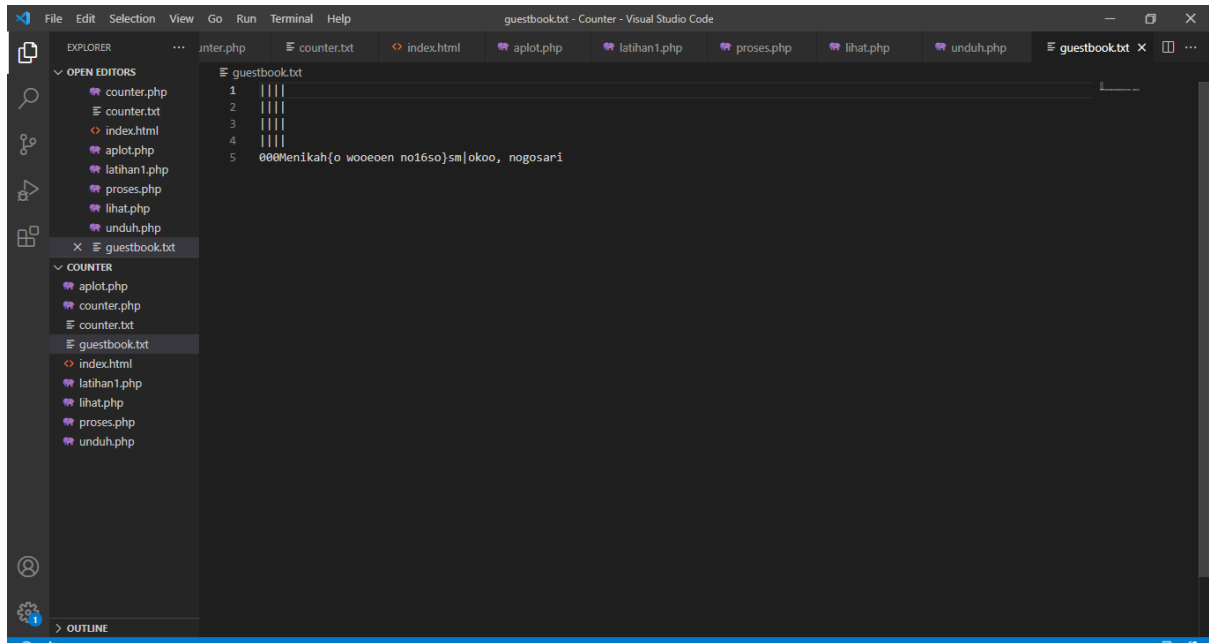
```
1 <?php
2 $nama = $_POST['nama'];
3 $alamat = $_POST['alamat'];
4 $email = $_POST['email'];
5 $status = $_POST['status'];
6 $komentar = $_POST['komentar'];
7
8 echo "<head><title>My Guest Book</head></title>";
9 $fp = fopen("guestbook.txt", "a+");
10 fputs($fp, $nama|$alamat|$email|$status|$komentar);
11 fclose($fp);
12 echo "Terima Kasih Atas Partisipasi Anda Mengisi Buku Tamu<br>";
13 echo "<a href=index.php> Isi Buku Tamu </a><br>";
14 echo "<a href=lihat.php> Lihat Buku Tamu </a><br>";
15
```

Lihat.php



```
1 <?php
2 echo "<head><title>My Guest Book</title></head>";
3 $fp = fopen("guestbook.txt", "r");
4 echo "<table border=0>";
5 while ($isi = fgets($fp, 80)); {
6     $pisah = explode("|", $isi);
7     echo "<tr><td>nama </td><td> $pisah[0]</td></tr>";
8     echo "<tr><td>alamat </td><td> $pisah[1]</td></tr>";
9     echo "<tr><td>email </td><td> $pisah[2]</td></tr>";
10    echo "<tr><td>status </td><td> $pisah[3]</td></tr>";
11    echo "<tr><td>komentar </td><td> $pisah[4]</td></tr><td>&nbsp;<br><td>&nbsp;<br><td>&nbsp;</tr>";
12 }
13 echo "</table>";
14 echo "<a href=index.html> Klik Disini </a>Isi Form Buku Tamu";>
```

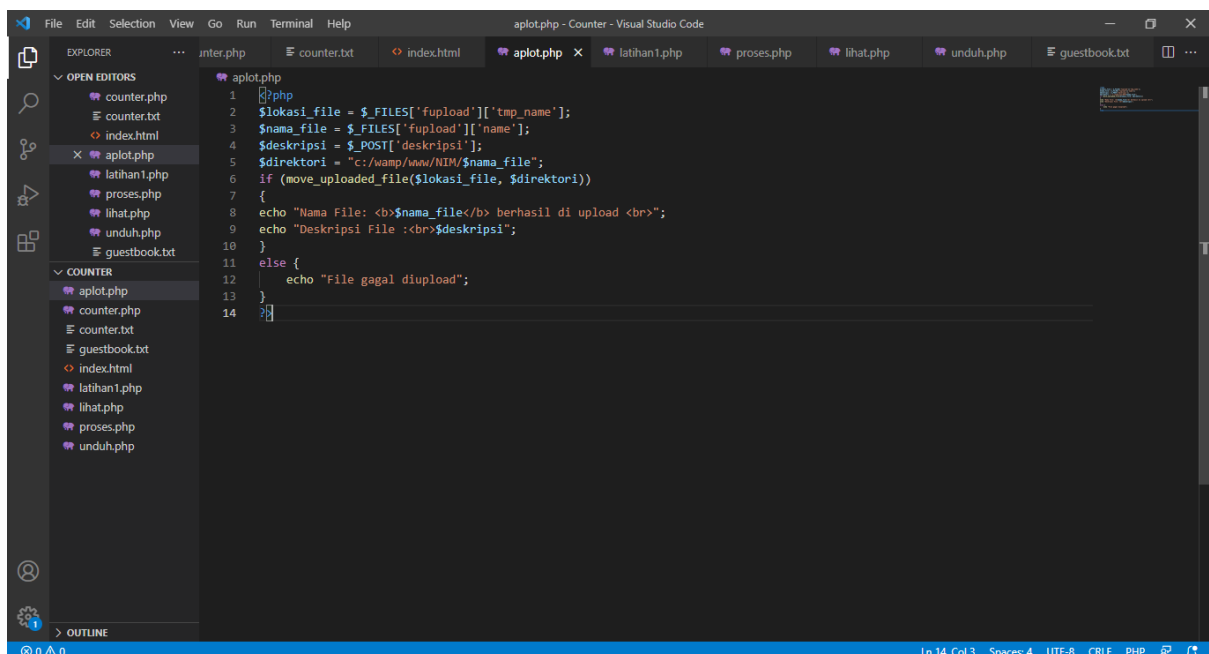
Guestbook.txt



The screenshot shows the Visual Studio Code interface with the 'guestbook.txt' file open in the editor. The Explorer sidebar on the left shows the project structure with folders 'OPEN EDITORS' and 'COUNTER'. The 'OPEN EDITORS' folder contains files like 'counter.php', 'counter.txt', 'index.html', 'aplot.php', 'latihan1.php', 'proses.php', 'lihat.php', and 'unduh.php'. The 'COUNTER' folder contains 'aplot.php', 'counter.php', 'counter.txt', 'guestbook.txt', 'index.html', 'latihan1.php', 'lihat.php', 'proses.php', and 'unduh.php'. The 'guestbook.txt' file is selected and its content is displayed in the editor. The content of 'guestbook.txt' is as follows:

```
1 | | | |
2 | | | |
3 | | | |
4 | | | |
5 | 000Menikah{0 wo00oen no16so}sm|okoo, nogosari
```

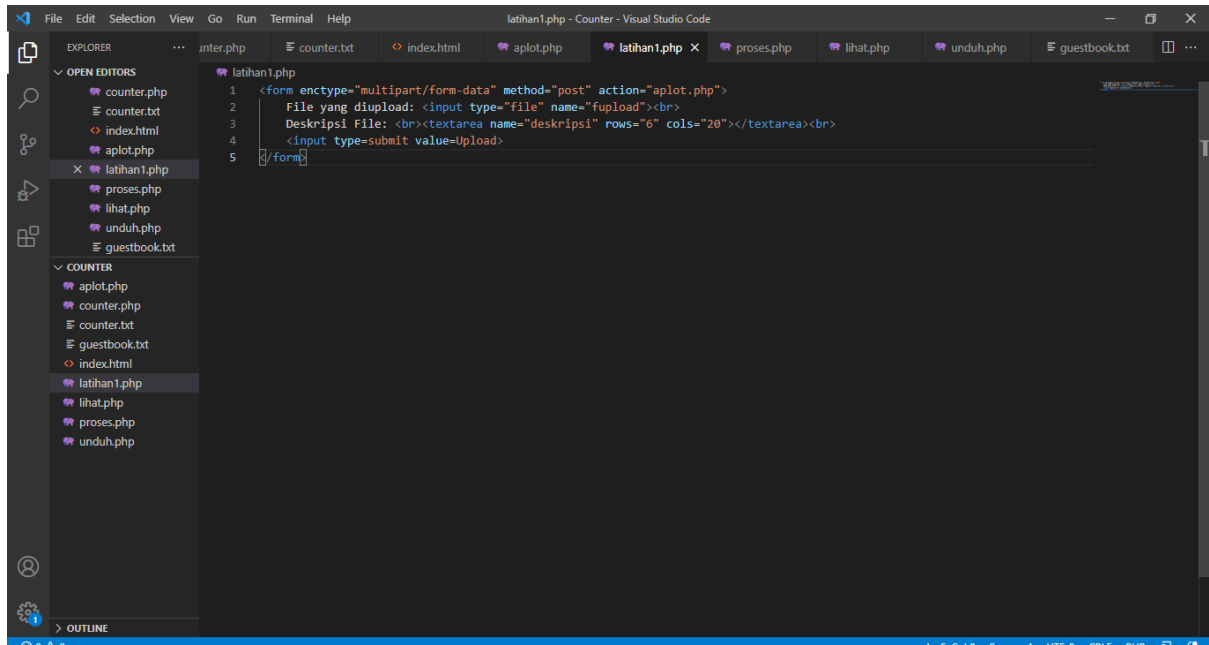
Upload.php



The screenshot shows the Visual Studio Code interface with the 'aplot.php' file open in the editor. The Explorer sidebar on the left shows the project structure with folders 'OPEN EDITORS' and 'COUNTER'. The 'OPEN EDITORS' folder contains files like 'counter.php', 'counter.txt', 'index.html', 'aplot.php', 'latihan1.php', 'proses.php', 'lihat.php', and 'unduh.php'. The 'COUNTER' folder contains 'aplot.php', 'counter.php', 'counter.txt', 'guestbook.txt', 'index.html', 'latihan1.php', 'lihat.php', 'proses.php', and 'unduh.php'. The 'aplot.php' file is selected and its content is displayed in the editor. The content of 'aplot.php' is as follows:

```
1 | <?php
2 | $lokasi_file = $_FILES['fupload']['tmp_name'];
3 | $nama_file = $_FILES['fupload']['name'];
4 | $deskripsi = $_POST['deskripsi'];
5 | $direktori = "c:/xampp/wwww/MIH/$nama_file";
6 | if (move_uploaded_file($lokasi_file, $direktori))
7 | {
8 |     echo "Nama File: <b>$nama_file</b> berhasil di upload <br>";
9 |     echo "Deskripsi File :<br>$deskripsi";
10 | }
11 | else {
12 |     echo "File gagal diupload";
13 | }
14 |
```

Aplot.php



```
1 <form enctype="multipart/form-data" method="post" action="aplot.php">
2   File yang diupload: <input type="file" name="fupload"><br>
3   Deskripsi File: <br><textarea name="deskripsi" rows="6" cols="20"></textarea><br>
4   <input type="submit" value="Upload">
5 </form>
```

*Maaf banget kak telat, aku baru masuk grup terus ketinggalan info. Maaf banget kak