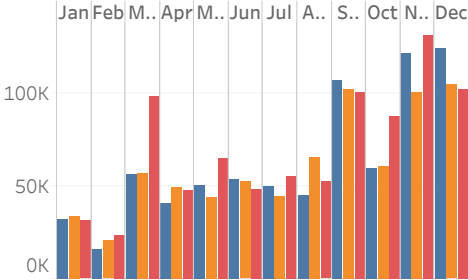
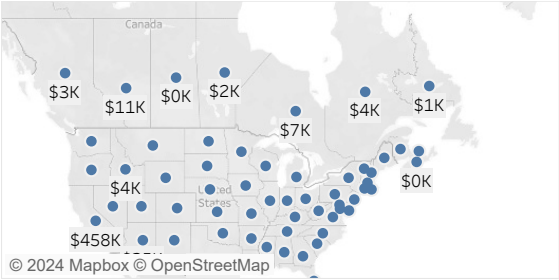
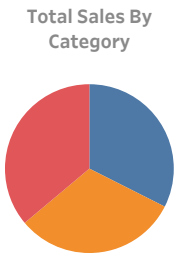


Sales Summary

\$2,326.5K Sales	\$292.3K Profit	38,654 Quantity Sold	10,194 Orders
---------------------	--------------------	-------------------------	------------------

Year  
All

Customer Name  
All



Category	Sub-Category	Discount	Orders	Profit	Sales	Profit Ratio
Furniture	Bookcases	50	232	(\$3,632.1)	\$115,361.2	-3.1%
	Chairs	107	634	\$27,223.5	\$335,768.2	8.1%
	Furnishings	139	1,009	\$13,891.7	\$95,598.1	14.5%
	Tables	84	326	(\$17,753.2)	\$208,020.2	-8.5%
Office Supplies	Appliances	78	474	\$18,329.5	\$108,213.2	16.9%
	Art	62	821	\$6,653.2	\$27,659.0	24.1%
	Binders	571	1,548	\$31,426.1	\$207,354.9	15.2%
	Envelopes	20	256	\$6,988.0	\$16,528.4	42.3%
	Fasteners	18	229	\$2,428.6	\$8,532.2	28.5%
	Labels	26	368	\$5,572.8	\$12,695.0	43.9%
	Paper	104	1,384	\$34,511.5	\$79,540.5	43.4%
	Storage	64	856	\$21,285.1	\$224,644.6	9.5%

■ Furniture  
■ Office Suppli..  
■ Technology

Data is refreshed:  
11/16/2024  
10:18:22 AM