

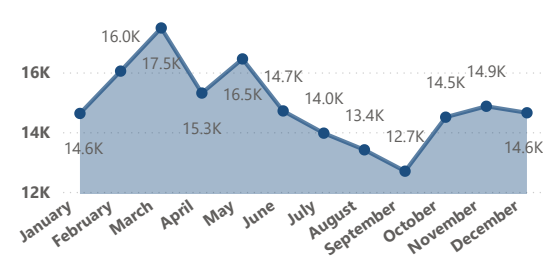
Summary :
This dashboard provides an analysis of Road Accidents ,Highlighting Key trends and risk factors. A **total of 178.7K** accidents were recorded, Resulting in **3K fatal** injuries and **64K serious** Injuries. The data shows the **most accidents** occur in the **Afternoon**, with **Saturday** having the highest number of incidents. **Adults and adolescents** are the most affected age groups, and **males** account for the **majority of accidents**.
.. ..

Road Accident Insights

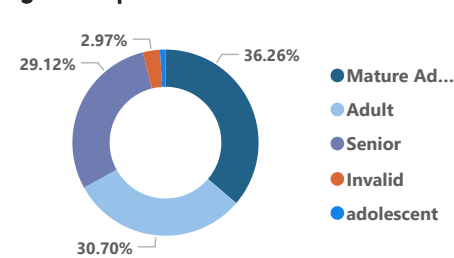
2012	2013	2014	2015	2016	2017	2018	2019	2020	2021	2022	2023	2024
------	------	------	------	------	------	------	------	------	------	------	------	------



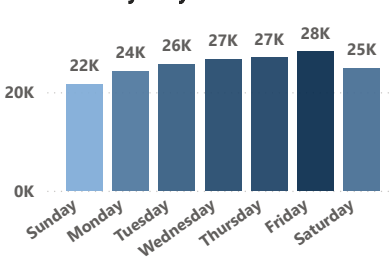
Accident Trends Over The Year



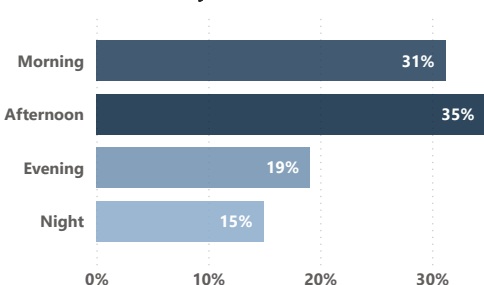
Age Groups That Are Most Affected



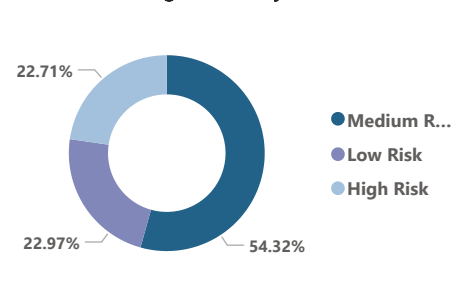
Accident By Days Of Week



Time Based Analysis Of Road Accident



Accident Categorized By Risk Level



Accident By Gender

