



CREDIT CARD ANOMALY ANALYSIS

Home

Overview

Fraud Analysis

Merchant Analysis

Q&A





OVERVIEW

Clear all slicers

Transaction Month

All

630.89K

Total Transactions

52K

Total Credit Card Transactions

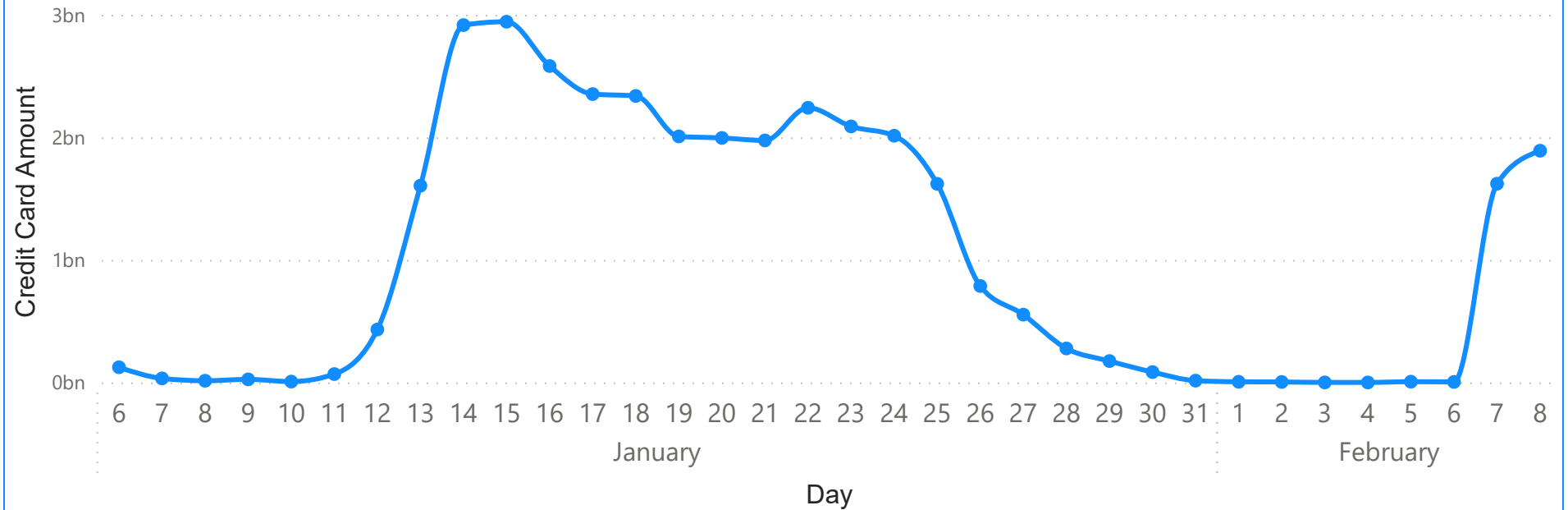
102.17bn

Total Amount

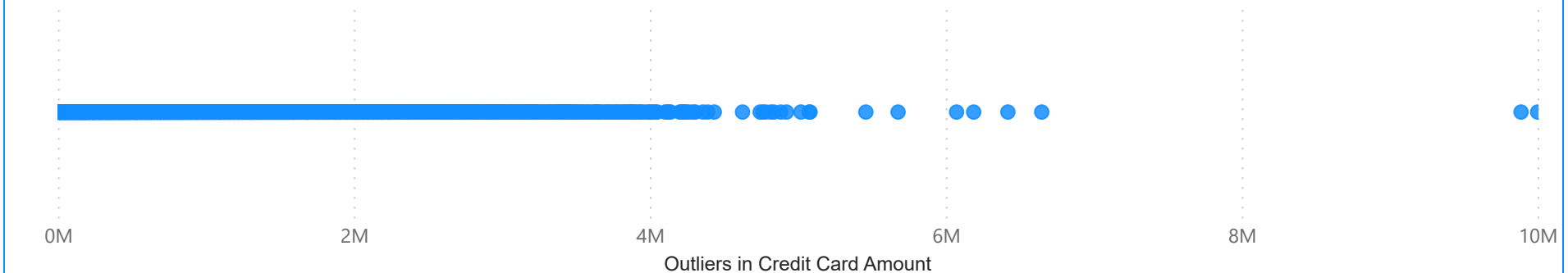
34.81bn

Credit Card Amount

Credit Card Transaction by Date



Outliers in Credit Card Amount





FRAUD ANALYSIS

Clear all slicers

Month

All

383

Total Fraud Records

186

Credit Card Fraud Records

0.06

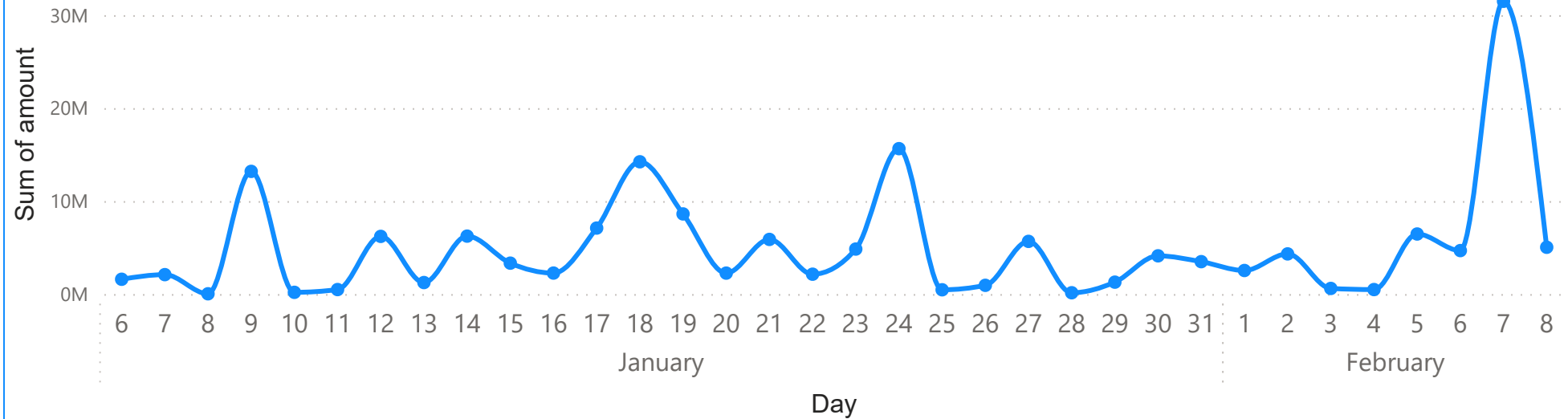
Total_fraud%

0.03

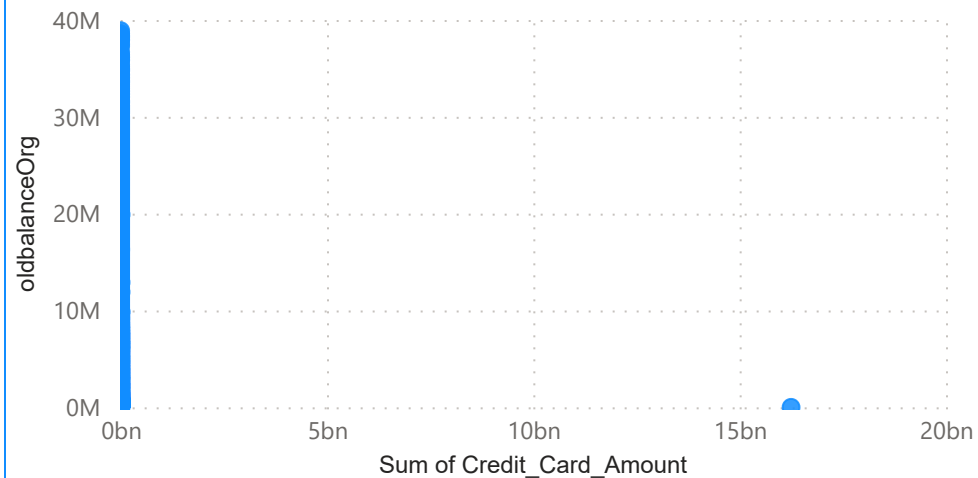
Credit Card Fraud%

Fraud Transactions for Credit Card

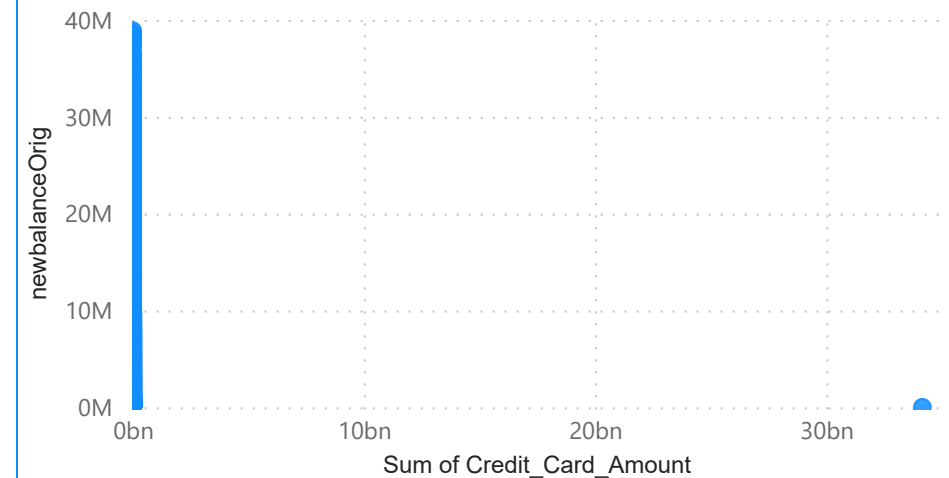
type ● TRANSFER



Credit Card Amount vs Old Balance Orig



Credit Card Amount vs New Balance Orig





MERCHANT ANALYSIS

Clear all slicers

Step

All

Month

All

630.89K

Total Transactions

213.37K

Total Merchants

102.17bn

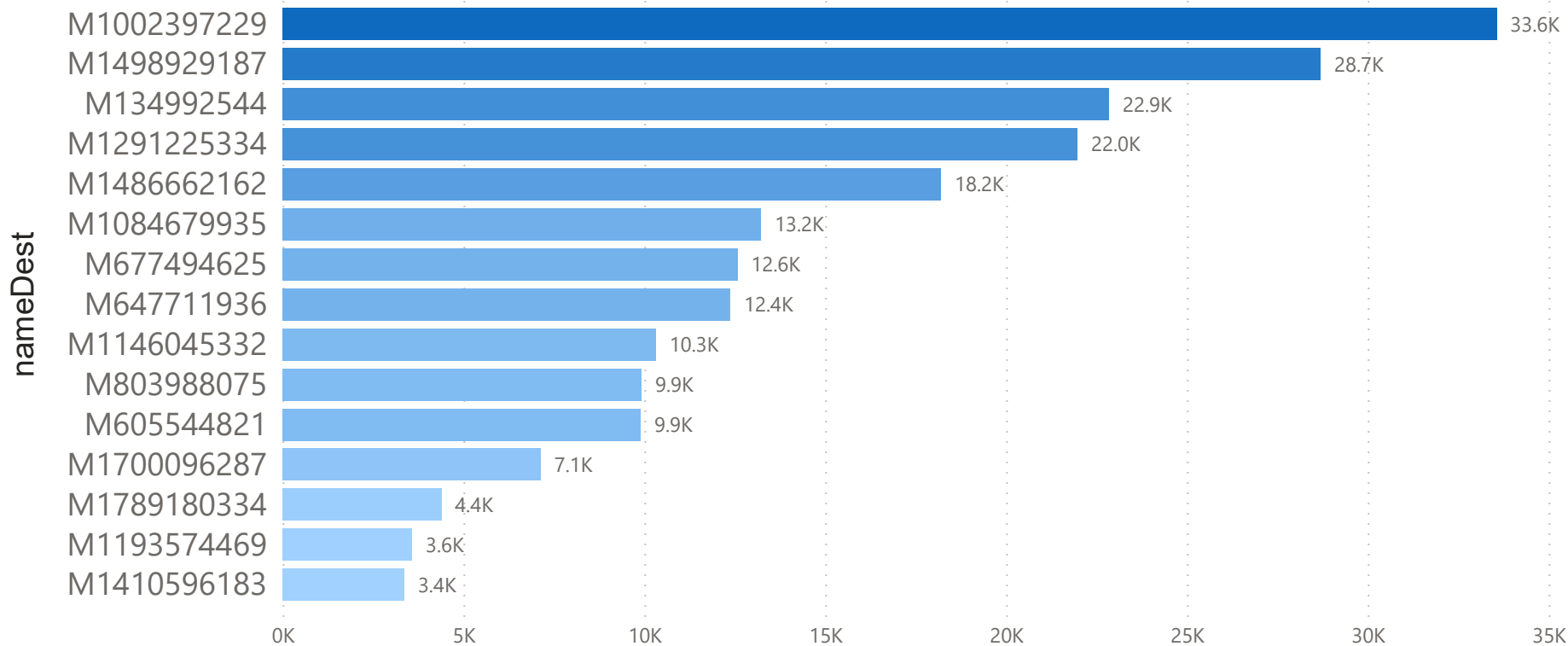
Total Amount

2.41bn

Transactions by Merchant

Top 10 Merchants

Sum of amount 3.37K 33.57K




Sum of amount



Questions &



 Ask a question about your data



Try one of these to get started

what is the creditcard by type

what is the max normalvs
fraud by type

top types by creditcard

top types by totalrecords

[Show all suggestions](#)



Year	Quarter	Month	Day	Sum of amount	Sum of isFraud	type
2021	Qtr 1	January	6	8,55,00,789.61	0	CASH_IN
2021	Qtr 1	January	6	6,66,29,775.94	9	CASH_OUT
2021	Qtr 1	January	6	6,63,632.33	0	DEBIT
2021	Qtr 1	January	6	83,37,616.69	0	PAYMENT
2021	Qtr 1	January	6	12,42,97,366.58	7	TRANSFER
2021	Qtr 1	January	7	3,24,96,559.82	0	CASH_IN
2021	Qtr 1	January	7	1,59,42,243.38	4	CASH_OUT
2021	Qtr 1	January	7	2,40,648.47	0	DEBIT
2021	Qtr 1	January	7	39,37,091.69	0	PAYMENT
2021	Qtr 1	January	7	3,33,05,060.66	4	TRANSFER
2021	Qtr 1	January	8	2,11,76,788.56	0	CASH_IN
2021	Qtr 1	January	8	48,34,670.58	2	CASH_OUT
2021	Qtr 1	January	8	96,379.85	0	DEBIT
2021	Qtr 1	January	8	30,11,608.80	0	PAYMENT
2021	Qtr 1	January	8	1,41,74,436.63	2	TRANSFER
2021	Qtr 1	January	9	2,35,41,190.43	0	CASH_IN
2021	Qtr 1	January	9	2,27,21,281.61	5	CASH_OUT
2021	Qtr 1	January	9	11,476.22	0	DEBIT
2021	Qtr 1	January	9	12,62,506.12	0	PAYMENT
2021	Qtr 1	January	9	2,53,73,574.19	5	TRANSFER
2021	Qtr 1	January	10	2,50,71,346.06	0	CASH_IN
2021	Qtr 1	January	10	1,03,03,008.60	3	CASH_OUT
2021	Qtr 1	January	10	47,601.62	0	DEBIT
2021	Qtr 1	January	10	26,44,895.46	0	PAYMENT
2021	Qtr 1	January	10	74,81,238.01	3	TRANSFER
2021	Qtr 1	January	11	5,29,98,161.49	0	CASH_IN
Total				1,02,16,54,91,896.	383	



Total Amount by type

