

blinkit

India's Last Minute App

FILTER PANEL

Outlet Location Type
All

Outlet Size
All

Item Type
All

\$1.20M



TOTAL SALES

\$141



AVERAGE SALES

8523



NO. OF ITEMS

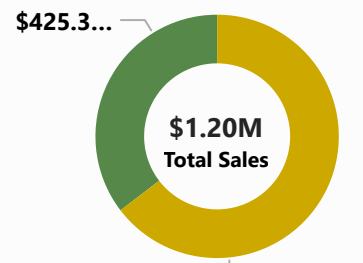
3.9



AVERAGE RATING

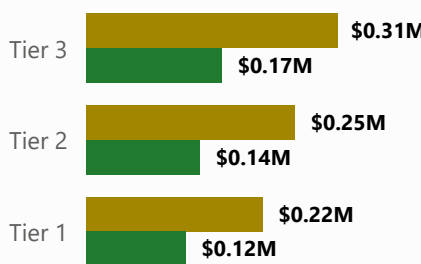
Fat Content

Low Fat Regular

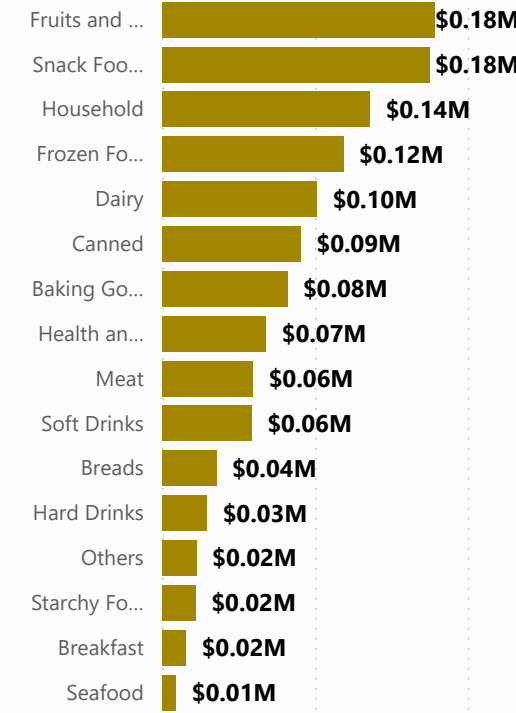


FAT BY OUTLET

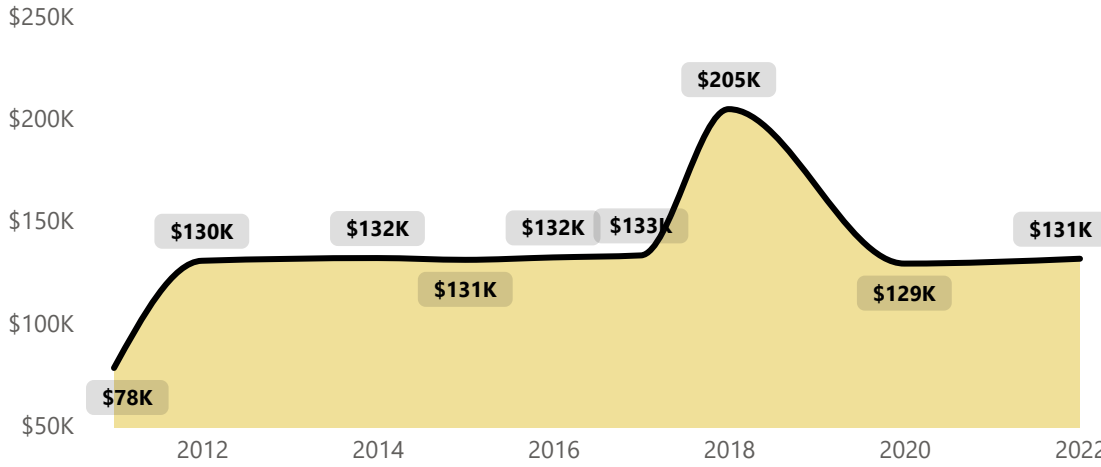
Low Fat Regular



ITEM TYPE

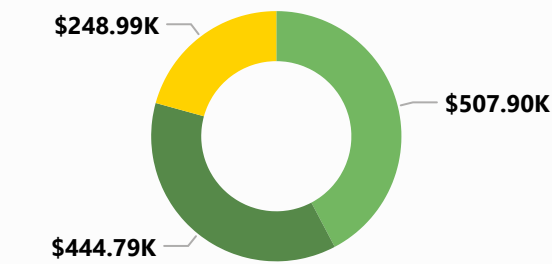


Total Sales by Outlet Establishment Year

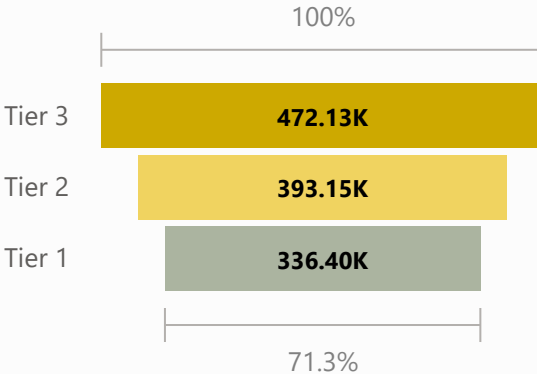


OUTLET SIZE

Medium Small High



OUTLET LOCATION



OUTLET TYPE

Outlet Type	Total Sales	No of items	Average Sales	Avg Rating	Item Visibility
Grocery Store	\$151.94K	1083	\$140	4	0.10
Supermarket Type1	\$787.55K	5577	\$141	4	0.06
Supermarket Type2	\$131.48K	928	\$142	4	0.06
Supermarket Type3	\$130.71K	935	\$140	4	0.06