

PROJECT REPORT ON TOURISM MANAGEMENT

Submitted by,

Anjana C
Emp.Id : 845338
Batch: CHN19AJ029
Group 9

Contents

Serial No.	Title	Page no.
1.	Abstract	3
2.	Introduction	4
3.	Requirement Specification	5
	Hardware Requirements	5
	Software Requirements	5
4.	Architecture Design	7
	Outline of project	7
	Relational Database Schema	8
	Snapshots	9
5.	Conclusion and Future Scope	12
6.	References	12

Abstract

Most of the people in this world like to travel from one place to another no matter whether it is a small or large distance. The need for a tourism management system that can manage tourism information with ease is sought after by every tour management company. Tour Management system is a dynamic website for tourism business. This travel and tourism application is designed for travel agencies by which they can manage different tour packages based on the destinations. By using this, the tour company can tailor tour packages spanning various destinations at almost every price point. The also implemented search module allows the administrator to find and update or upgrade the tour packages with ease. This module can also even be extended to a customer application page by which customers can find the right tour package for them at every budget, depending on the tour locations. The main purpose is to help tourism companies to manage tour packages . The system can also be used for both professional and business trips. The proposed system maintains a centralized repository to make necessary travel arrangements and to retrieve information easily.

Introduction

Tourism has turned out to be an economic booster contributing to the economic development of many countries over the last few decades. People see holidays as a necessity, and not as luxury in the present scenario. Tourism calls for coordination and cooperation between travel agents, tour operators, and tourists. Tourism has a few major elements – destinations, attractions, sites, accommodation, and all ancillary services. The need for a robust and dynamic tour management application has been around since the advent of the tourism concept.

Thus we have developed an application to provide the best travelling services to the customers and travel agents. The Tourism Management System provides a search platform where a tourist can find their tour places according to their choices. This system also helps to promote responsible and interesting tourism so that people can enjoy their holidays at their favorable places and develop tourism with different cultures so that they enrich the tourism experience and build pride.

The Tourism Management System is a web based application. The objective of this project is to develop a system that automates the processes and activities of a travel agency. It is tedious for a customer to plan a particular journey and have it executed properly. This project is developed to replace the currently existing system, which helps in keeping records of the customer details of destination as well as payment received. The proposed system is highly automated and makes the travelling activities much easier and flexible. The users can get the very right information at the very right time. This will increase the trust of the customer into the tourism company as well.

This project is designed with SQL Server as back end. All the data will be stored in the server and in case of any data losing situation, a backup will be available by this server. The details related to every aspect of the tourist will be available separately. The admins just have to click once and all the details will be available to them.

Requirement Specification

Hardware Requirements

PROCESSOR	Intel® Celeron® Processor 847, 1.10 GHz, or equivalent
STORAGE	Between 1.3 GB - 2.3 GB
RAM	Minimum of 512 MB. The recommended amount can vary depending on the number of users connected and other factors.
HARD DISK	3 GB of available hard-disk space for installation, additional free space is required during installation.

Software Requirements

1. Java 1.8+

JDK is an acronym for Java Development Kit. The Java Development Kit (JDK) is a software development environment which is used to develop java applications and applets. It physically exists. It contains JRE + development tools. JDK is an implementation of any one of the below given Java Platforms released by Oracle corporation: Standard Edition Java Platform, Enterprise Edition Java Platform, Micro Edition Java Platform. The JDK contains a private Java Virtual Machine (JVM) and a few other resources such as an interpreter/loader (Java), a compiler (javac), an archiver (jar), a documentation generator (Javadoc) etc. to complete the development of a Java Application.

2. Tomcat Server 7.0 or above

Tomcat is an application server designed to execute **Java** servlets and render web pages that use **Java** Server page coding. Accessible as either a binary or a source code version, Tomcat's been used to power a wide range of applications and websites across the Internet. As a Java Servlet container that provides extended functionality to interact with Java Servlets, Tomcat is a powerful option to execute Java servlets and render web pages that use Java Server page coding. Tomcat enables a pure Java web server

environment, bringing together Java-based technologies to run applications built on Java programming language. While its flexibility and interoperability enable Apache Tomcat to behave as a web application server under certain conditions, its true identity is primarily as a Java servlet container.

3. MySQL database 5.0 or above

MySQL is an Oracle-backed open source relational database management system (RDBMS) based on Structured Query Language (SQL). MySQL runs on virtually all platforms, including Linux, UNIX and Windows. Although it can be used in a wide range of applications, MySQL is most often associated with web applications and online publishing.

4. Eclipse IDE / STS 2018-2019

Eclipse is an integrated development environment (IDE) used in computer programming.[6] It contains a base workspace and an extensible plug-in system for customizing the environment. Eclipse is written mostly in Java and its primary use is for developing Java applications, but it may also be used to develop applications in other programming languages via plug-ins, including Ada, ABAP, C, C++, C#, Clojure, COBOL, D, Erlang, Fortran, Groovy, Haskell, JavaScript, Julia,[7] Lasso, Lua, NATURAL, Perl, PHP, Prolog, Python, R, Ruby (including Ruby on Rails framework), Rust, Scala, and Scheme. It can also be used to develop documents with LaTeX (via a TeXlipse plug-in) and packages for the software Mathematica. Development environments include the Eclipse Java development tools (JDT) for Java and Scala, Eclipse CDT for C/C++, and Eclipse PDT for PHP, among others.

5. Maven 3.0 or above

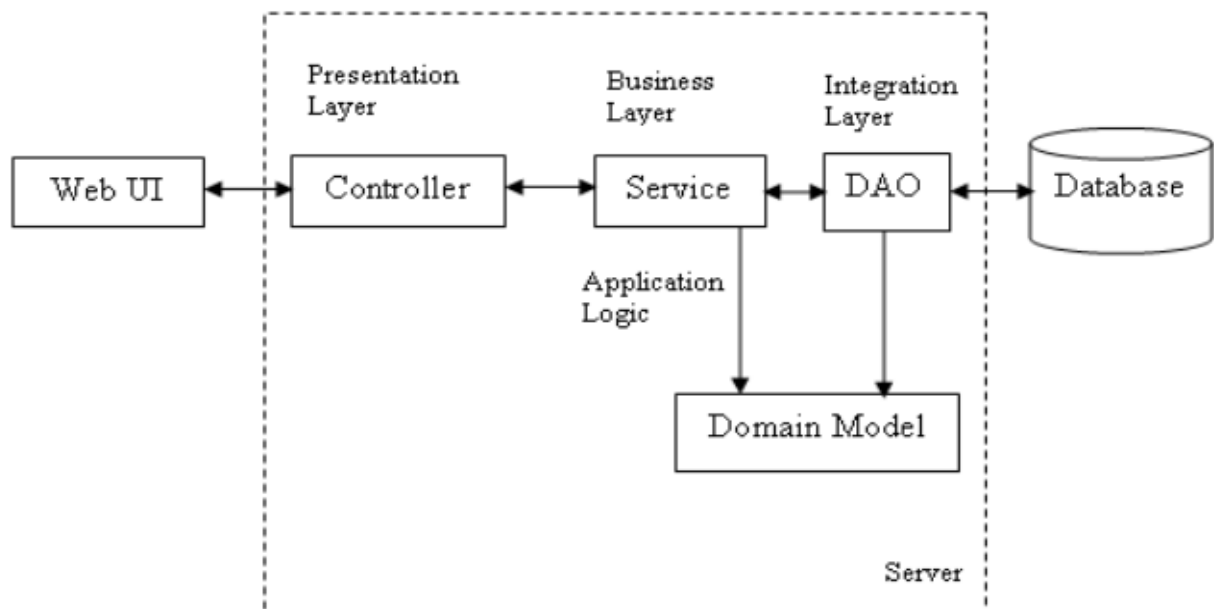
Maven is a software project management and comprehension tool. Based on the concept of a project object model (POM), Maven can manage a project's build, reporting and documentation from a central place.

6. Junit 4

JUnit is a unit testing framework for the Java programming language. JUnit has been important in the development of test-driven development, and is one of a family of unit testing frameworks. Its main use is to write repeatable tests for our application code units.

Architecture Design

Outline Of The Project



The whole software design can be divided mainly into 3 parts - WebUI, a middleware layer and a persistence layer. This project is developed for a tourism manager where he is able to add new tourists, update/delete the tourist details. It also has a search module where the assistant can search the tourist names based on their from and to location.

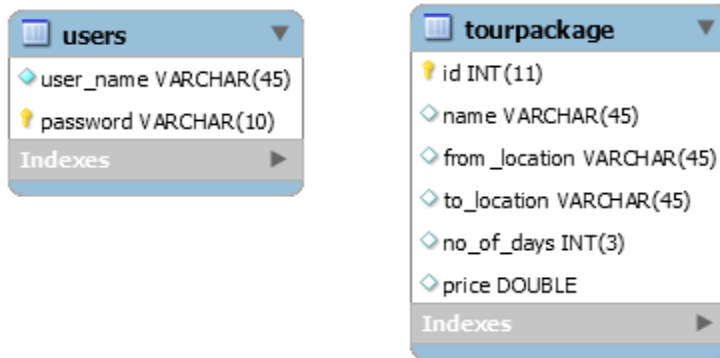
Technology across different layers:

Technology Layer	Category
Presentation Layer / Web UI	HTML5, CSS3, Javascript, JSTL, Spring MVC UI Components etc.
Middleware Layer	Spring MVC components
Persistence provider	Hibernate with MySQL 5+ version database

Relational Database Schema

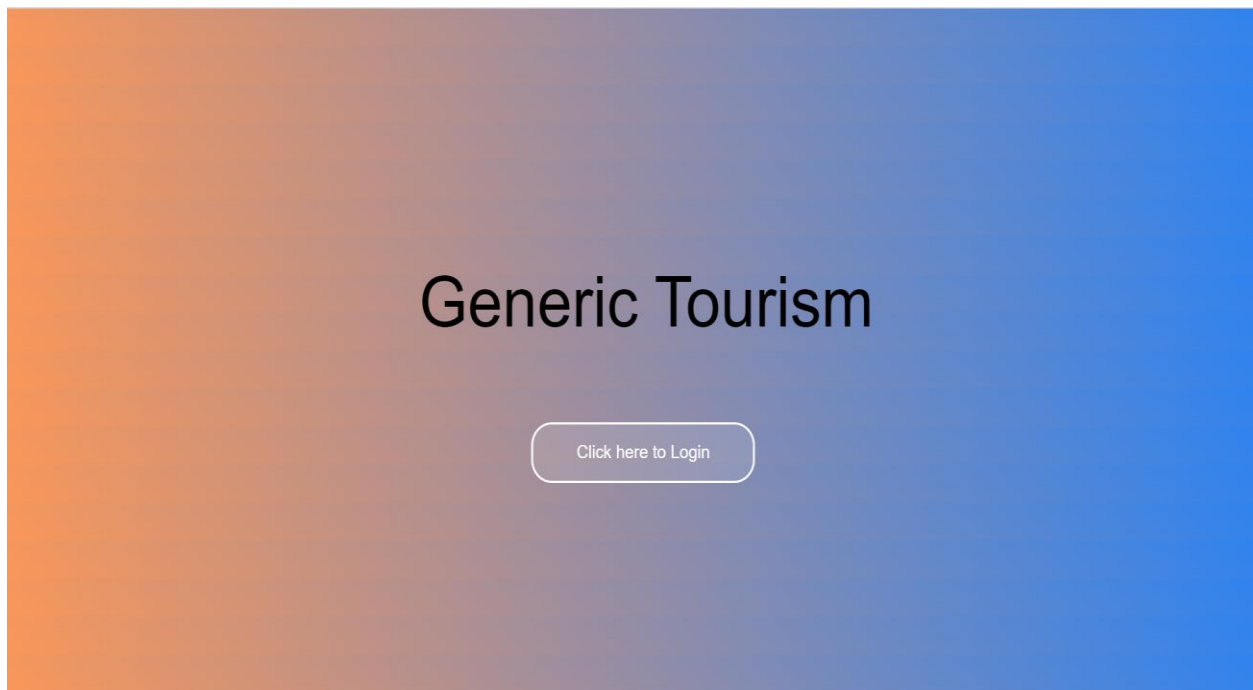
The data is stored in a database that is developed in MySQL. The database consists of two tables. Data of a tourist means details such as ID, name, from location, to location, no. of days and the price of tour package with ID as the primary key which is placed in a table tourpackage. The user table has the data like username and password for login that enables the admin to manipulate the information regarding each tourist.

EER Diagram of Tourism Project Database:

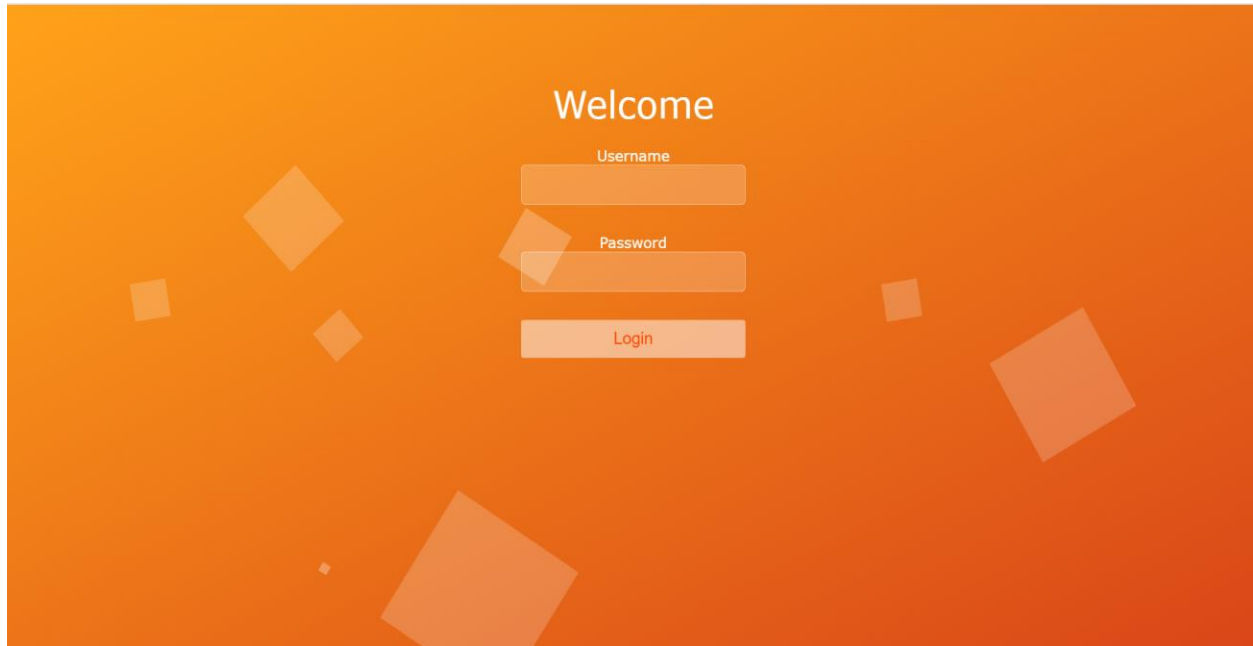


Snapshots

1) Home page



2) Login page



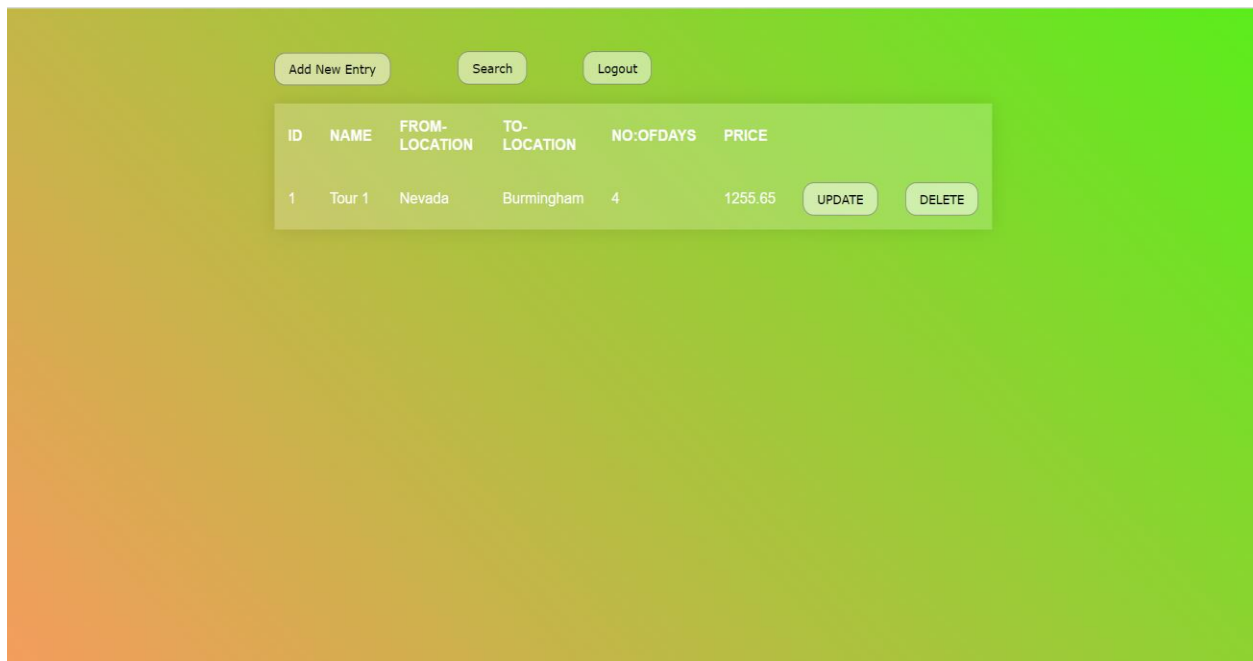
Welcome

Username

Password

Login

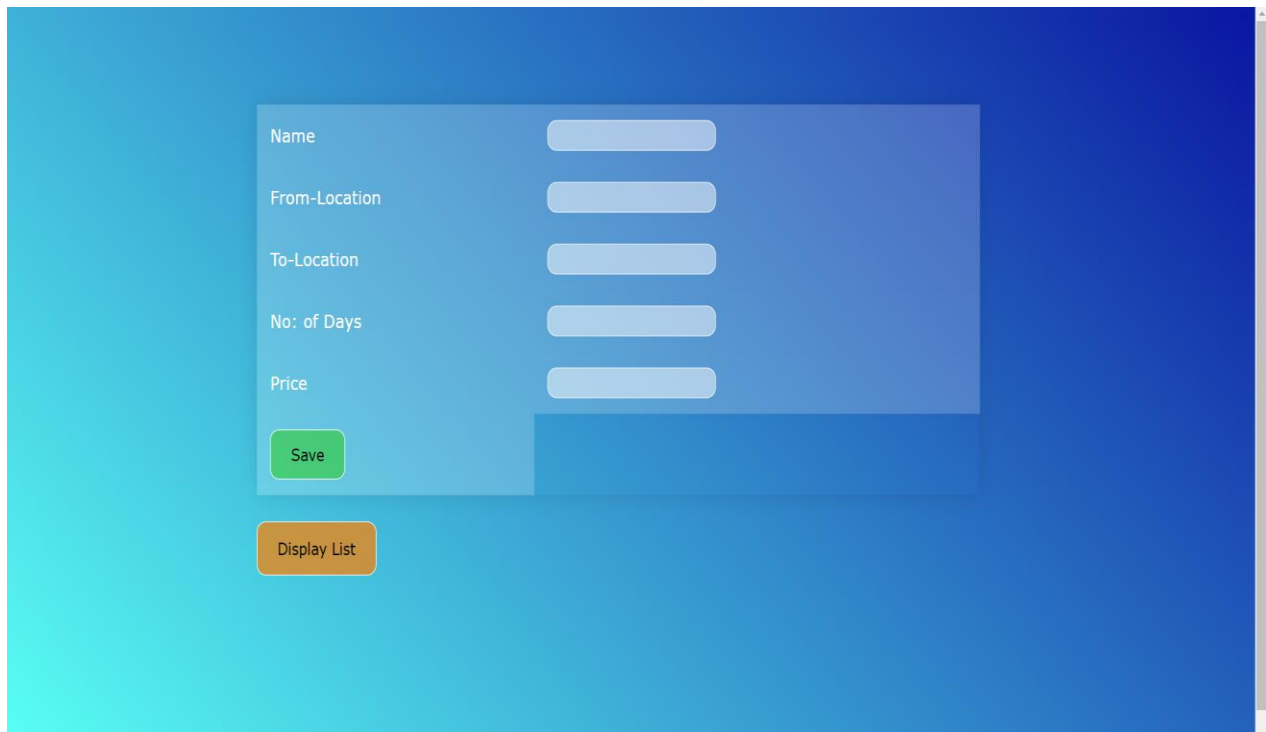
3) Tourists List



Add New Entry
Search
Logout

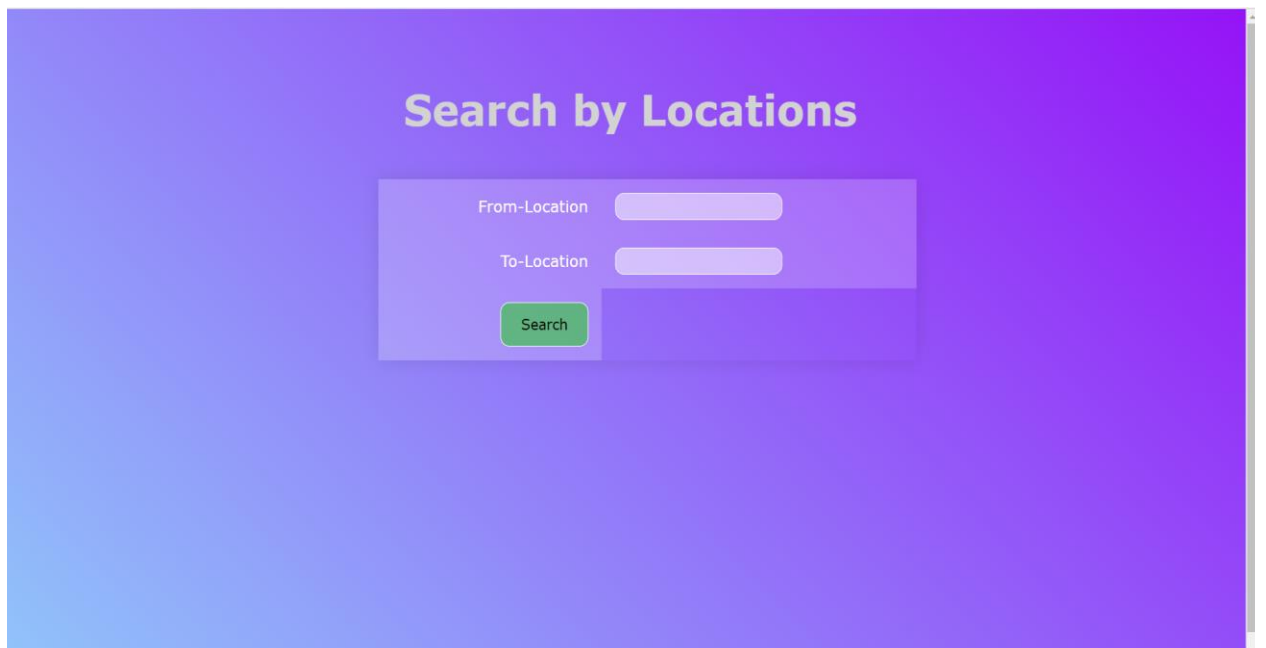
ID	NAME	FROM-LOCATION	TO-LOCATION	NO:OFDAYS	PRICE	
1	Tour 1	Nevada	Birmingham	4	1255.65	UPDATE DELETE

4) Add Form



A screenshot of a web application interface for adding a new tour package. The background is a blue gradient. A light blue rectangular form is centered on the screen. Inside the form, there are five input fields with labels: "Name", "From-Location", "To-Location", "No: of Days", and "Price". Each label is followed by a light blue rounded rectangular input field. Below these fields is a green button labeled "Save". Below the "Save" button, outside the light blue form, is an orange button labeled "Display List".

5) Search By Location



A screenshot of a web application interface titled "Search by Locations". The background is a purple gradient. The title "Search by Locations" is displayed in white text at the top center. Below the title is a light purple rectangular form. Inside the form, there are two input fields with labels: "From-Location" and "To-Location". Each label is followed by a light purple rounded rectangular input field. Below these fields is a green button labeled "Search".

Conclusion And Future Scope

Tourism is currently recognized as a global industry which is growing at a high rate like any other industry. Access to relevant and accurate information is at the heart of tourism. Here, the proposed project on Tourism Management System tries to bridge the gap by noting what a tourist perceives as relevant. Hence, the aim of this project entails the design and implementation of a platform that will assist tourists in gaining access to travel to various tourist locations. The project also helped to provide knowledge about the latest technology used in developing web enabled application and client server technology that will be great demand in future.

It is worth mentioning that this project work is open for further enhancement, with the expectation that it becomes more robust and better enhanced; covering every single tourist sites. For a modified system, the user need to just login into the application and can find the routes, costs, hotels, adventure sports, transportations and book immediately and complete the booking process for a successful transaction.

In the aspect of tourism, Internet and web technologies have made more readily available information on tourist locations, accommodations, transportation, shopping, food, festivals, and other attractions, thus improving the whole tourism experience.

References

1. <https://docs.spring.io/spring/docs/current/spring-framework-reference/>
2. <https://docs.spring.io/spring/docs/current/spring-framework-reference/core.html#spring-core>
3. <https://docs.spring.io/spring/docs/current/spring-framework-reference/web.html>
4. <https://hibernate.org/orm/documentation/5.0/>
5. <https://maven.apache.org/guides/getting-started/index.html>