

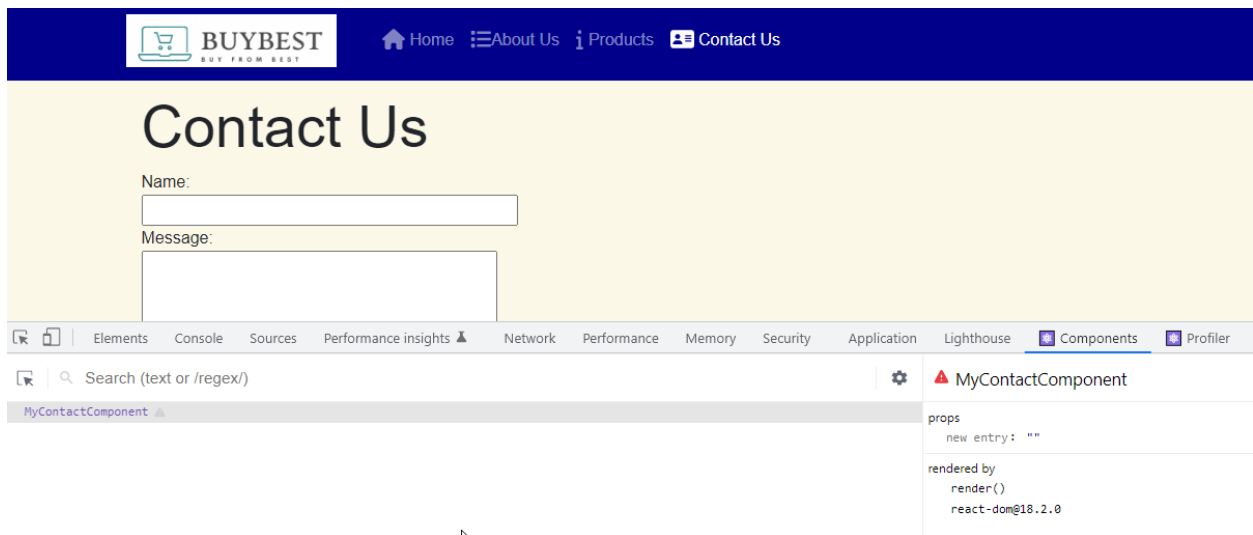
```

        </form>
      </div>
    </div>
  </div>
</div>
</div>
);
};

```

```
ReactDOM.render( <MyContactComponent/>,document.getElementById('mycontactcomp')
);
```

Expected output



EXPERIMENT 8

8 Add a Login component using ReactJS. (User should be able to login, using pre-defined logins. – this has been moved to last as experiment 11)

- ✓ 8-LOGIN-COMP-REACT
 - > css
 - > imgs
 - ✓ js
 - JS MyContactComponent.js
 - JS MyLoginComponent.js
 - JS myscript.js
 - > node_modules
 - <> aboutus.html
 - <> contactus.html
 - <> gallery.html
 - <> index.html

index.html

```

<!DOCTYPE html>
<html lang="en">
<head>
  <meta charset="UTF-8">
  <meta name="viewport" content="width=device-width, initial-scale=1.0">
  <title>Buy Best!</title>

  <!-- Bootstrap CSS -->

  <link rel="stylesheet"
href="https://cdn.jsdelivr.net/npm/bootstrap@4.6.1/dist/css/bootstrap.min.css">
  <script
src="https://cdn.jsdelivr.net/npm/jquery@3.6.0/dist/jquery.slim.min.js"></script>
  <script
src="https://cdn.jsdelivr.net/npm/popper.js@1.16.1/dist/umd/popper.min.js"></scri
pt>
  <script
src="https://cdn.jsdelivr.net/npm/bootstrap@4.6.1/dist/js/bootstrap.bundle.min.js
"></script>
  <link href="css/mystyle.css" rel="stylesheet">
  <!-- Font Awesome icons (free version)-->
  <script src="https://use.fontawesome.com/releases/v6.1.0/js/all.js"
crossorigin="anonymous"></script>

```

```

    <body>
    <nav class="navbar navbar-dark navbar-expand-sm fixed-top" style="background-
color: darkblue;">
        <div class="container">
            <button class="navbar-toggler" type="button" data-toggle="collapse"
data-target="#Navbar">
                <span class="navbar-toggler-icon"> </span>
            </button>
            <a class="navbar-brand mr-auto" href="#"> <a class="navbar-brand mr-
auto" href="#">
                 </a>
            <div class="collapse navbar-collapse" id="Navbar">
                <ul class="navbar-nav mr-auto">
                    <li class="nav-item active"><a class="nav-link"
href="index.html"><span class="fa fa-home fa-lg"></span> Home</a></li>
                    <li class="nav-item"><a class="nav-link"
href="aboutus.html"><span class="fa fa-list fa-lg"></span> About Us</a></li>
                    <li class="nav-item"><a class="nav-link"
href="gallery.html"><span class="fa fa-info fa-lg"></span> Products</a></li>
                    <li class="nav-item"><a class="nav-link"
href="contactus.html"><span class="fa fa-address-card fa-lg"></span> Contact
Us</a></li>
                </ul>
            </div>
            <span class="navbar-text mr-3">
                <span style="font-size:0.75rem">Weather at store
                    <img id='myimg' src='' />
                    <span id='myweather'> Weather here </span>
                    <span id='moreweather'> Weather more </span>
                </span>
            </span>

            <span class="navbar-text mr-7">
                <a data-toggle="modal" data-target="#loginModal">
                    <span class="fa fa-sign-in"></span> Login</a>
            </span>
        </div>

    </nav>

    <!-- Modal content-->
    <div id="mylogindiv"></div>

    <div class="text-center">
        <a href="" class="btn btn-default btn-rounded mb-1" data-toggle="modal"
data-target="#modalLoginForm">Launch

```

```

        Login Form</a>
    </div>

</div>
</div>

<div class="container">
    <div class="row">
        
    </div>
</div>

<!-- Footer-->
<footer class="footer text-center">
    <div class="container">
        <div class="row">
            <!-- Footer Location-->
            <div class="col-lg-4 mb-5 mb-lg-0">
                <h5 class="mb-4">Location</h5>
                <p class="lead mb-0">
                    27 Jane Street, John Doe
                <br />
                    TS 5000027
                </p>
            </div>
            <!-- Footer Social Icons-->
            <div class="col-lg-4 mb-5 mb-lg-0">
                <h5 class="mb-4">Around the Web</h5>
                <a class="btn btn-outline-light btn-social mx-1"
href="#"><i class="fab fa-fw fa-facebook-f"></i></a>
                <a class="btn btn-outline-light btn-social mx-1"
href="#"><i class="fab fa-fw fa-twitter"></i></a>
                <a class="btn btn-outline-light btn-social mx-1"
href="#"><i class="fab fa-fw fa-linkedin-in"></i></a>
            </div>
            <!-- Footer About Text-->
            <div class="col-lg-4">
                <h5 class="mb-4">About</h5>
                <p class="lead mb-0">
                    BuyBest
                </p>
            </div>
        </div>
    </div>
</div>

</div>

<!-- Copyright Section-->
<div class="copyright py-4 text-center text-white">

```

```

        <div class="container"><small>Copyright &copy; John Doe
2022</small></div>
        </div>

</div>

        <script src="https://unpkg.com/react@18/umd/react.development.js"
crossorigin></script>
        <script src="https://unpkg.com/react-dom@18/umd/react-dom.development.js"
crossorigin></script>
        <script src="https://unpkg.com/@babel/standalone/babel.min.js"></script>
        <!-- Load our React component. -->

        <script type="text/babel" src="js/MyLoginComponent.js"></script>

        <script src="js/myscript.js"> </script>

</body>
</html>

```

MyLoginComponent.js

```

const MyLoginComponent = () => {
  return (
    <div className="modal fade" id="loginModal" role="dialog" aria-
labelledby="myModallabel"
    aria-hidden="true">
      <div className="modal-dialog" role="document">
        <div className="modal-content">
          <div className="modal-header text-center">
            <h4 className="modal-title w-100 font-weight-bold">Login</h4>
            <button type="button" className="close" data-dismiss="modal" aria-
label="Close">
              <span aria-hidden="true">&times;</span>
            </button>
          </div>
          <div className="modal-body mx-1">
            <div className="md-form mb-1">
              <i className="fas fa-envelope prefix grey-text"></i>
              <input type="email" id="defaultForm-email" className="form-
control validate"/>

```

```

        <label data-error="wrong" data-success="right" for="defaultForm-
email">Your email</label>
      </div>

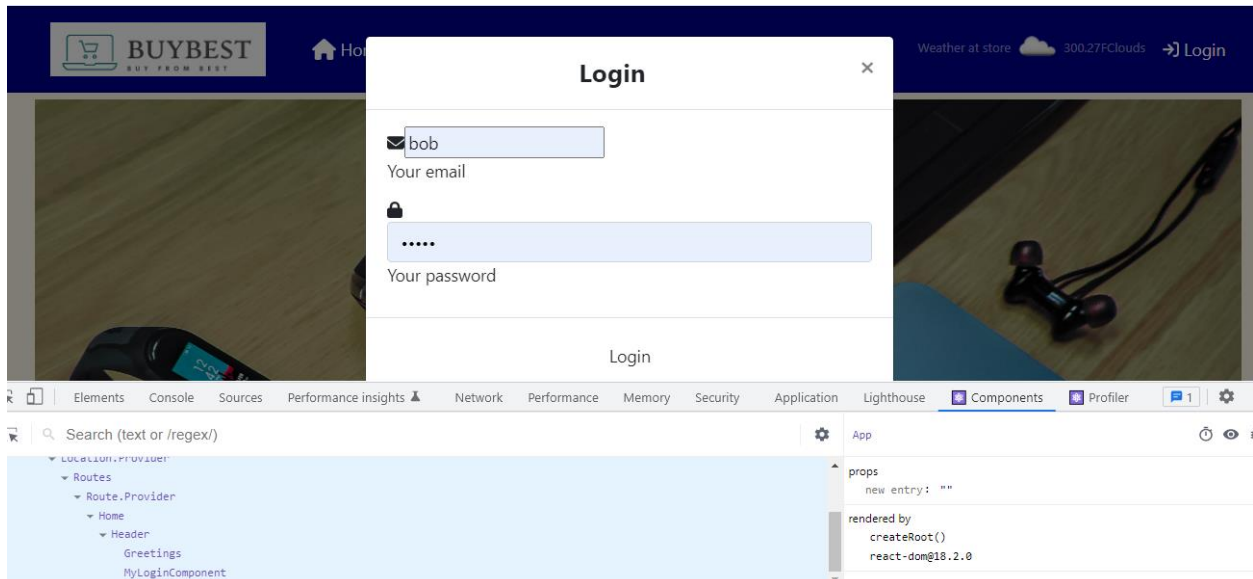
      <div className="md-form mb-1">
        <i className="fas fa-lock prefix grey-text"></i>
        <input type="password" id="defaultForm-pass" className="form-
control validate"/>
        <label data-error="wrong" data-success="right" for="defaultForm-
pass">Your password</label>
      </div>

    </div>
    <div className="modal-footer d-flex justify-content-center">
      <button className="btn btn-default">Login</button>
    </div>
  </div>
</div>
</div>
</div>

  );
};

ReactDOM.render( <MyLoginComponent/>,document.getElementById('mylogindiv')
);

```

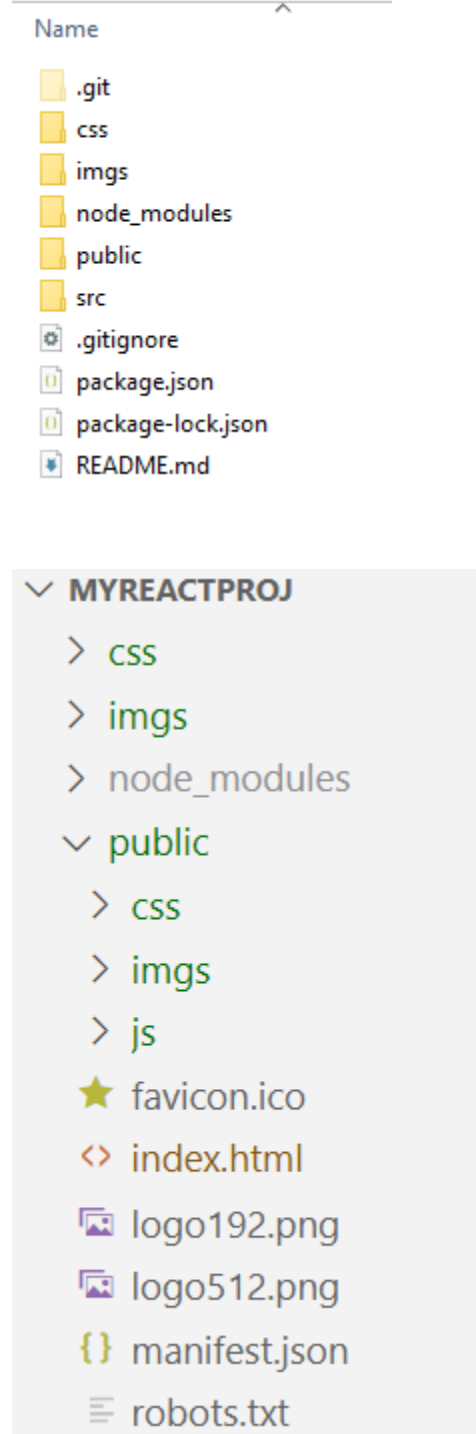


EXPERIMENT 9 &10

9 Each page in the site should be a React JS component and the elements in each page should be child components.

10. React Routing should be used to take care of routing from browser location bar and also from Navbar

Code – npm create-react-app myreactproj





Home.js –

```
import React from 'react';

const Home = () => {
  return (
    <div>
      <div className="container">
        <div className="row">
          
        </div>
      </div>
    </div>
  );
};

export default Home;
```

AboutUs.js

```
import React from 'react';

const AboutUs = () => {
  return (
    <div className="container">
```



```

    <div className="row">
      <div className="col-12 col-sm-10 mt-4">
        <p/>
        Welcome to BuyBest, your number one source for all phones and
        gadgets.<br/> <p> We are dedicated to giving you the very best,
with a focus on
        dependability, customer service and uniqueness.
        Founded in 2019 , BuyBest has come a long way from its beginnings
        in a home office, toolshed, Hyderabad, TS.
        When Maithri R first started out, her passion was to
        help others by providing the best gadgets , this drove her to
        do intense research, quit her day job,
        and gave her the impetus to turn hard work and inspiration into a
        booming online store. We now serve customers all over
        Telangana, and are thrilled to be a part of the
        fair trade wing of the gadgets industry.
        </p>
        <p>
to you.
        We hope you enjoy our products as much as we enjoy offering them

        If you have any questions or comments, please don't hesitate to
        contact us.
        </p>
        Sincerely, <br/>

        Chaithra R,<br/>
        CEO
      </div>
    </div>
  </div>
);
};

export default AboutUs;

```

ContactUs.js

```

import React from 'react';

const Contactus = () => {
  return (

    <div className="container">

      <div className="row">
        <div className="col-12 col-sm-10 mt-4">
          <div className="col-sm-8">
            <h3 className="display-4">Contact Us</h3>
            <div id="conform">
              <form action="mailto:janedoe@geemail.com" method="POST"
                enctype="text/plain" name="EmailForm">

```

```

        Name:<br/> <input type="text" size="40" name="ContactName"/>
<br/>
        Message: <br/> <textarea name="ContactComment" rows="6"
cols="40"></textarea><br/>
        <input type="submit" value="Submit"/>
    </form>
</div>
</div>
</div>
</div>
</div>
</div>
    );
};

export default Contactus;

```

Products.js

```

import React from 'react';

const Products = () => {
    return (

        <div class="container">

<div class="row">
    <div class="col-12 col-sm-3">
        <div class="media">
            

        </div>
    </div>
    <div class="col-12 col-sm-3">
        <div class="media">
            

        </div>
    </div>
    <div class="col-12 col-sm-3">
        <div class="media">
            

        </div>
    </div>
    <div class="col-12 col-sm-3">
        <div class="media">
            

    </div>
</div>

</div>

<div class="row">
    <div class="col-12 col-sm-3">
        <div class="media">
            

        </div>
    </div>
    <div class="col-12 col-sm-3">
        <div class="media">
            

        </div>
    </div>
    <div class="col-12 col-sm-3">
        <div class="media">
            

        </div>
    </div>
    <div class="col-12 col-sm-3">
        <div class="media">
            

        </div>
    </div>
</div>

</div>

<div class="row">
<div class="col-12 col-sm-3">
    <div class="media">
        

    </div>
</div>
<div class="col-12 col-sm-3">
    <div class="media">
        
    </div>
</div>

```

```

    </div>
  </div>
  <div class="col-12 col-sm-3">
    <div class="media">
      

    </div>
  </div>
  <div class="col-12 col-sm-3">
    <div class="media">
      

    </div>
  </div>

</div>

    </div>
  );
};

export default Products;

```

make sure css and images are carried over from earlier experiment, into public folder.

Public/index.html

```

<!DOCTYPE html>
<html lang="en">
  <head>
    <meta charset="utf-8" />
    <link rel="icon" href="%PUBLIC_URL%/favicon.ico" />
    <meta name="viewport" content="width=device-width, initial-scale=1" />
    <meta name="theme-color" content="#000000" />
    <meta
      name="description"
      content="Web site created using create-react-app"
    />
    <link rel="apple-touch-icon" href="%PUBLIC_URL%/logo192.png" />
    <!--
      manifest.json provides metadata used when your web app is installed on a
      user's mobile device or desktop. See
      https://developers.google.com/web/fundamentals/web-app-manifest/
    -->
    <link rel="manifest" href="%PUBLIC_URL%/manifest.json" />
    <!--
      Notice the use of %PUBLIC_URL% in the tags above.
      It will be replaced with the URL of the `public` folder during the build.
      Only files inside the `public` folder can be referenced from the HTML.

      Unlike "/favicon.ico" or "favicon.ico", "%PUBLIC_URL%/favicon.ico" will

```

```

        work correctly both with client-side routing and a non-root public URL.
        Learn how to configure a non-root public URL by running `npm run build`.
    -->
    <title>React App</title>
    <!-- Bootstrap CSS -->

    <link rel="stylesheet"
href="https://cdn.jsdelivr.net/npm/bootstrap@4.6.1/dist/css/bootstrap.min.css">
    <script
src="https://cdn.jsdelivr.net/npm/jquery@3.6.0/dist/jquery.slim.min.js"></script>
    <script
src="https://cdn.jsdelivr.net/npm/popper.js@1.16.1/dist/umd/popper.min.js"></scri
pt>
    <script
src="https://cdn.jsdelivr.net/npm/bootstrap@4.6.1/dist/js/bootstrap.bundle.min.js
"></script>
    <link href="css/mystyle.css" rel="stylesheet">
    <!-- Font Awesome icons (free version)-->
    <script src="https://use.fontawesome.com/releases/v6.1.0/js/all.js"
crossorigin="anonymous"></script>

</head>
<body>
    <noscript>You need to enable JavaScript to run this app.</noscript>

    <nav class="navbar navbar-dark navbar-expand-sm fixed-top" style="background-
color: darkblue;">
        <div class="container">
            <button class="navbar-toggler" type="button" data-toggle="collapse"
data-target="#Navbar">
                <span class="navbar-toggler-icon"> </span>
            </button>
            <a class="navbar-brand mr-auto" href="#"> <a class="navbar-brand mr-
auto" href="#">
                 </a>
            <div class="collapse navbar-collapse" id="Navbar">
                <ul class="navbar-nav mr-auto">
                    <li class="nav-item active"><a class="nav-link"
href="/home"><span class="fa fa-home fa-lg"></span> Home</a></li>
                    <li class="nav-item"><a class="nav-link" href="/aboutus"><span
class="fa fa-list fa-lg"></span> About Us</a></li>
                    <li class="nav-item"><a class="nav-link" href="/products"><span
class="fa fa-info fa-lg"></span> Products</a></li>
                    <li class="nav-item"><a class="nav-link"
href="/contactus"><span class="fa fa-address-card fa-lg"></span> Contact
Us</a></li>
                </ul>
            </div>
            <span class="navbar-text mr-3">
                <span style="font-size:0.75rem">Weather at store
                <img id='myimg' src='' />

```

```

        <span id='myweather'> Weather here </span>
        <span id='moreweather'> Weather more </span>
    </span>
</span>

    <span class="navbar-text mr-7">
        <a data-toggle="modal" data-target="#loginModal">
            <span class="fa fa-sign-in"></span> Login</a>
    </span>
</div>

</nav>

<!-- Modal content-->
<div class="modal fade" id="loginModal" tabindex="-1" role="dialog" aria-
labelledby="myModallabel"
    aria-hidden="true">
    <div class="modal-dialog" role="document">
        <div class="modal-content">
            <div class="modal-header text-center">
                <h4 class="modal-title w-100 font-weight-bold">Login</h4>
                <button type="button" class="close" data-dismiss="modal" aria-
label="Close">
                    <span aria-hidden="true">&times;</span>
                </button>
            </div>
            <div class="modal-body mx-1">
                <div class="md-form mb-1">
                    <i class="fas fa-envelope prefix grey-text"></i>
                    <input type="email" id="defaultForm-email" class="form-control
validate">
                        <label data-error="wrong" data-success="right" for="defaultForm-
email">Your email</label>
                    </div>

                    <div class="md-form mb-1">
                        <i class="fas fa-lock prefix grey-text"></i>
                        <input type="password" id="defaultForm-pass" class="form-control
validate">
                            <label data-error="wrong" data-success="right" for="defaultForm-
pass">Your password</label>
                        </div>

                    </div>
                    <div class="modal-footer d-flex justify-content-center">
                        <button class="btn btn-default">Login</button>
                    </div>
                </div>
            </div>
        </div>
    </div>

```



```

    </div>

    <script src="js/myscript.js"> </script>

  </body>
</html>

```

App.js

```

import {
  Routes,
  Route,
  BrowserRouter,
} from "react-router-dom";
import './App.css';
import Home from './components/Home';
import Aboutus from './components/AboutUs';
import Products from './components/Products';
import Contactus from './components/Contactus';

function App() {
  return (
    <BrowserRouter>
      <Routes>
        <Route exact path="/" element={<Home/>} />
        <Route path="/aboutus" element ={{<Aboutus/>}} />
        <Route path="/products" element ={{<Products/>}} />
        <Route path="/contactus" element ={{<Contactus/>}} />

      </Routes>
    </BrowserRouter>

  );
}

export default App;

```

js/myscript.js

```

let request = new XMLHttpRequest();

request.open('GET', 'https://api.openweathermap.org/data/2.5/weather?q=oslo&appid=93f26e3c57081a6210de53b8dcfdfea4', true);

```



```

request.onload = function() {
  if( request.status >=200 && request.status < 400){
    let data = JSON.parse(request.responseText);
    console.log(data);
    var icon =
"https://openweathermap.org/img/w/"+data.weather[0].icon+".png"
    document.getElementById('myimg').src=icon;
    document.getElementById('myweather').innerHTML = data.main.temp+ 'F';
    document.getElementById('moreweather').innerHTML = data.weather[0].main;
  }
  else{
    console.log('failed connecting')
  }
}

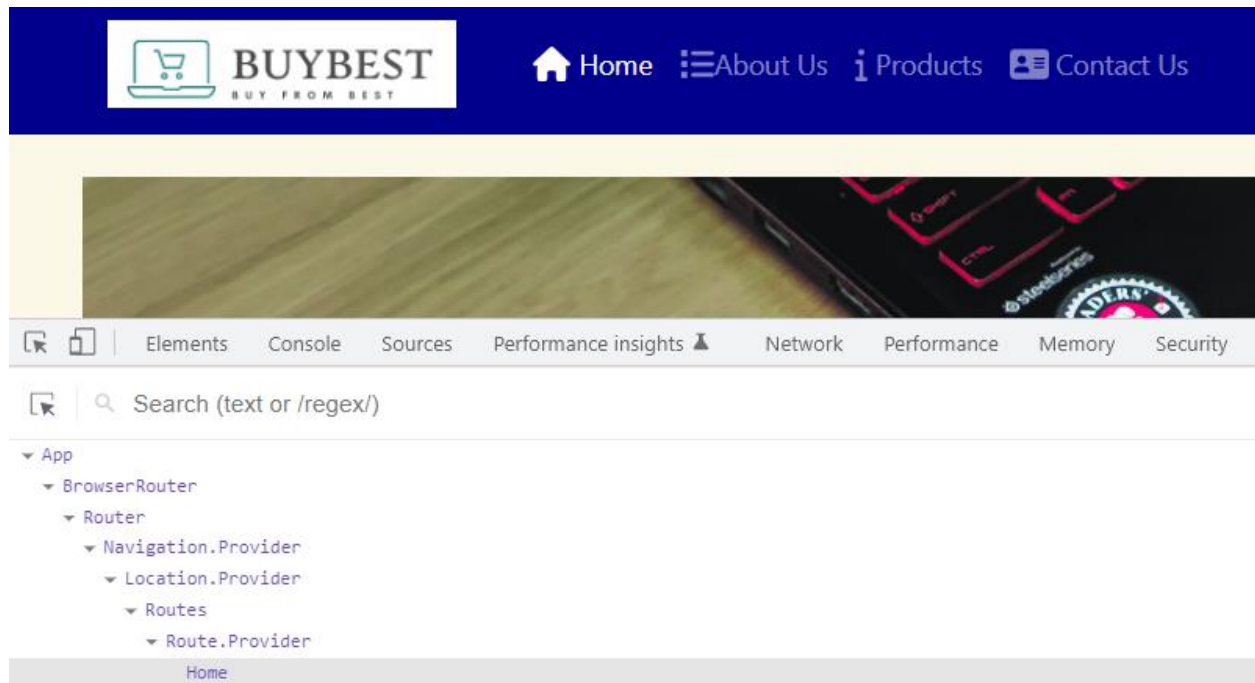
request.onerror = function() {
  console.log(" Error ")
}

request.send();

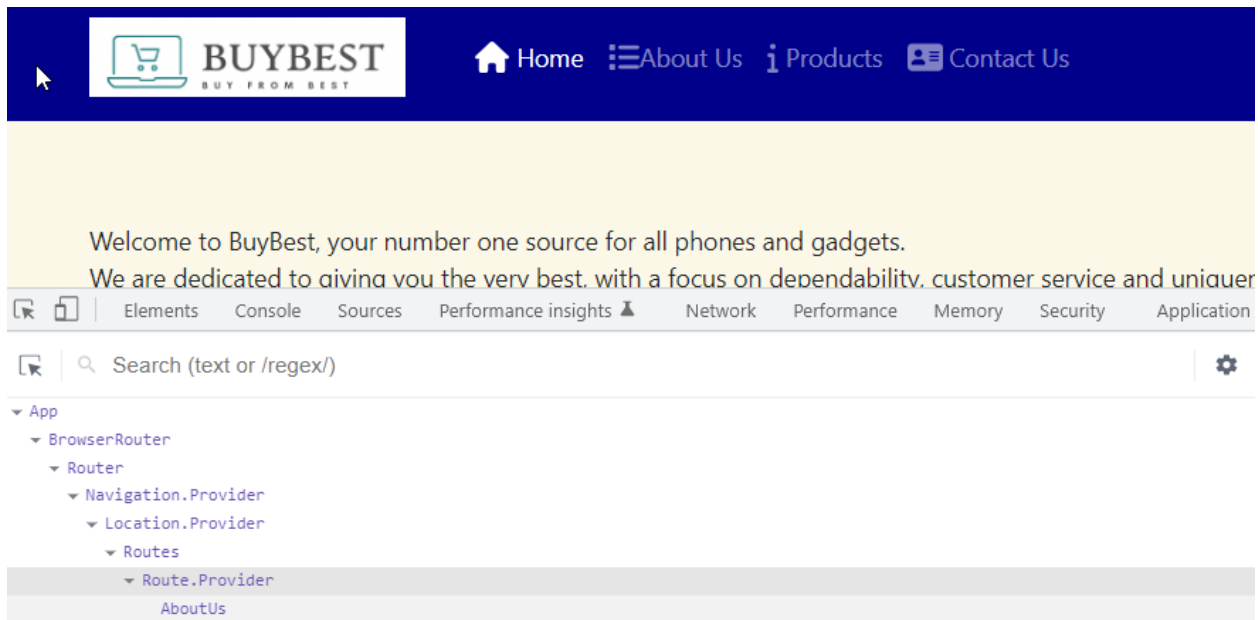
```

Expected Output

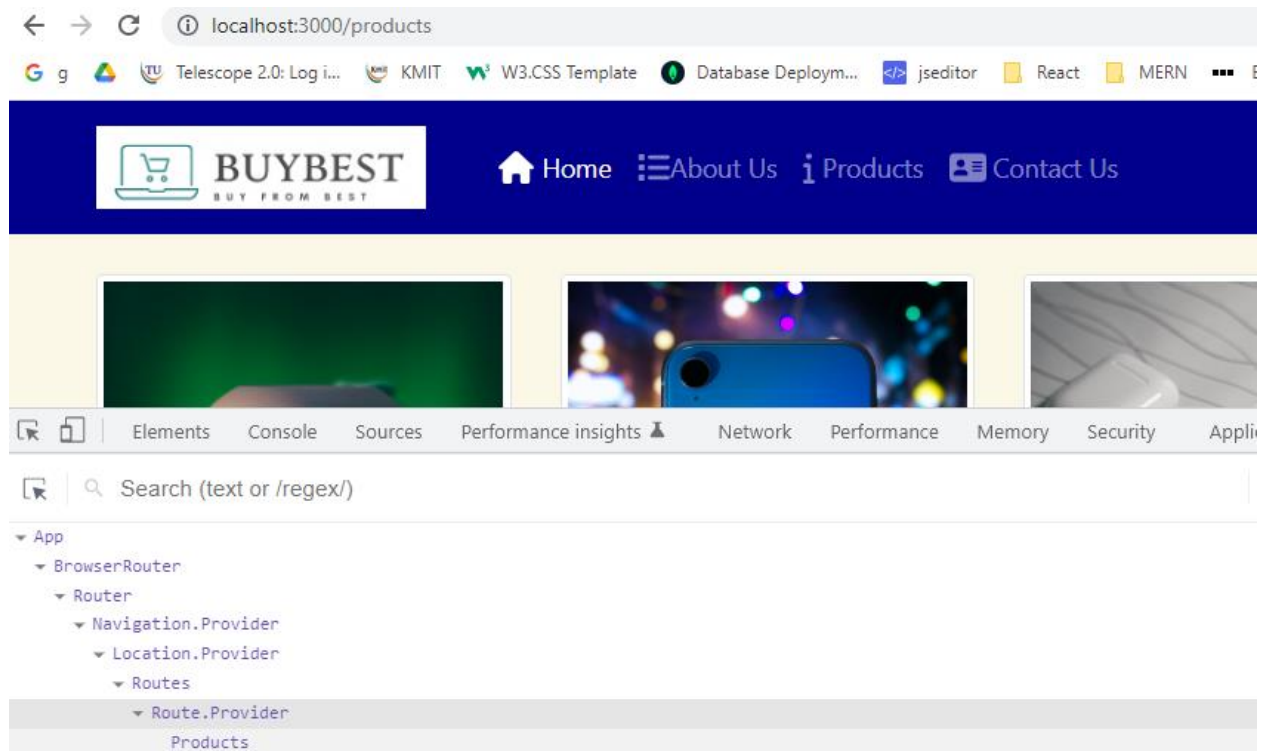
Home –



AboutUs



Products



Experiment 11

11. To the above site user should be able to login, using pre-defined logins. Session should be maintained using react hooks