

Company Employee Analytics Dashboard

Select by department

| | | |
|-----------------|------------------------|-------|
| Human Resources | Research & Development | Sales |
|-----------------|------------------------|-------|

count of employee

1480

Attrition count

238

Attrition rate

16.1%

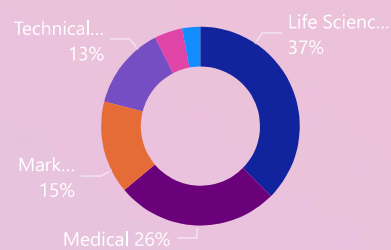
Average age of employees

37

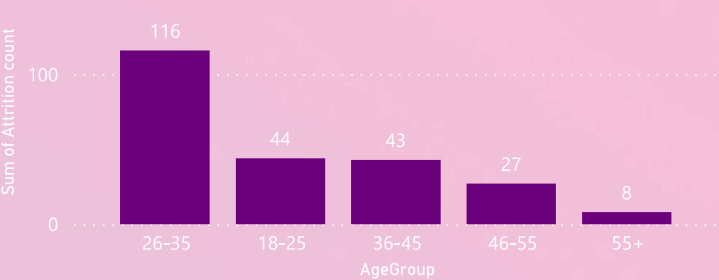
Average salary

6.5K

Attrition by education



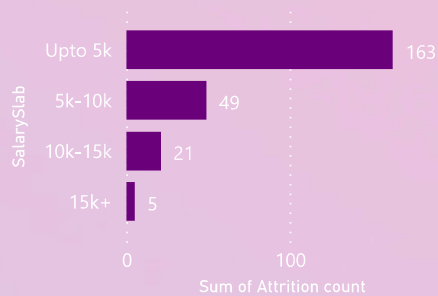
Attrition by age



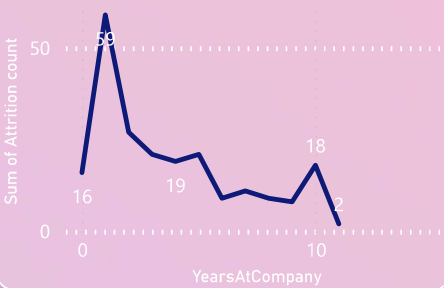
Attrition by age

| JobRole | 1 | 2 | 3 | 4 | Total |
|---------------------------|----|----|----|----|-------|
| Healthcare Representative | 2 | 2 | 1 | 4 | 9 |
| Human Resources | 5 | 2 | 3 | 2 | 12 |
| Laboratory Technician | 20 | 8 | 21 | 13 | 62 |
| Manager | 1 | 2 | 1 | 1 | 5 |
| Manufacturing Director | 2 | 2 | 4 | 2 | 10 |
| Research Director | 0 | 1 | 1 | 0 | 2 |
| Total | 67 | 46 | 73 | 52 | 238 |

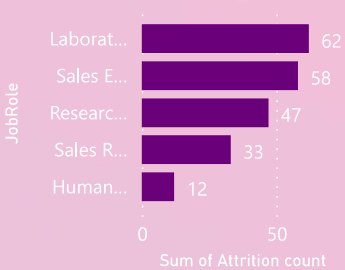
Attrition by age



Attrition by age



Attrition by age



Attrition by age

