

Hospital Performance Analysis Dashboard

Admission Date

01-01-2023

31-12-2023

Hospital

City Medical Center

General Hospital

Sunrise Healthcare

City

All

1000

Total patients

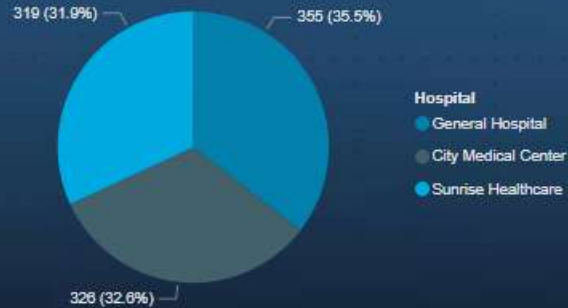
5

No of cities

30

Total doctors

Patients by hospital



Patients by city

Hospital City Medical Center General Hospital Sunrise Healthcare



Patients by Insurance cover



Hospital	Patients	Avg length of stay	Revisit Rate	Mortality Rate	Revenue
City Medical Center	39	14.62	23.1%	10.3%	4,20,417.81
General Hospital	161	15.66	11.2%	6.2%	16,45,385.31
Sunrise Healthcare	229	14.66	10.0%	4.4%	22,43,738.06
Total	429	15.03	11.7%	5.6%	43,09,541.18



Home

Trends

Rating

Finance

Patients by city tooltip



Hospital Performance Analysis Dashboard

Admission Date

01-01-2023

31-12-2023

Hospital

City Medical Center

General Hospital

Sunrise Healthcare

City

All

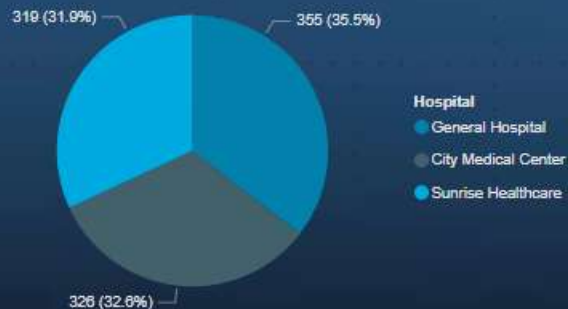
1000

Total patients

5

No of cities

Patients by hospital



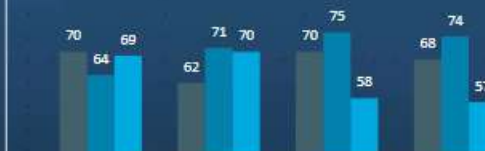
Patients by Insurance cover



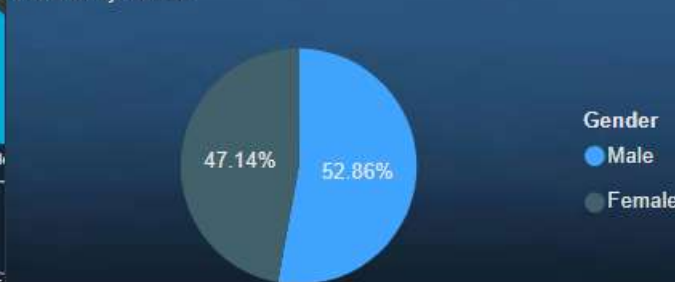
Patients by city

Hospital

City Medical Center General Hospital Sunrise Healthcare



Patients by Gender



Hospital

City Medical Center

General Hospital

Sunrise Healthcare

Total

Los Angeles

City

City Medical Center

Hospital

70

Count of Patients

1
1
6
8

Hospital Performance Analysis Dashboard

Admission Date

01-01-2023

31-12-2023

Patients admitted



Length of stay



Revisit rate



15.2
Avg Stay length

135
Revisits

79
Hospital infection

52
Deaths

13.5%
Revisit rate

5.2%
Mortality Rate

Hospital

City Medical Center

General Hospital

Sunrise Healthcare

City

All

Hospital Performance Analysis Dashboard

City

Hospital

Admission Date

All

City Medical Center

General Hospital

Sunrise Healthcare

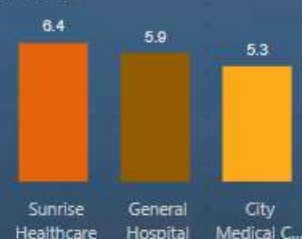
01-01-2023

31-12-2023

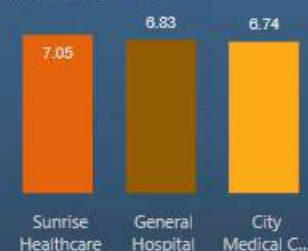
Doctor Communication



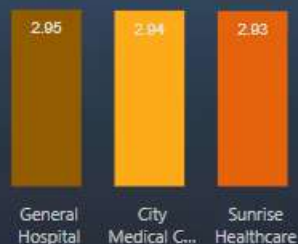
Overall Score



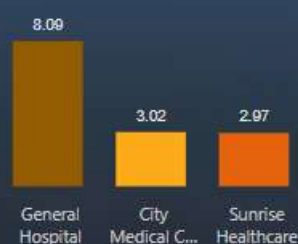
Satisfaction Score



Doctor Communication



Pain management rating

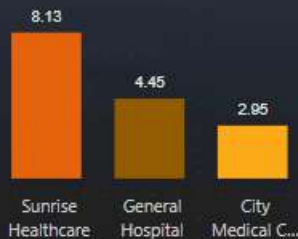


Satisfaction Score vs Bill Amount

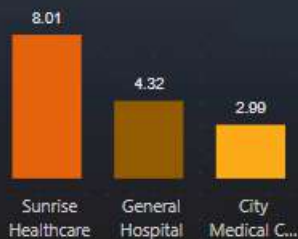
TreatmentType Medication Observation Surgery Therapy



Staff behavior



Cleanliness Score



Hospital Performance Analysis Dashboard

10.1M

Sum of TotalBill

Admission Date

01-01-2023

31-12-2023

Hospital

City Medical Center

General Hospital

Sunrise Healthcare

City

All

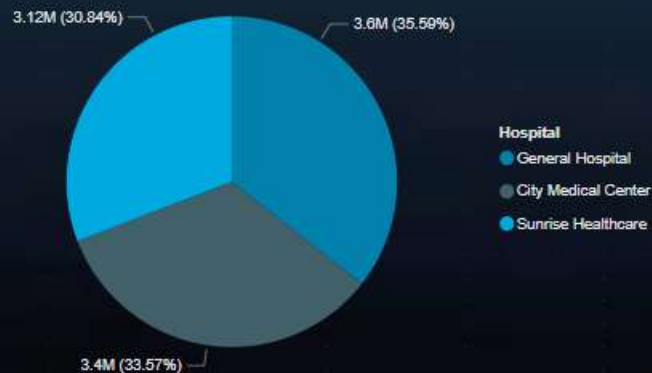
Revenue



Revenue From Insurance



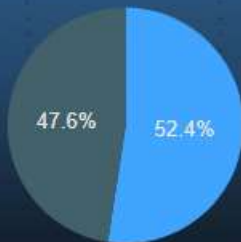
Revenue by hospital



Satisfaction Score vs Bill Amount



Patients by Gender



Gender

Male

Female

Chicago
City

City Medical Center
Hospital

1000
Count of Patients