

CAR SALES DASHBOARD | OVERVIEW

Sales Insight

Menu

Overview

Details

Filters

Body Style

All

Dealer\_Name

All

Transmission

All

Engine

All

YTD Total Sales

\$70.8M 23.59%

\$371.2M

MTD Total Sales : \$54.28M

YTD Avg Price

(\$0.22K) -0.79%

\$28.0K

MTD Avg Price : \$28.26K

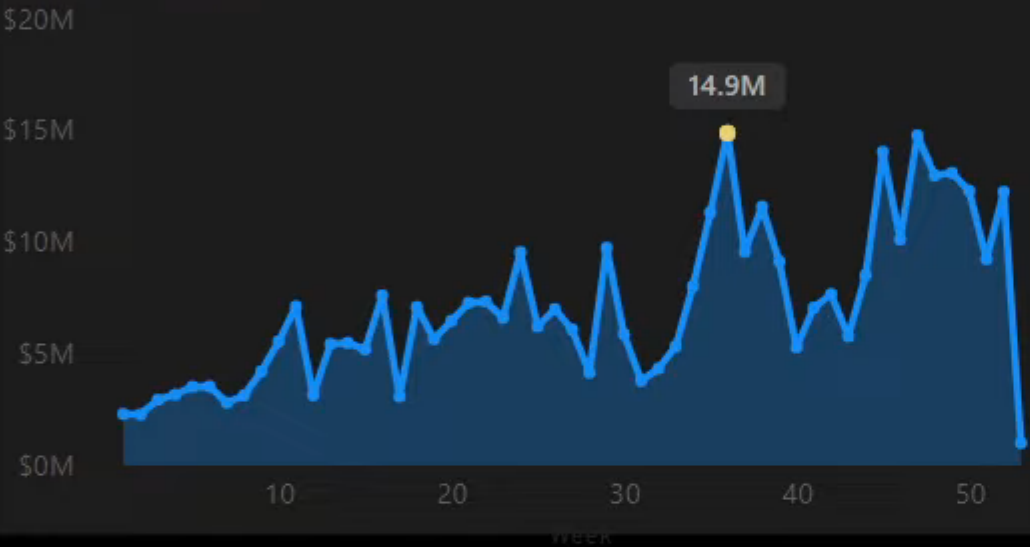
YTD Cars Sold

2.62K 19.73%

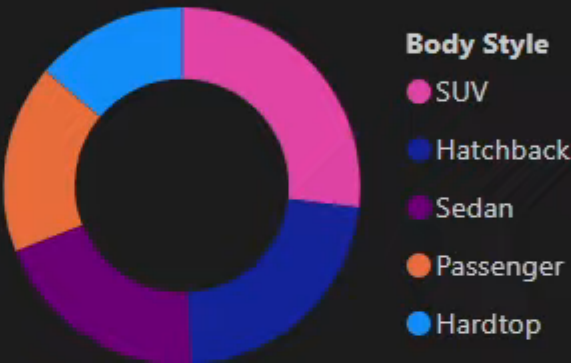
13.3K

MTD Cars Sold : \$1.92K

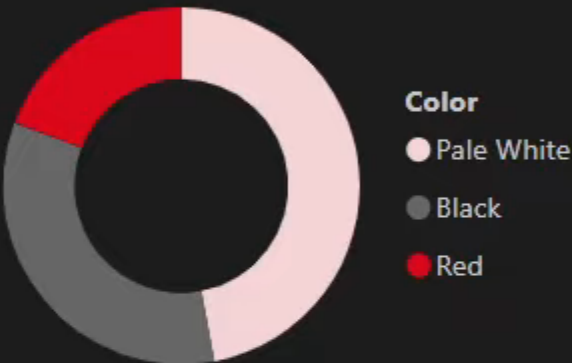
YTD Sales Weekly Trend



YTD Total Sales by Body Style



YTD Total Sales by Color



YTD Cars Sold by Dealer\_Region



Company wise Sales Trend

Company	YTD Avg Price	YTD Cars Sold	YTD Total Sales	%GT YTD Total Sales
Acura	\$24.9K	376.0	\$9.3M	2.52%
Audi	\$22.2K	259.0	\$5.8M	1.55%
BMW	\$25.7K	445.0	\$11.4M	3.08%
Buick	\$32.2K	243.0	\$7.8M	2.11%
Cadillac	\$42.2K	363.0	\$15.3M	4.13%
Chevrolet	\$26.0K	1043.0	\$27.1M	7.30%
Chrysler	\$25.9K	618.0	\$16.0M	4.31%
Dodge	\$26.4K	949.0	\$25.0M	6.74%