

Credit Card Transaction Report

Count of Revenue by Gender



Week_Start_Date

All

55M

Sum of Revenue

Count of Client_Num by Qtr

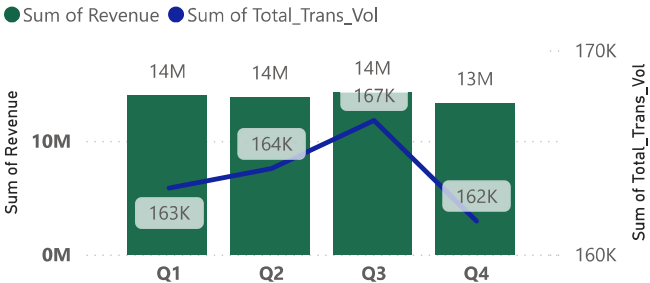


Count of Revenue by IncomeGroup

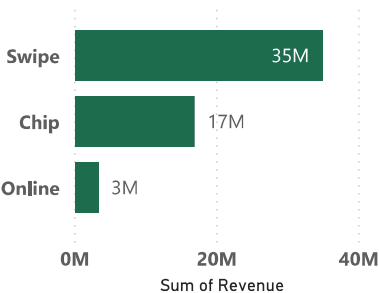


Card_Category	Sum of Revenue	Sum of Total_Trans_Amt	Sum of Interest_Earned
Blue	46139398	36957875	6495887
Silver	5586332	4586746	812081
Gold	2454072	2024078	373784
Platinum	1135608	953314	161629
Total	55315410	44522013	7843382

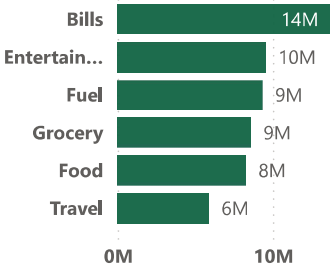
Sum of Revenue and Sum of Total_Trans_Vol by Qtr



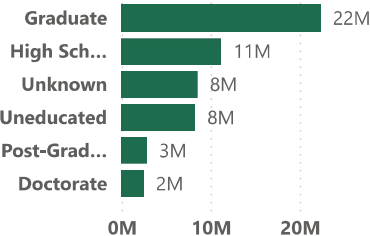
Sum of Revenue by Use Chip



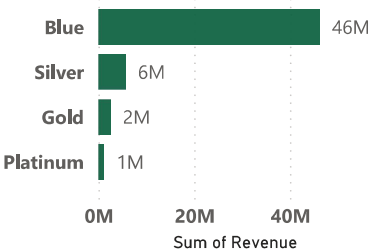
Sum of Revenue by Exp Type



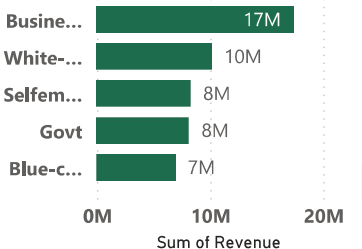
Sum of Revenue by Education_Level



Sum of Revenue by Card_Category




Sum of Revenue by Customer_Job



Credit Card Customer Report

Count of Revenue by Gender



Week_Start_Date

All

55M

Sum of Revenue

7.8M

Sum of Interest_Earned

45M

Sum of Total_Trans_Amt

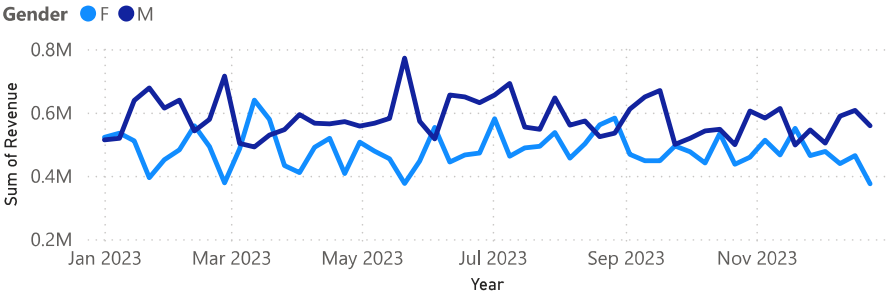
Count of Revenue by IncomeGroup

IncomeGroup ● Upper ● Low ● Mid ● High

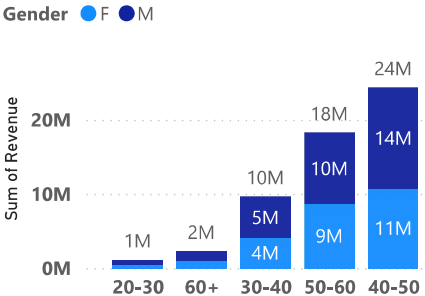


Education_Level	Sum of Revenue	Sum of Total_Trans_Amt	Sum of Interest_Earned
Graduate	22303585	17950350	3146139.5
High School	11119293	8934923	1601344.8
Unknown	8484891	6833975	1204730.8
Uneducated	8194019	6613428	1148356.4
Post-Graduate	2789829	2236345	400548.6
Total	55315410	44522013	7843382.2

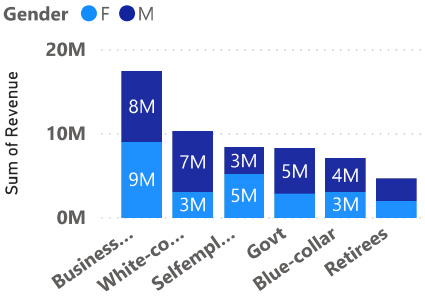
Sum of Revenue by Year, Quarter, Month, Day and Gender



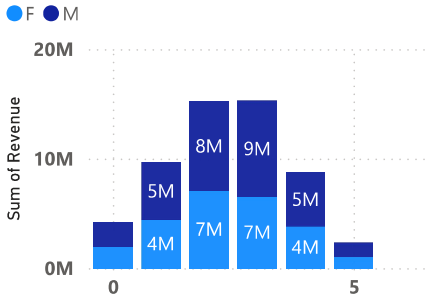
Sum of Revenue by AgeGroup and Gender



Sum of Revenue by Customer_Job and Gender



Sum of Revenue by Dependent_Count and Gender



Sum of Revenue by state_cd and Gender

