

Filter

Outlet Location Ty...

- ☐ Tier 1
- ☐ Tier 2
- ☐ Tier 3

Outlet Size

- ☐ High
- ☐ Medium
- ☐ Small

Item Type

- ☐ Baking Goods
- ☐ Breads
- ☐ Breakfast
- ☐ Canned
- ☐ Dairy
- ☐ Frozen Foods
- ☐ Fruits and Vegetables
- ☐ Hard Drinks
- ☐ Health and Hygiene
- ☐ Household
- ☐ Meat
- ☐ Others
- ☐ Seafood

\$1.20M

TOTAL SALES



3.9

AVERAGE RATING



\$141

AVERAGE SALES



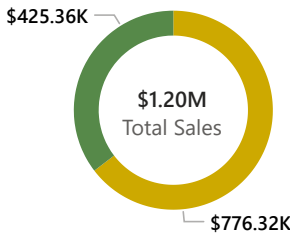
8523.0

NO. OF ITEMS



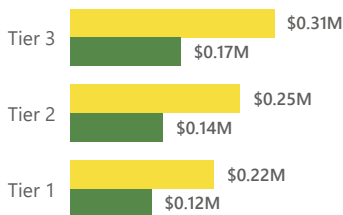
FAT CONTENT

Low Fat Regular

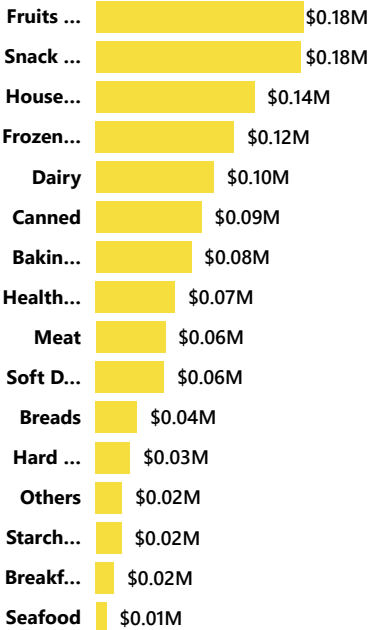


FAT BY OUTLET

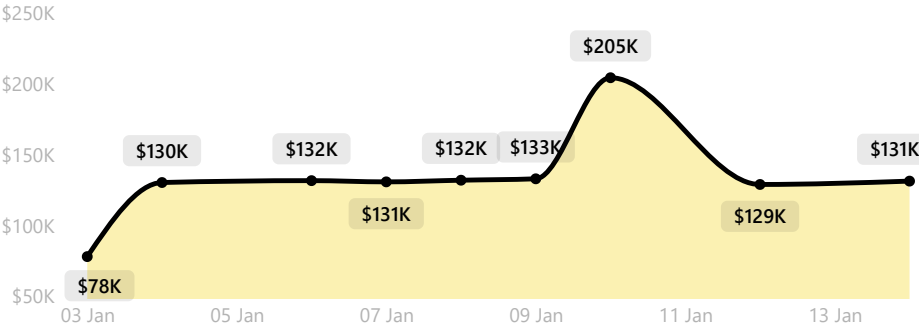
Low Fat Regular



Item Type

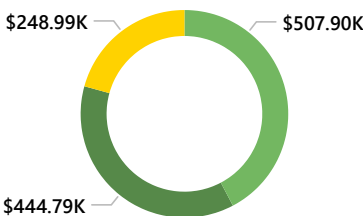


Outlet Establishment

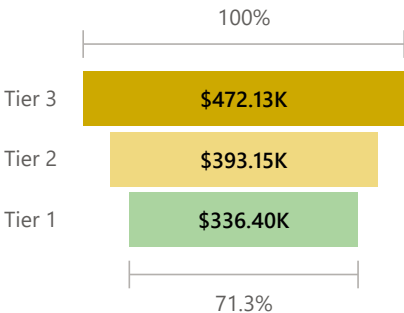


OUTLET SIZE

Medium Small High



OUTLET LOCATION



OUTLET TYPE

Outlet Type	Total Sales	NO. OF ITEMS	Avg Sales	Average Rating	Item Visibility
Grocery Store	\$151.94K	1083	\$140	3.9	0.10
Supermarket Type1	\$787.55K	5577	\$141	3.9	0.06
Supermarket Type2	\$131.48K	928	\$142	3.9	0.06
Supermarket Type3	\$130.71K	935	\$140	3.9	0.06