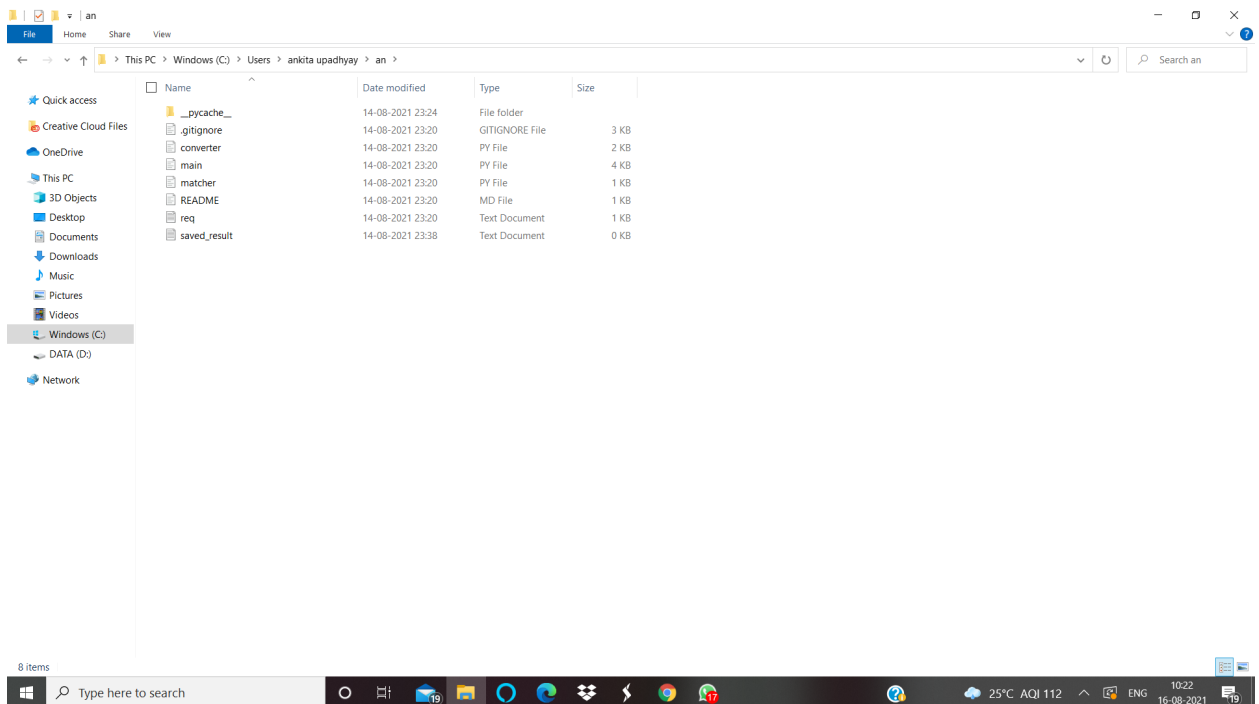


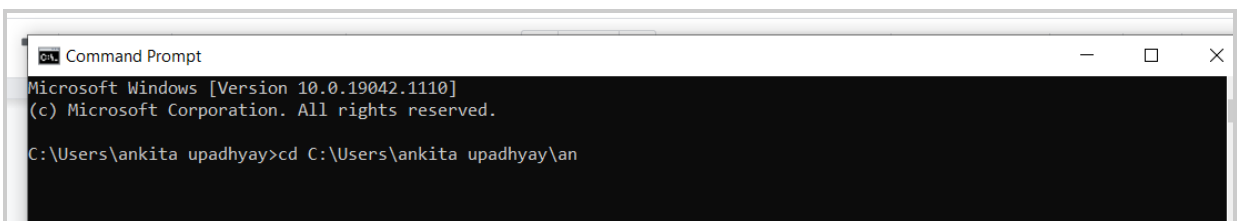
# Resume Keyword Extractor

## Instructions:

1. Open the zip folder and save it on your local PC and make sure you have python installed



2. Copy the file Location and open Command prompt and paste the following  
**cd filelocation**



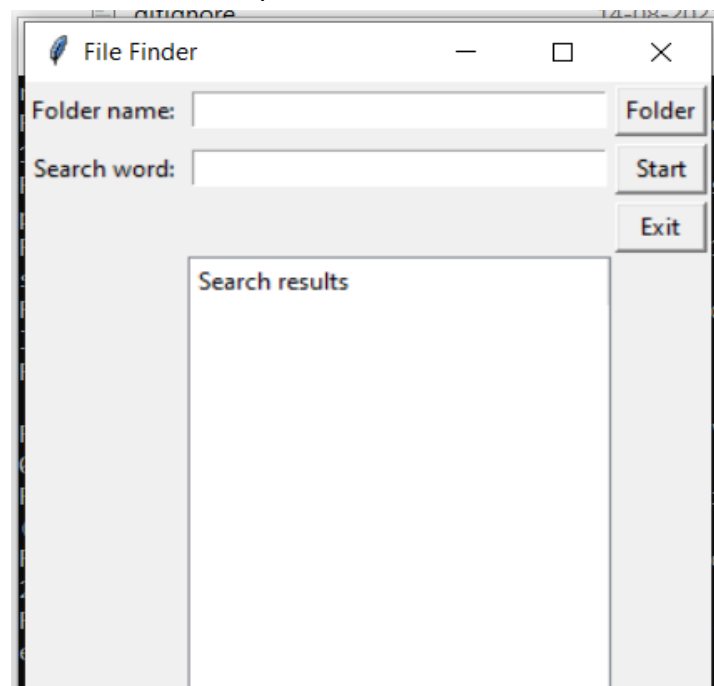
3. Press Enter
4. **pip install -r req.txt**

```
Command Prompt
C:\Users\ankita upadhyay\an>pip install -r req.txt
Requirement already satisfied: argcomplete==1.10.0 in c:\programdata\anaconda3\lib\site-packages (from -r req.txt (line 1)) (1.10.0)
Requirement already satisfied: beautifulsoup4==4.8.0 in c:\programdata\anaconda3\lib\site-packages (from -r req.txt (line 2)) (4.8.0)
Requirement already satisfied: chardet==3.0.4 in c:\programdata\anaconda3\lib\site-packages (from -r req.txt (line 3)) (3.0.4)
Requirement already satisfied: docx2txt==0.8 in c:\programdata\anaconda3\lib\site-packages (from -r req.txt (line 4)) (0.8)
Requirement already satisfied: EbookLib==0.17.1 in c:\programdata\anaconda3\lib\site-packages (from -r req.txt (line 5)) (0.17.1)
Requirement already satisfied: extract-msg==0.23.1 in c:\programdata\anaconda3\lib\site-packages (from -r req.txt (line 6)) (0.23.1)
Requirement already satisfied: IMAPClient==2.1.0 in c:\programdata\anaconda3\lib\site-packages (from -r req.txt (line 7)) (2.1.0)
Requirement already satisfied: lxml==4.6.3 in c:\programdata\anaconda3\lib\site-packages (from -r req.txt (line 8)) (4.6.3)
Requirement already satisfied: olefile==0.46 in c:\programdata\anaconda3\lib\site-packages (from -r req.txt (line 9)) (0.46)
Requirement already satisfied: pdfminer.six==20181108 in c:\programdata\anaconda3\lib\site-packages (from -r req.txt (line 10)) (20181108)
Requirement already satisfied: Pillow==8.3.1 in c:\users\ankita upadhyay\appdata\roaming\python\python38\site-packages (from -r req.txt (line 11)) (8.3.1)
Requirement already satisfied: pycryptodome==3.10.1 in c:\programdata\anaconda3\lib\site-packages (from -r req.txt (line 12)) (3.10.1)
Requirement already satisfied: python-pptx==0.6.18 in c:\programdata\anaconda3\lib\site-packages (from -r req.txt (line 13)) (0.6.18)
Requirement already satisfied: pytz==2021.1 in c:\users\ankita upadhyay\appdata\roaming\python\python38\site-packages (from -r req.txt (line 14)) (2021.1)
```

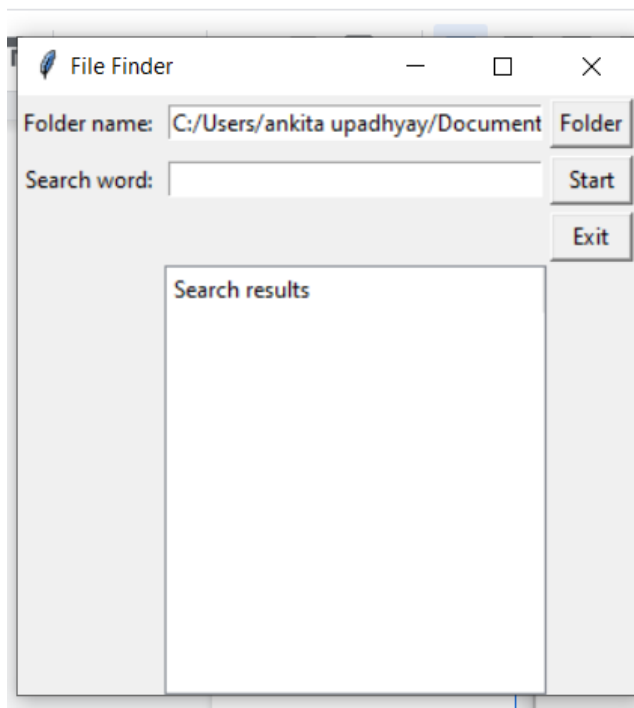
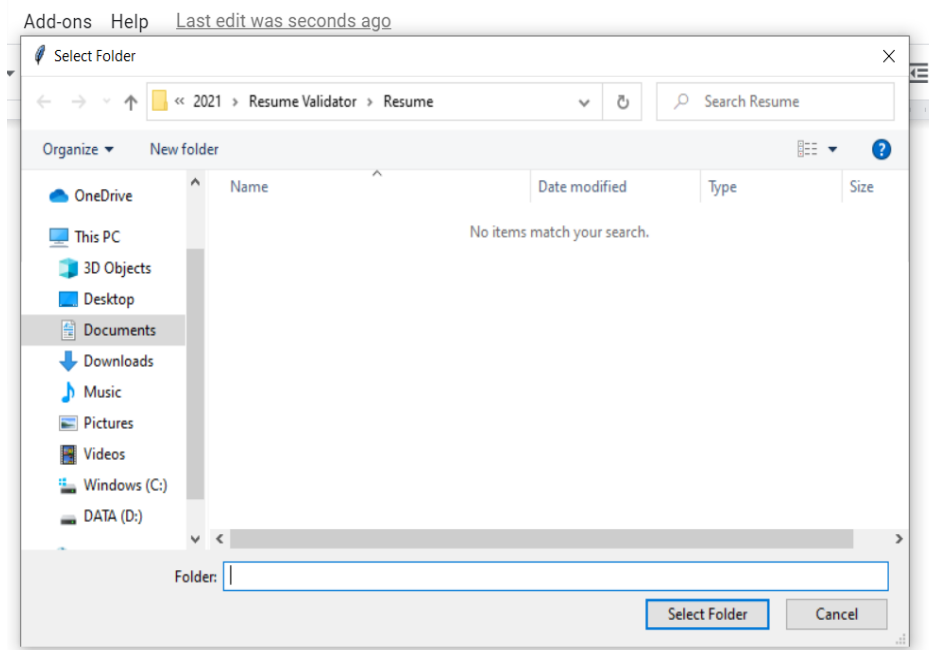
##### 5. python main.py

```
C:\Users\ankita upadhyay\an>python main.py
Hello
```

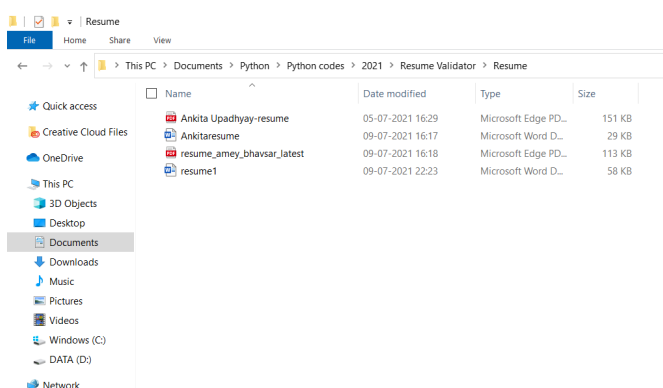
##### 6. A GUI Screen will open



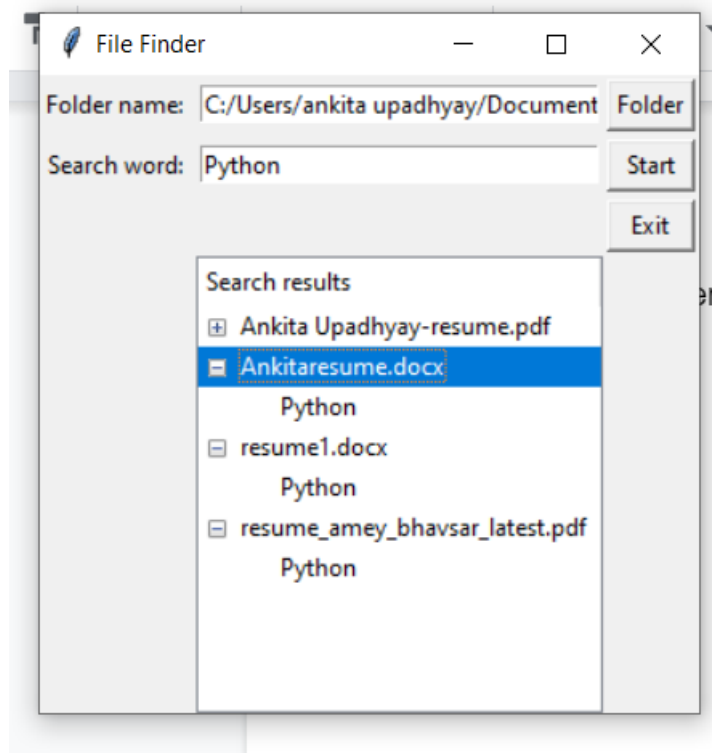
##### 7. Select the file directory by clicking on button folder



## 8. The Resume folder contains 4 Resumes



9. You can enter keyword and press Start



10. Exit

**Note:-** If you want to run this again start from Step 5 i.e `python main.py`