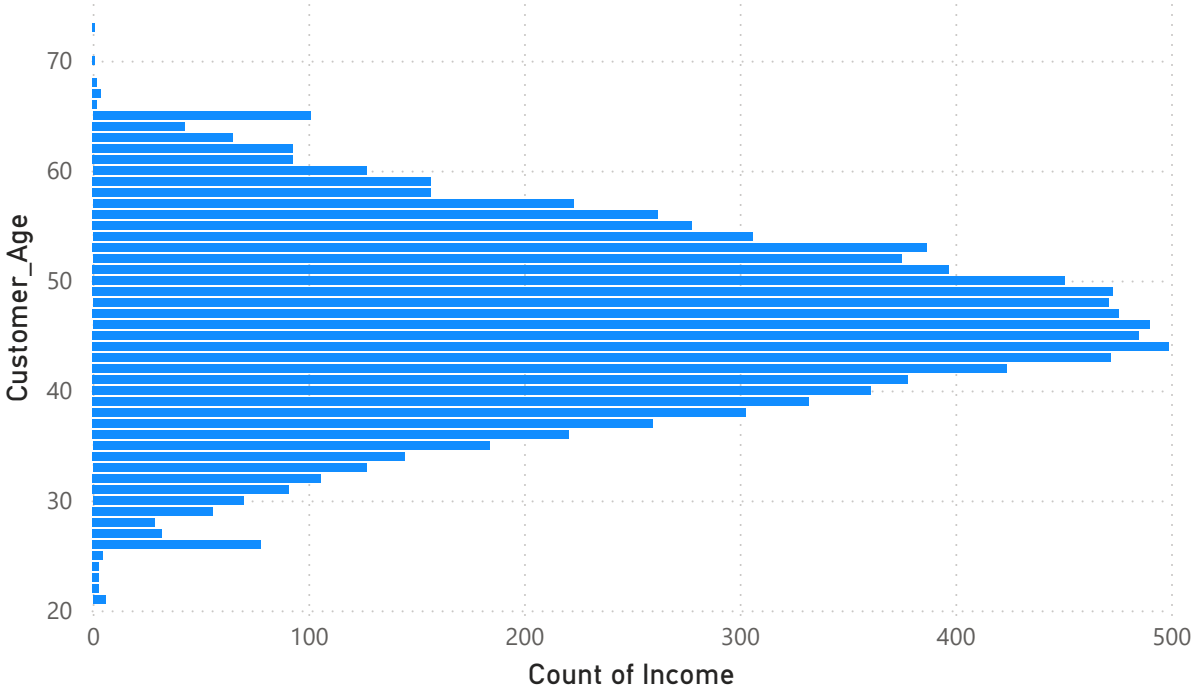
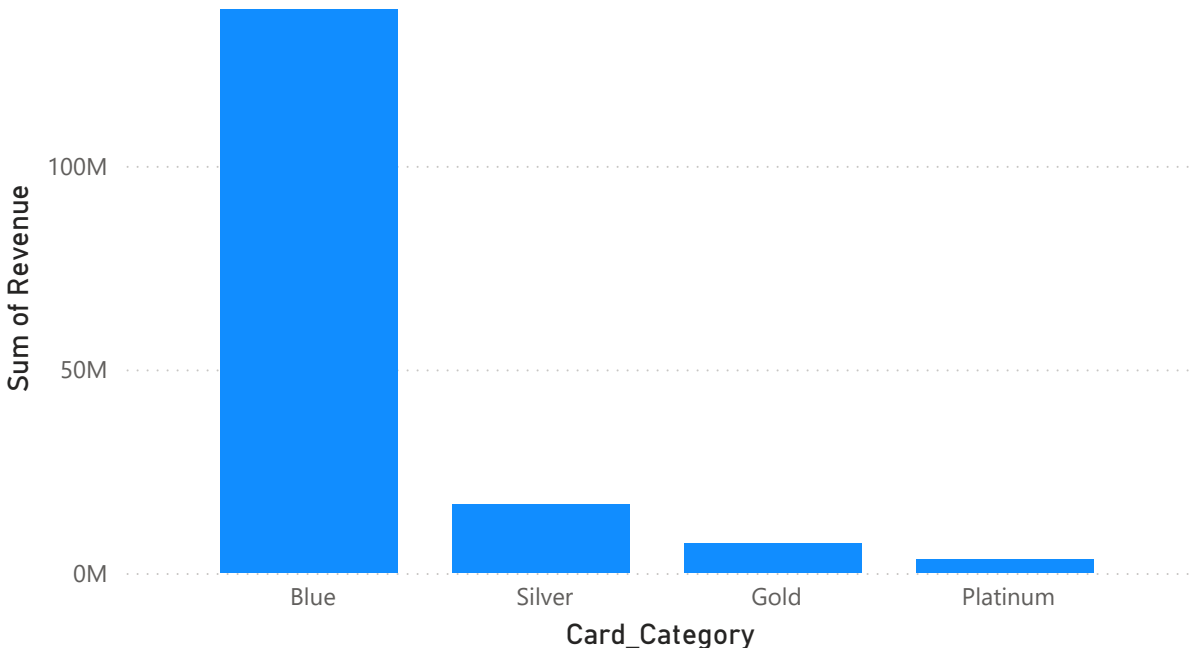


Count of Income by Customer\_Age



Sum of Revenue by Card\_Category



Week_Num	Week_Num2	Sum of Revenue	previous_week_revenue	current_week_revenue	wow_revenue
Week-11	11	3393842	2963461	3393842	14.52%
Week-44	44	3189190	2803893	3189190	13.74%
Week-31	31	3547955	3120820	3547955	13.69%
Week-27	27	3708884	3310636	3708884	12.03%
Week-21	21	3443609	3107583	3443609	10.81%
Week-42	42	3240615	2948922	3240615	9.89%
Week-3	3	3444749	3159266	3444749	9.04%
Week-18	18	3191222	2935324	3191222	8.72%
Week-33	33	3224222	3047854	3224222	5.79%
Week-6	6	3365235	3193734	3365235	5.37%
Week-15	15	3169455	3011531	3169455	5.24%
Week-22	22	3310308	3055555	3310308	5.06%
Total		165939147	3211317	2799403	-12.83%

# Credit Card Transaction Report

Week\_Start\_Date

All

Card_Category	Sum of Revenue	Sum of Total_Trans_Amt	Sum of Interest_Earned
Blue	138411110	110868161	1,94,86,843.62
Silver	16758997	13760238	24,36,243.84
Gold	7362216	6072234	11,21,352.48
Platinum	3406824	2859942	4,84,887.15
Total	165939147	133560575	2,35,29,327.09

166M

Revenue

134M



Amount

23.53M

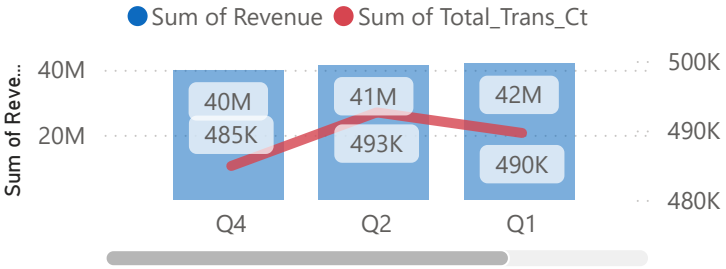
Interest

2M

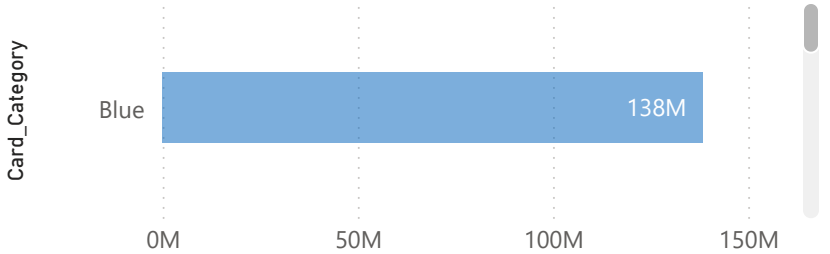
Transaction count



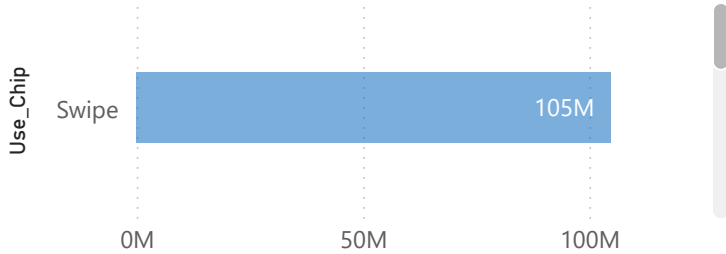
QTR Revenue and Total transactions



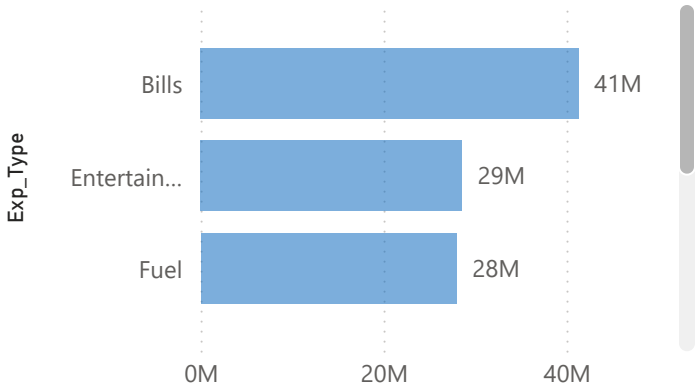
Sum of Revenue by Card\_Category



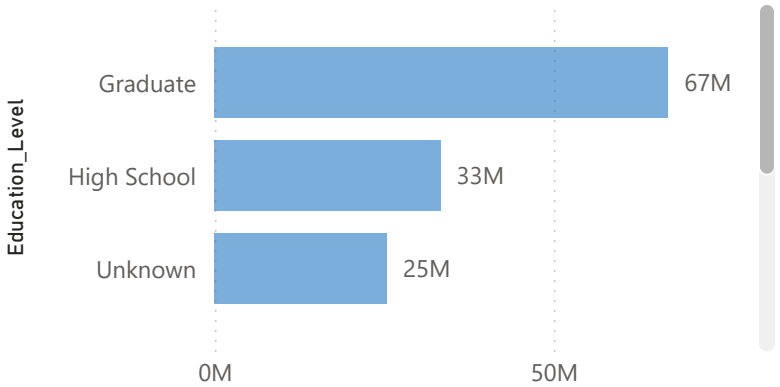
Sum of Revenue by Use\_Chip



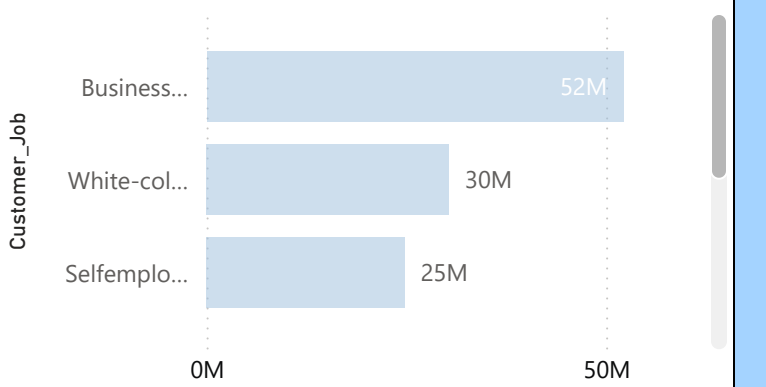
Sum of Revenue by Exp\_Type



Sum of Revenue by Education\_Level



Sum of Revenue by Customer\_Job



# Credit Card Transaction Report

Week\_Start\_Date  
All

Customer_Job	Sum of Revenue	Sum of Income	Sum of Interest_Earned
Businessman	52163497	186959919	76,18,170.93
White-collar	30343968	103930055	43,23,221.79
Selfemployeed	24785273	75313288	33,59,225.43
Govt	24335104	88773989	34,80,049.11
Bl...	20712836	72262158	28,58,481.71
Total	165939147	575914439	2,35,29,327.09

166M

Revenue

576M

Income

23.53M

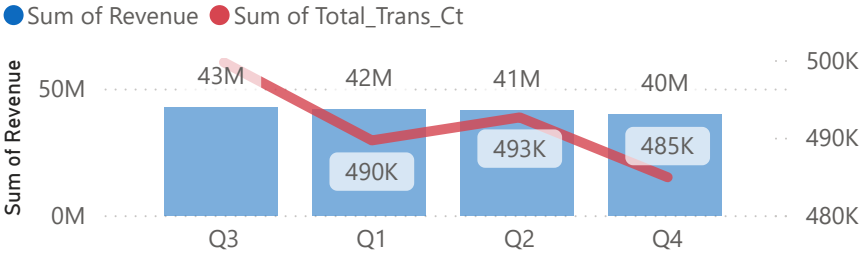
Interest

3.19


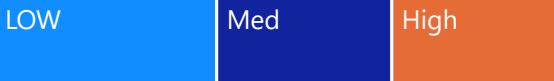

CSS



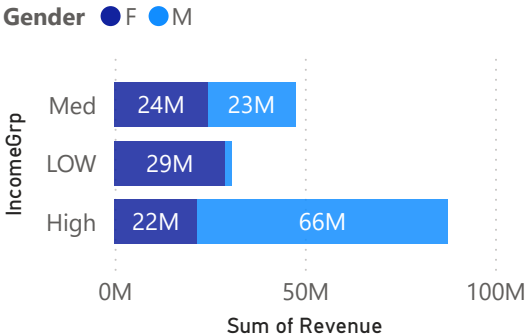
QTR Revenue and Total transactions



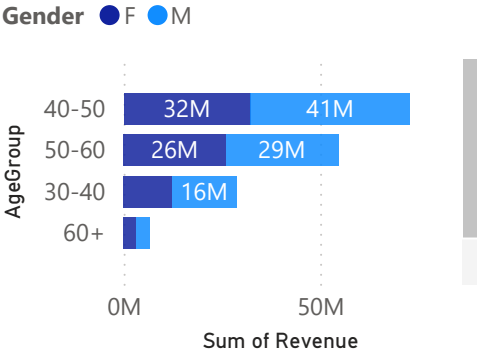
Sum of Revenue by Quarter, Month, Day and Gender



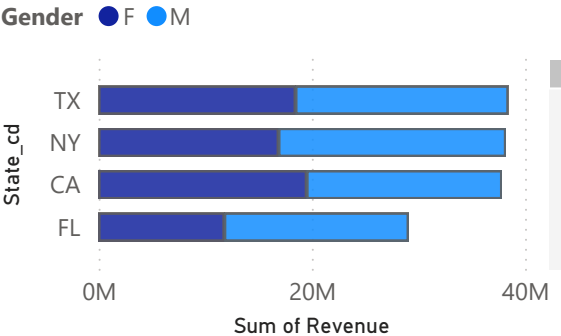
Sum of Revenue by IncomeGrp and Gender



Sum of Revenue by AgeGroup and Gender



Sum of Revenue by State\_cd and Gender



Sum of Revenue by Customer\_Job and Gender

