



Mobile sales
dashboard



Mobile Model

All

Payment Method

All

Brand

All

MTD Report

Same period
last year

Month

January

February

March

April

May

June

July

August

Septe...

Total_Sales

769M



Total_Quantity

19K



Transactions

4K



Average_price

40.11K

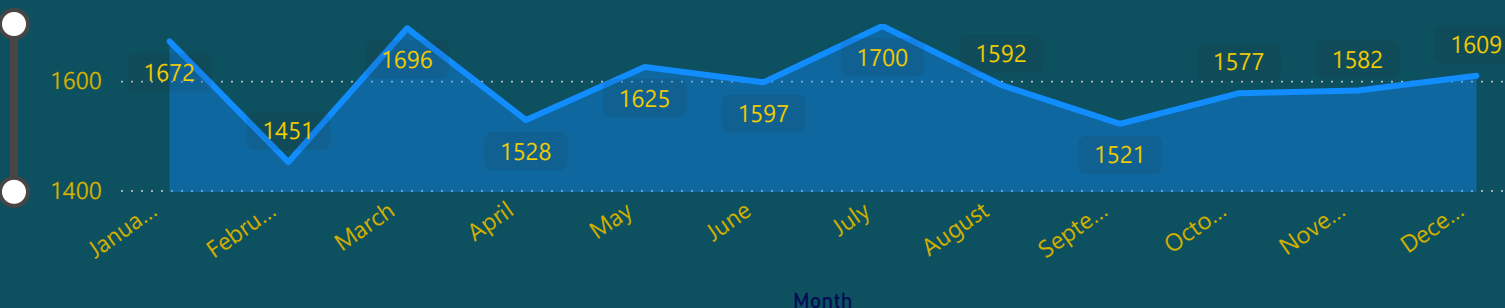


Total_Sales by City

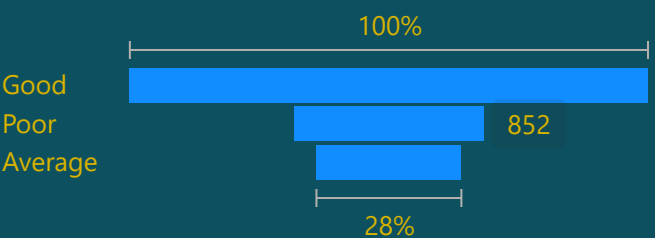


Brand	Total_Sales	Transactions	Tot
Apple	161615730	783	
OnePlus	153719439	768	
Samsung	160038055	775	
Vivo	150078428	766	
Xiaomi	143753337	743	
Total	769204988	3835	

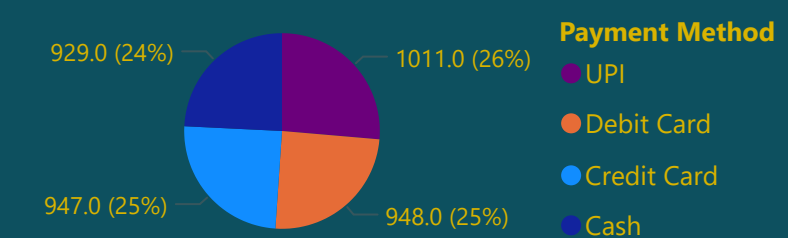
Total_Quantity by Month



Count of Customer Ratings by Rating_Status



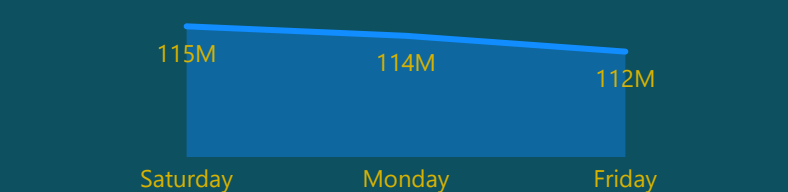
Transactions by Payment Method



Total_Sales by Mobile Model



Total_Sales by Day Name





Mobile sales dashboard



Mobile Model

All

Payment Method

All

Year, Quarter, Month, Day

All

Dashborad

Same period last year

Month

January

February

March

April

May

June

July

August

Septe...

Total_Sales

68M



Total_Quantity

2K



Transactions

331

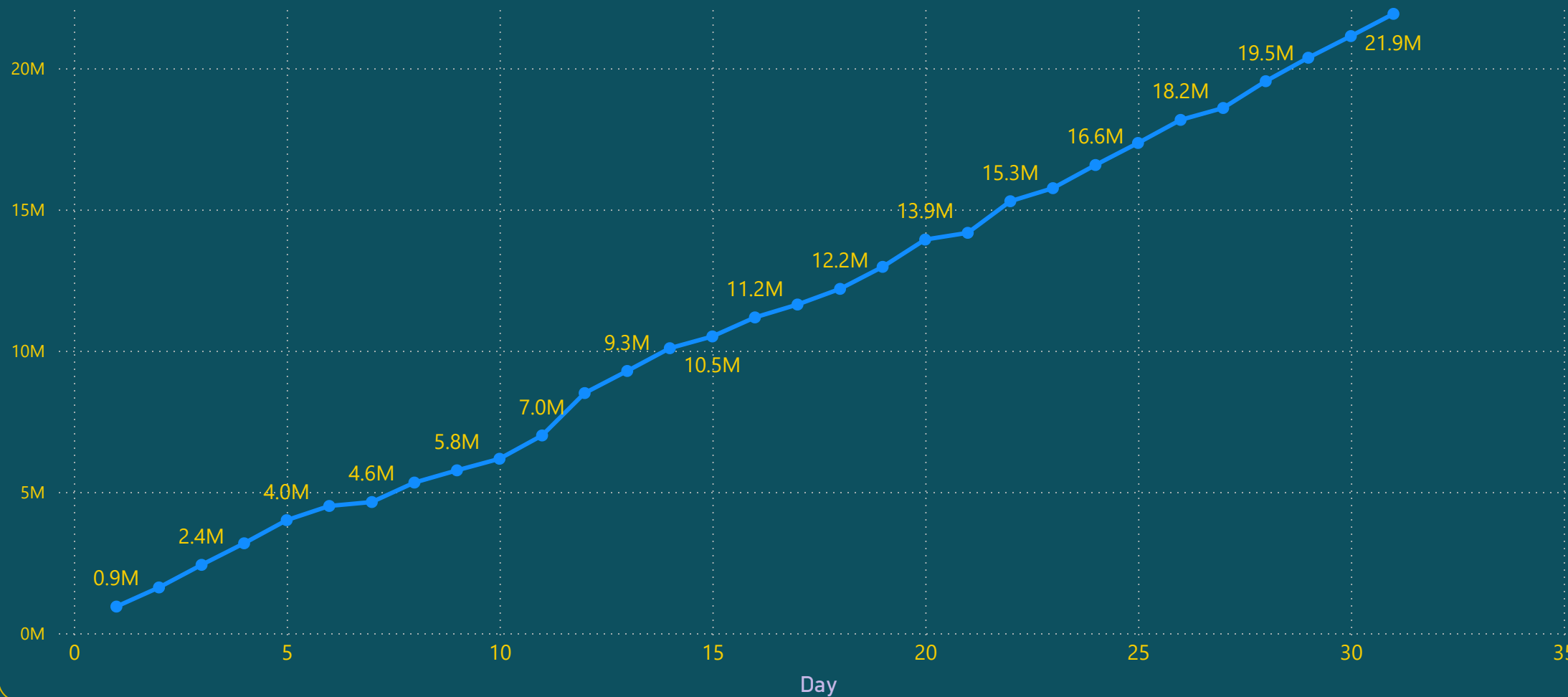


Average_price

41.32K



MTD by Day





Mobile sales dashboard



Mobile Model

All

Payment Method

All

Year, Quarter, Month, Day

All

Dashborad

MTD Report

Month

January

February

March

April

May

June

July

August

Septe...

Total_Sales

769M



Total_Quantity

19K



Transactions

4K



Average_price

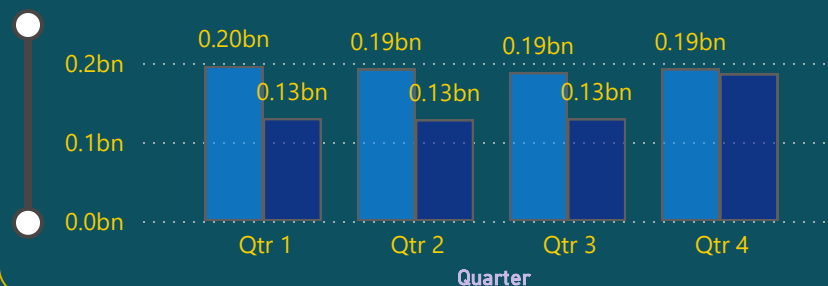
40.11K



Year	Quarter	Total Sales	Same period last year
2021	Qtr 4	58815520	
2022	Qtr 1	66946186	
2022	Qtr 2	63949060	
2022	Qtr 3	66594369	
2022	Qtr 4	64500226	5,88,15,520.38
2023	Qtr 1	62889301	6,69,46,186.07
2023	Qtr 2	64392563	6,39,49,060.03
2023	Qtr 3	62957202	6,65,94,368.64
2023	Qtr 4	63075154	6,45,00,225.52
2024	Qtr 1	66187436	6,28,89,300.56
2024	Qtr 2	64058249	6,43,92,562.93
2024	Qtr 3	58557474	6,29,57,201.97
2024	Qtr 4	6282249	6,30,75,153.57
Total		769204988	57,41,19,579.67


Total_Sales and Same period last year by Quarter

Total_Sales Same period last year



Total_Sales and Same period last year by Year

Total_Sales Same period last year



Total_Sales and Same period last year by Month

Total_Sales Same period last year

