

Credit Card Transaction Report

Revenue

57M

Total Interest

8M



Amount

46M

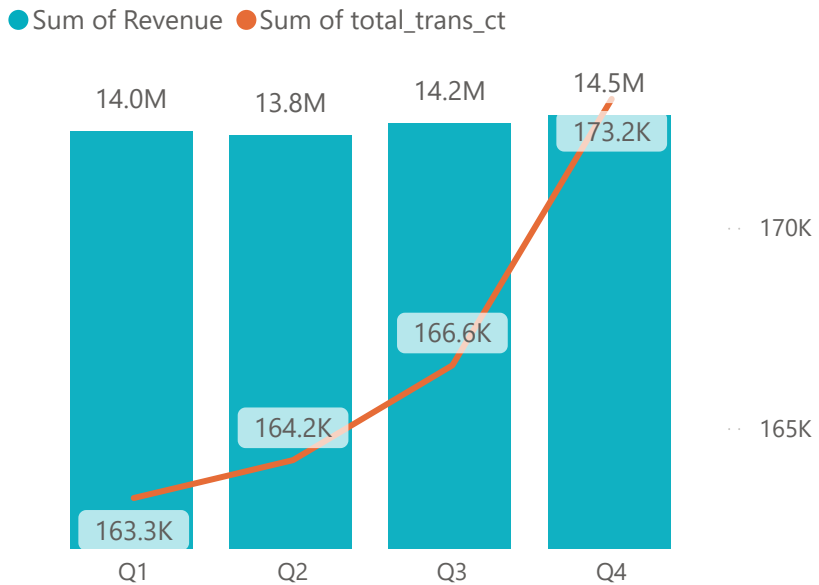
Count

667K

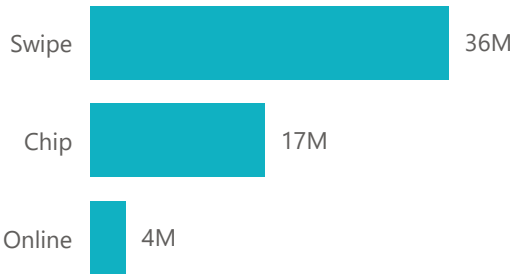
card_category	Sum of Revenue	Sum of total_trans_amt	Sum of interest_earned
Blue	4,71,88,611.62	37840749	6614173
Gold	25,33,682.16	2091362	384755
Platinum	11,35,608.05	953314	161629
Silver	56,59,108.98	4647596	821923
Total	5,65,17,010.81	45533021	7982480



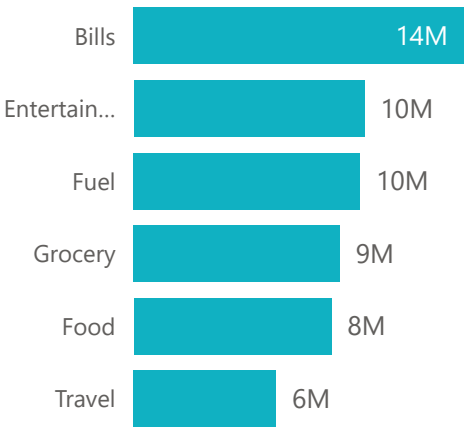
QTR Revenue and total trans count



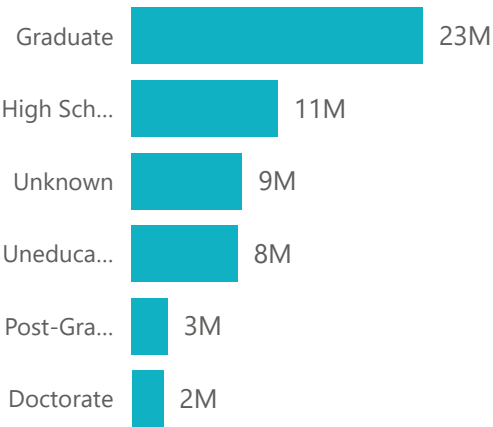
Revenue by Use Chip



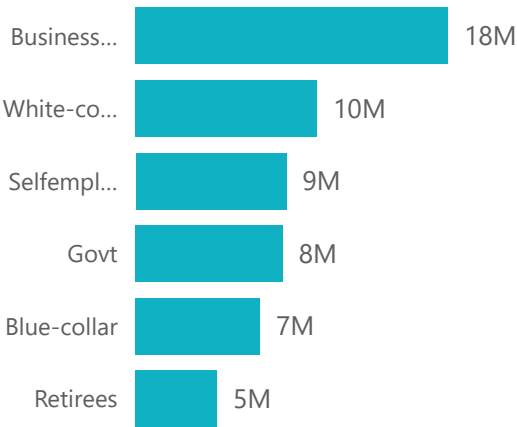
Revenue by Expenditure Type



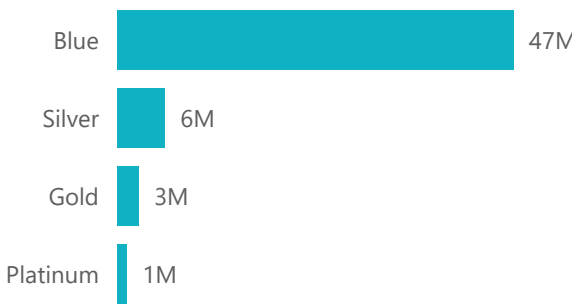
Revenue by Level



Revenue by Customer Job



Revenue by Card Category



Credit Card Transaction Report

Revenue

57M

Total Interest

8M

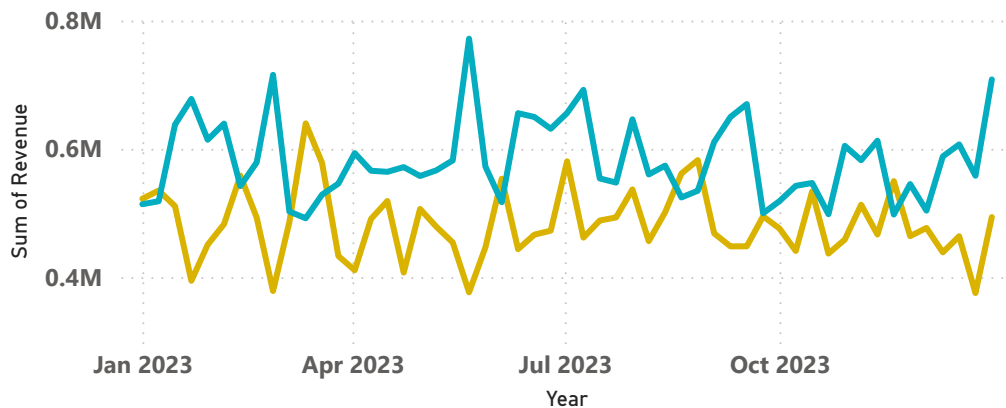
Income

588M

CSS

3.19

Revenue by Week

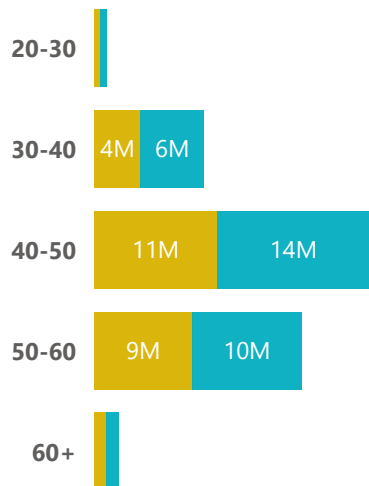


Q4 Q3 Q2 Q1

week_start_date

All

Revenue by Age Group



M

30.93M

F

25.59M

Gold

Silver

Blue

Platinum

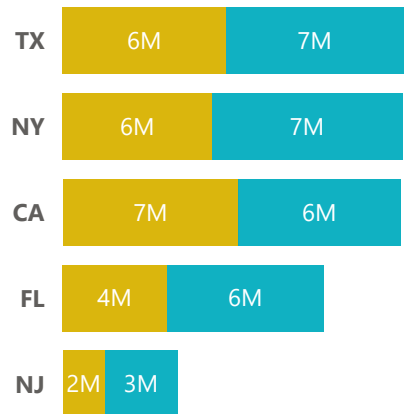
Swipe

Online

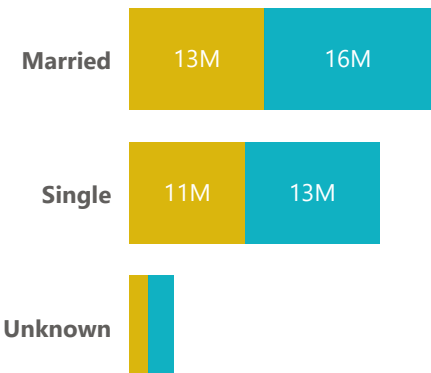
Chip

customer_job	Sum of Revenue	Sum of income	Sum of interest_earned
Blue-collar	70,40,606.42	73516911	967751
Businessman	1,76,97,472.01	190350431	2584604
Govt	83,35,533.84	90834727	1182231
Retirees	46,17,448.22	49619308	641692
Selfemployeed	85,42,826.40	77659931	1141510
White-collar	1,02,83,123.92	105618475	1464691
Total	5,65,17,010.81	587599783	7982480

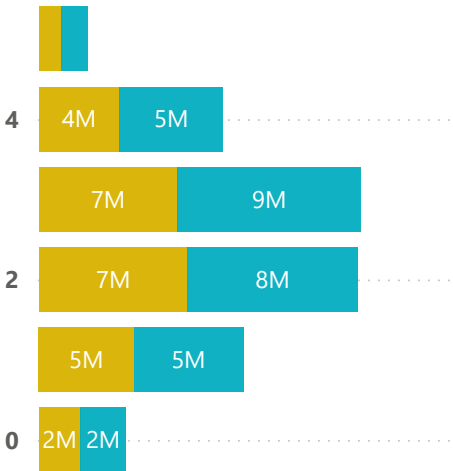
Top 5 States



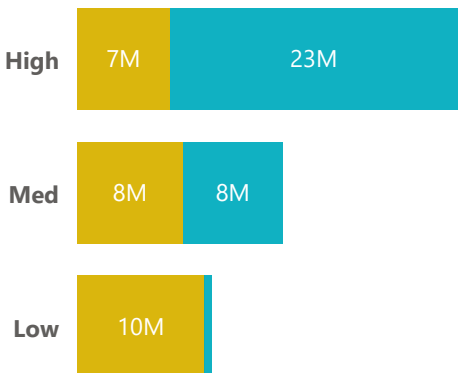
Revenue by Marital Status



Revenue by Dependent Count



Revenue by Income Group



Revenue by Education level

