

# Credit Card Customer Report

55M

Revenue

45M

Trans Amt

576M

Income

3.19

CSS

Q4

Q3

Q2

Q1

Week\_Start\_Date

All

M

30M

F

25M

Medum

Low

High

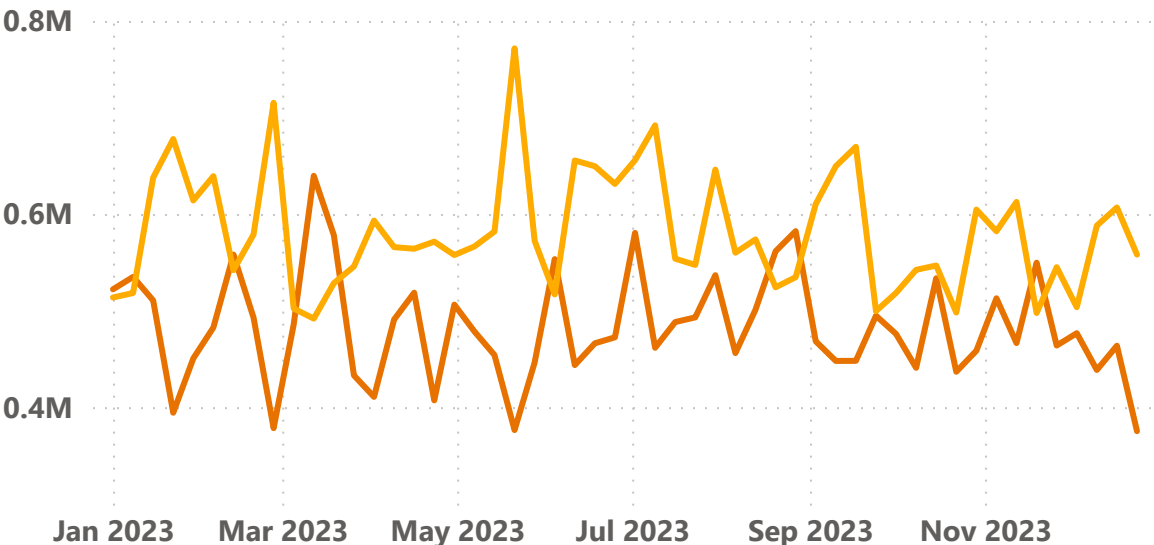
Silver

Blue

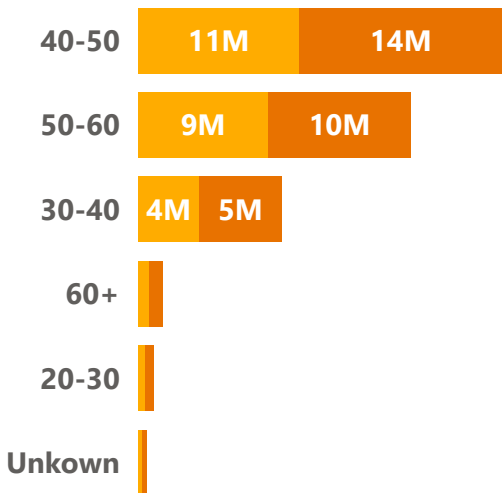
Gold

Platinum

Revenue by Week

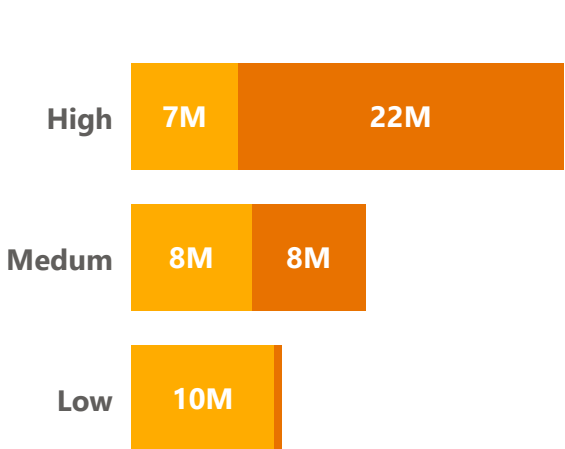


Revenue by Age\_Group

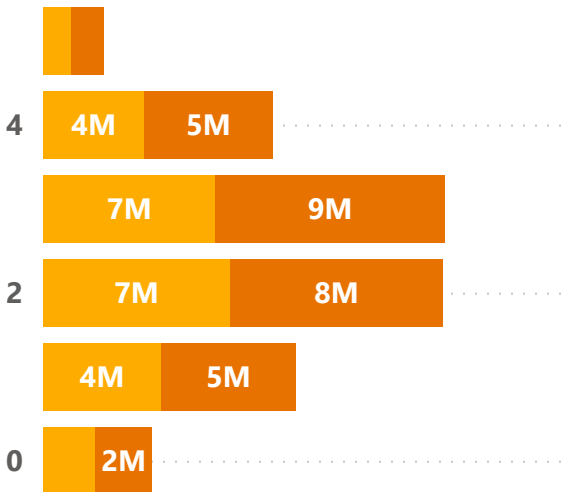


Education_Level	Total Revenue	Interest_Earned	Income
Graduate	22303585	3146139.51	232554596
High School	11119293	1601344.78	116063274
Unknown	8484891	1204730.77	87931444
Uneducated	8194019	1148356.36	85072050
Post-Graduate	2789829	400548.63	29226590
Doctorate	2423794	342262.18	25066485
Total	55315410	7843382.23	575914439

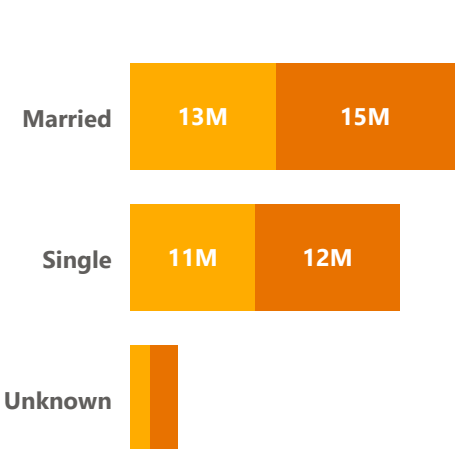
Revenue by Income\_Group



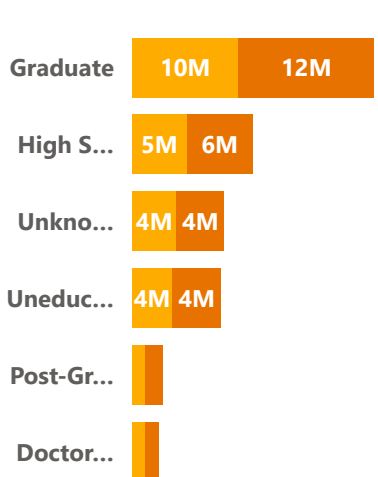
Revenue by Dependent\_Count



Revenue by Marital\_Status



Revenue by Education\_Level



Top 5 Revenue state\_cd

