

# Credit Card Transaction Report

Week\_Start\_Date

All

Revenue

55M

Trans. Amt

45M

Interest

8M

Trans. Count

656K

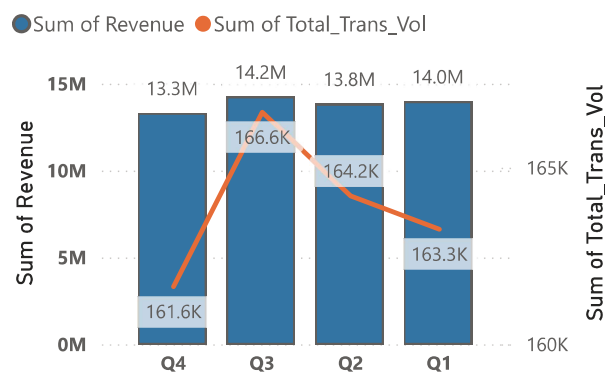
Q4

Q3

Q2

Q1

## QTR Revenue and Total Trans count



F

M

Silver

Blue

Gold

Platinum

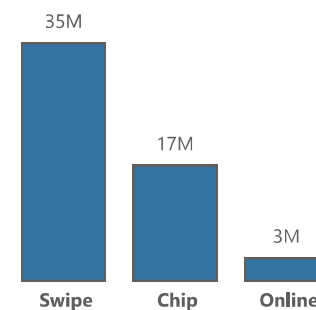
Medium

Low

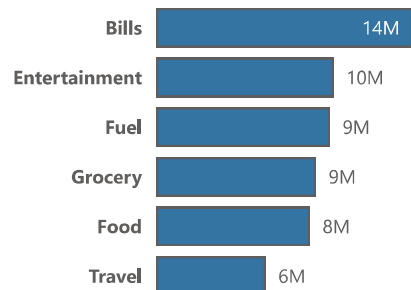
High

Card_Category	Sum of Revenue	Sum of Total_Trans_Amt	Sum of Interest_Earned
Blue	46139398	36957875	6495888
Silver	5586332	4586746	812081
Gold	2454072	2024078	373784
Platinum	1135608	953314	161629
Total	55315410	44522013	7843382

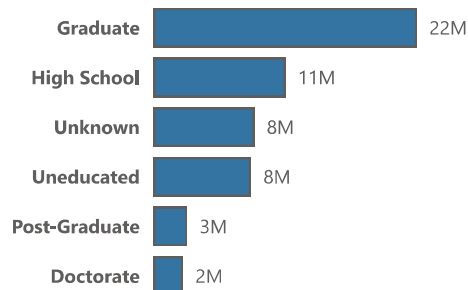
## Revenue by Card Chip



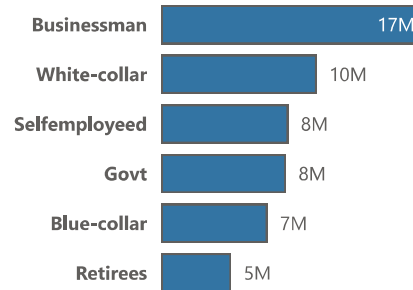
## Revenue by Expenditure Type



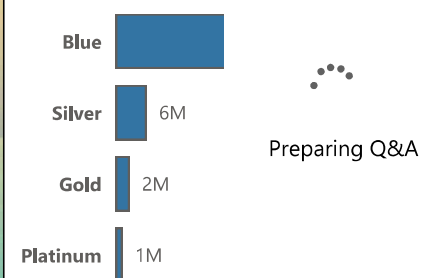
## Revenue by Education\_Level



## Revenue by Customer\_Job



## Revenue by C



Preparing Q&A