

Axon Sales Dashboard

Territory

APAC

Europe

Japan

USA

9.6M

Total Sales

122

Total Customers

38

No of classic cars

3.8M

Sum of Profit

3.8

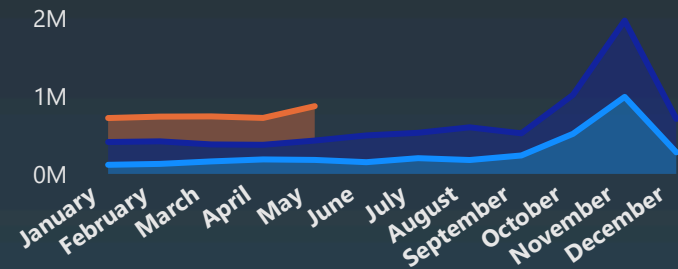
Average of Delivery days

Sales by ProductLine



Monthly sales by YoY

Year ● 2003 ● 2004 ● 2005



Product Type

- ☐ Classic Cars
- ☐ Motorcycles
- ☐ Planes
- ☐ Ships
- ☐ Trains
- ☐ Trucks and Buses

Sales And Profit by city



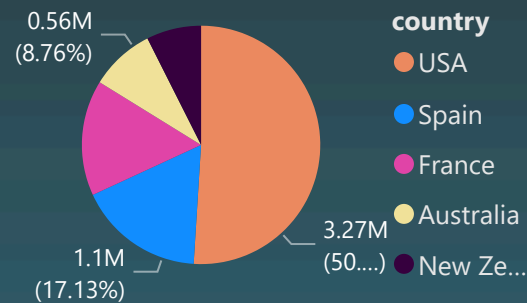
Total Customers by country



Sales by Product name




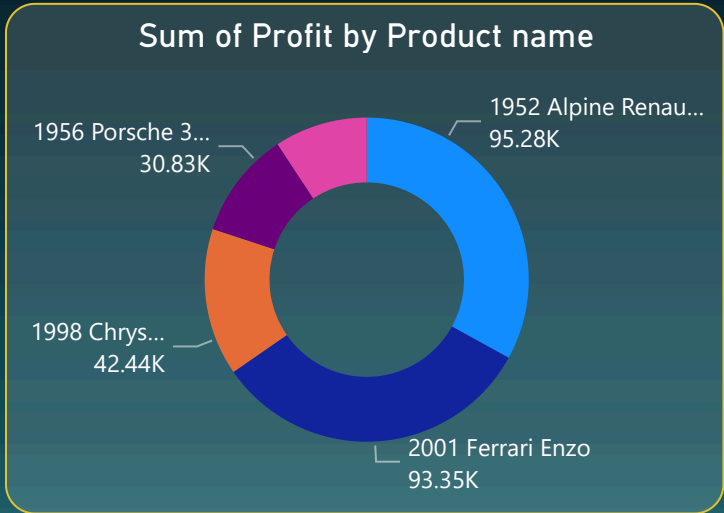
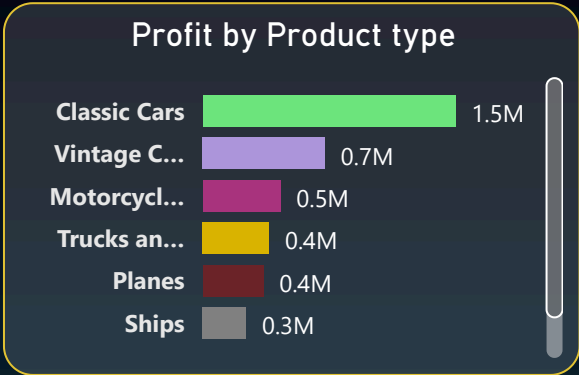
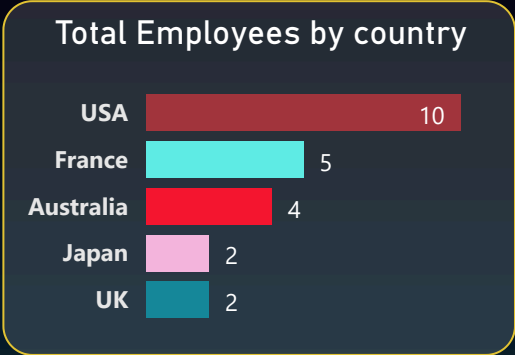

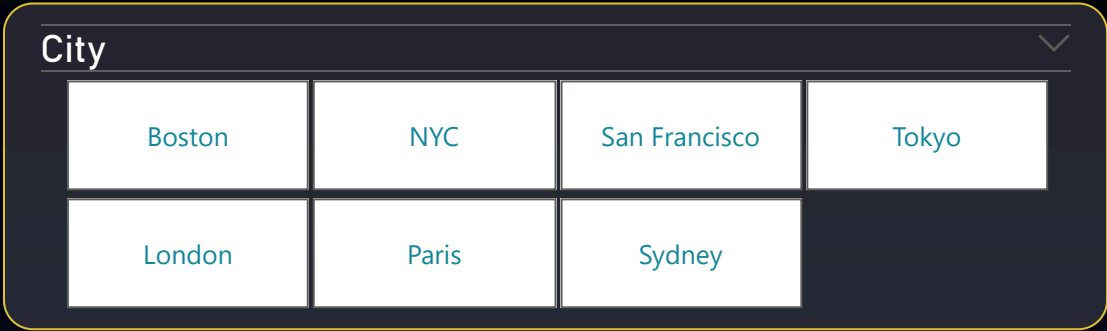
Sales by Country



Monthly Profit by YoY

Year ● 2003 ● 2004 ● 2005





Paymentt date by amount

Year	Quarter	Month	Day	Sum of amount
2003	Qtr 1	January	16	10,223.83
2003	Qtr 1	January	28	10,549.01
2003	Qtr 1	January	30	5,494.78
2003	Qtr 1	February	16	50,218.95
2003	Qtr 1	February	20	53,959.21
2003	Qtr 1	February	25	40,206.20
2003	Qtr 1	March	2	52,151.81
2003	Qtr 1	March	9	51,001.22
2003	Qtr 1	March	12	22,292.62
Total				88,53,839.23

