

Ankit Store Sales Dashboard

01-01-2018

01-02-2018

Column5

All

121K

Sum of AOV

1.5K

Count of Profit


1.5K

Count of Quantity

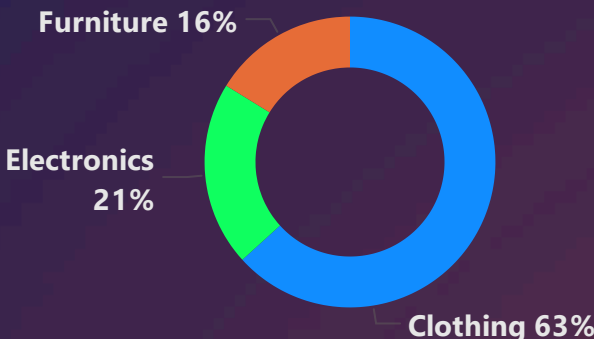
1.5K

Count of Amount

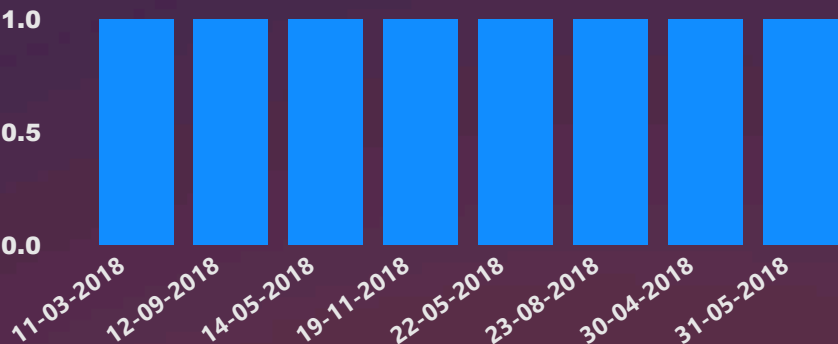
Count of Amount by State




Count of Quantity by Category



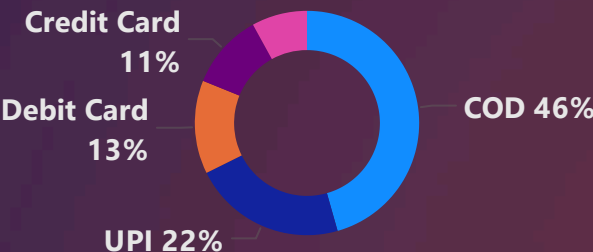
Profit By Date



Count of Quantity by Column3



Count of Quantity by PaymentMode



Count of Profit by Sub-Category

