

Test Case PDF Report

20 Jan, 2023 1:25:04 PM

Start : Jan 20, 1:24:05.689 PM

End : Jan 20, 1:25:03.564 PM

Duration : 57.875 s

Features

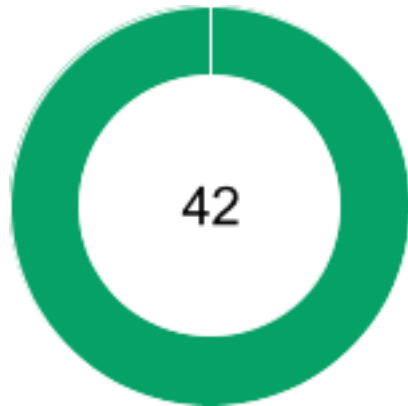
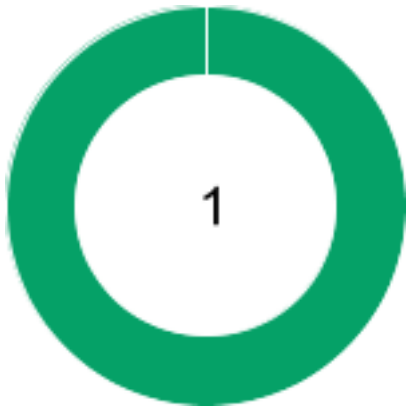
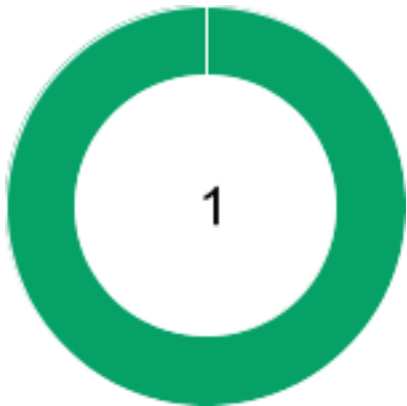
Scenarios

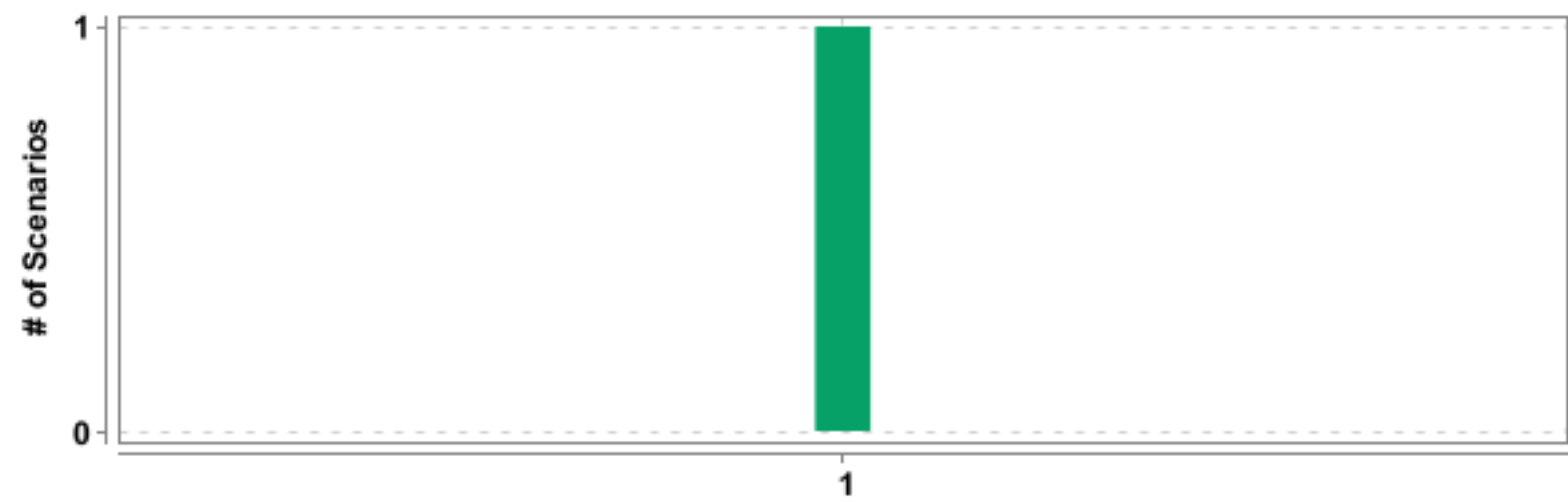
Steps

PASSED - 1
FAILED - 0
SKIPPED - 0

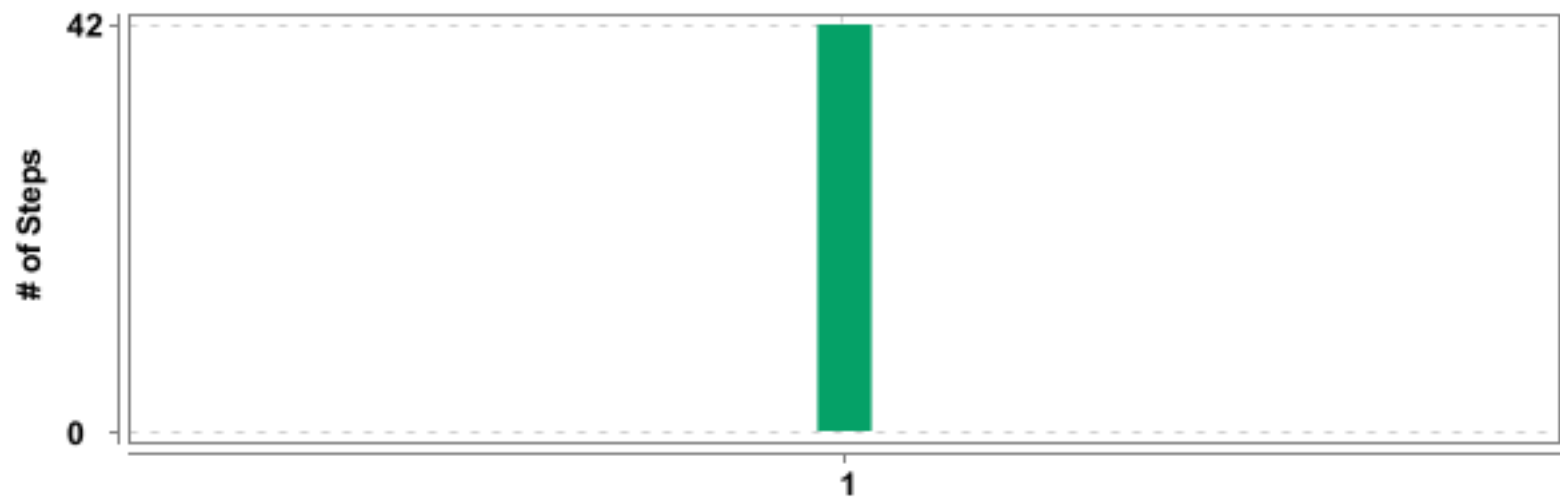
PASSED - 1
FAILED - 0
SKIPPED - 0

PASSED - 42
FAILED - 0
SKIPPED - 0




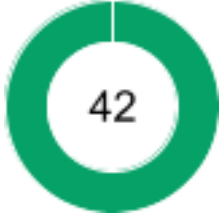


#	Feature Name	T	P	F	S	Duration
1	Test Task module Functionality	1	1	0	0	57.875 s

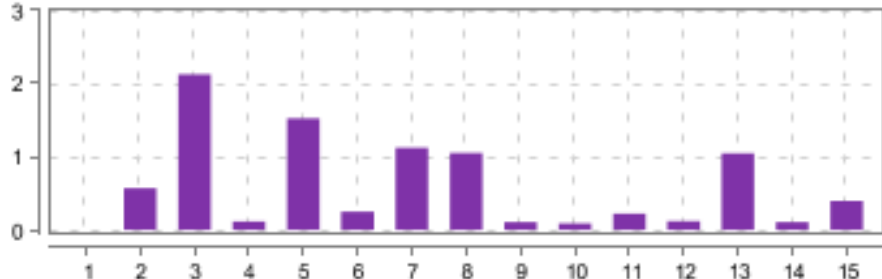
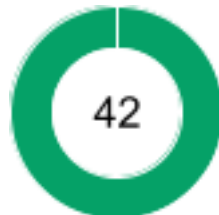


#	Feature Name	Scenario Name	T	P	F	S	Duration
1	Test Task module Functionality	Check Add task Functionality	42	42	0	0	57.872 s

(F)- Test Task module Functionality

PASSED	DURATION - 57.875 s	Scenarios		Steps	
/ 1:24:05.689 PM // 1:25:03.564 PM /		Total - 1	1	Total - 42	42
		Pass - 1		Pass - 42	
		Fail - 0		Fail - 0	
		Skip - 0		Skip - 0	

(S)- Check Add task Functionality

PASSED	DURATION - 57.872 s		Steps	
/ 1:24:05.692 PM // 1:25:03.564 PM /			Total - 42	
Test Task module Functionality			Pass - 42	
			Fail - 0	
			Skip - 0	

#	Step / Hook Details	Status	Duration
1	Given navigate to the baseurl	PASSED	0.000 s
2	When user enter credentials	PASSED	0.572 s
3	Then clicks login button	PASSED	2.125 s
4	Then click on project tab	PASSED	0.118 s
5	Then click on Add project button	PASSED	1.522 s
6	Then enter project title	PASSED	0.250 s
7	And click save project button	PASSED	1.121 s
8	Then validate project create successfully	PASSED	1.052 s
9	Then click on Label icon	PASSED	0.106 s
10	Then click on New label button	PASSED	0.091 s
11	Then enter label name	PASSED	0.222 s
12	Then click on create label button	PASSED	0.120 s
13	Then validate Label create message	PASSED	1.044 s
14	Then click on Hamburger icon of project	PASSED	0.106 s
15	Then clicks on add task button	PASSED	0.398 s

#	Step / Hook Details	Status	Duration
16	Then enter task name	PASSED	0.196 s
17	Then enter task details	PASSED	0.236 s
18	Then select bucket option	PASSED	0.217 s
19	Then Upload file for task	PASSED	7.114 s
20	Then clicks on save button	PASSED	1.119 s
21	Then validate task create message	PASSED	1.049 s
22	Then clicks on Backlog ticket	PASSED	4.162 s
23	Then update task name	PASSED	1.327 s
24	Then update task details	PASSED	2.335 s
25	Then update bucket option	PASSED	1.224 s
26	Then select Label option	PASSED	1.216 s
27	Then enter task comment	PASSED	0.231 s
28	Then clicks on post comment button	PASSED	2.187 s
29	Then clicks on save button for update task	PASSED	1.104 s
30	Then validate update task message	PASSED	1.061 s
31	Then clicks on Delete task Button	PASSED	0.350 s
32	Then validate Delete task message	PASSED	2.052 s
33	Then click on Edit button	PASSED	3.149 s
34	Then update project title	PASSED	0.239 s
35	Then update project visibility	PASSED	0.085 s
36	Then update project handle	PASSED	0.259 s
37	Then add project members	PASSED	2.361 s
38	Then update visible bucket	PASSED	1.256 s
39	Then click on Update button	PASSED	0.090 s
40	Then Update project successfully message	PASSED	1.048 s
41	Then clicks delete project button	PASSED	1.177 s
42	Then display delete project message	PASSED	1.044 s