

blinkit

India's Last Minute App

Filter Panel

Outlet Location Type

All

Outlet Size

All

Item Type

All

\$1.20M

TOTAL SALES



\$141

AVG SALES



8523

NO OF ITEMS

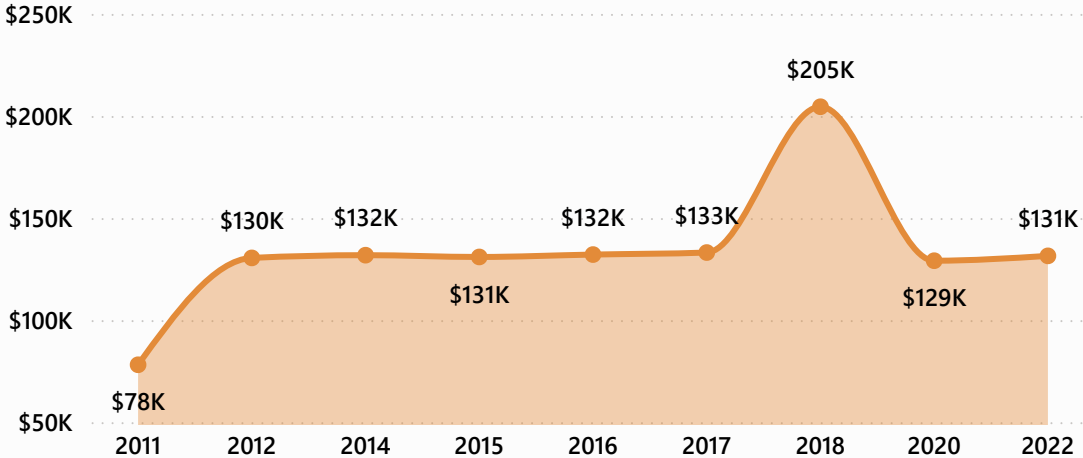


3.9

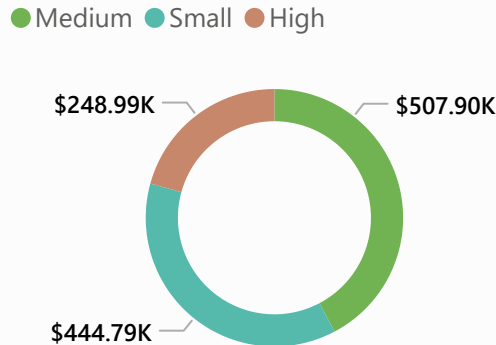
AVG RATING



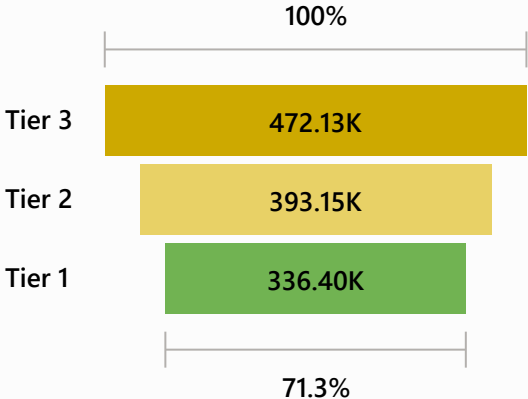
Total Sales by Outlet Establishment Year



Sales By Outlet Size



Sales By Outlet Location

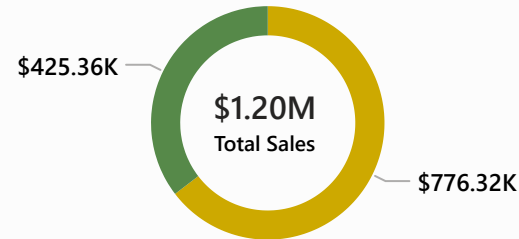


Metrics By Outlet Type

Outlet Type	Total Sales	Avg Sales	Avg Rating	No of Items
Grocery Store	\$151.94K	\$140	3.9	1083
Supermarket Type1	\$787.55K	\$141	3.9	5577
Supermarket Type2	\$131.48K	\$142	3.9	928
Supermarket Type3	\$130.71K	\$140	3.9	935

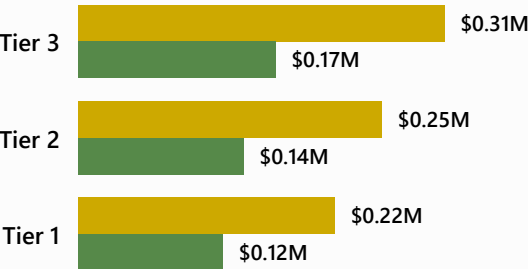
Fat Content

Low Fat Regular



Fat Content By Outlet

Low Fat Regular



ITEM TYPE

