

Total Emoloyees

1480

Attrition

238

Attrition Percentage

16.1%

Average Age

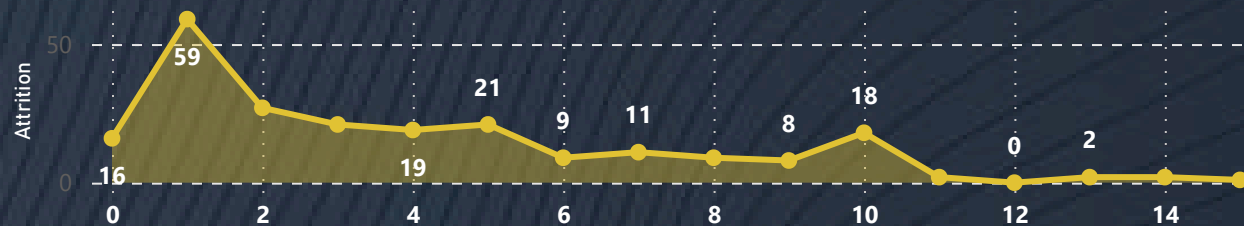
36.92

Average Year In Company

7.01

EMPLOYEE ATTRITION RATE ANALYSIS

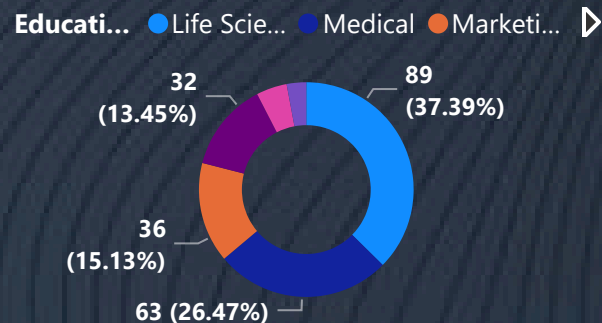
Attrition By Current Years In Company



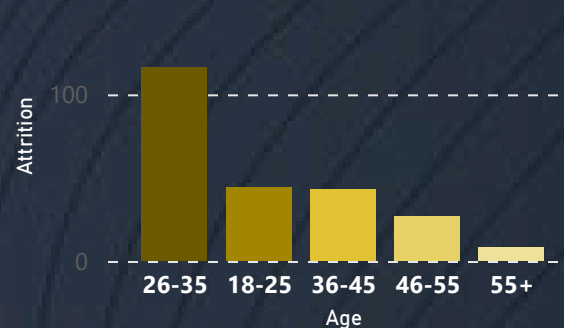
Attrition By JobRoles



Attrition By Education Field



Attrition By Education Field



Department

All

Gender

Female

Male

JobRole	2	3	4	Total	
Healthcare Representative	27	19	43	43	132
Human Resources	10	16	13	13	52
Laboratory Technician	56	48	76	81	261
Manager	21	21	27	33	102
Manufacturing Director	27	33	49	38	147
Research Director	15	16	27	22	80
Research Scientist	55	53	90	95	293
Sales Executive	70	55	91	113	329
Sales Representative	12	21	28	23	84
Total	93	282	444	461	1480

Attrition By Salary

