

# blinkit

## Sales Analysis

Outlet Location

Tier 1

Tier 2

Tier 3

Outlet Location

High

Medium

Small

Outlet Location

Baking Goods

Breads

Breakfast

Canned

Dairy

Frozen Foods

Fruits and Veget...

Hard Drinks

\$1.2M

TOTAL SALES

141

AVG SALES

8523

NO OF ITEMS

3.9

AVG RATING

Total Sales

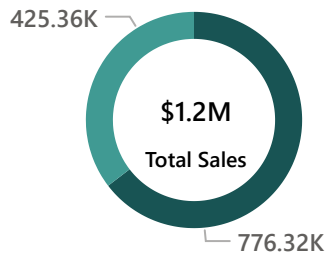
Avg Sales

No of Items

Avg Rating

### FAT CONTENT

Low Fat Regular



### FAT BY OUTLET

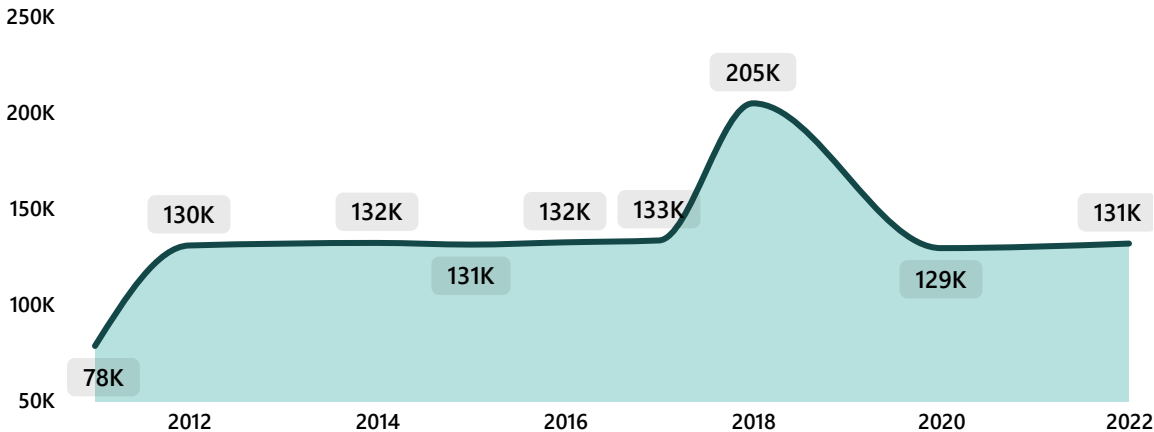
Low Fat Regular



### ITEM TYPE

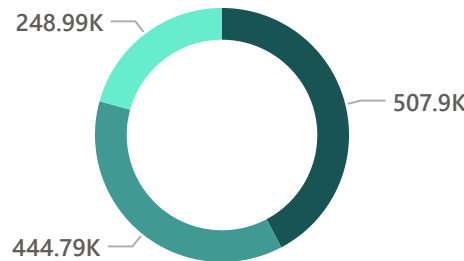


### OUTLET ESTABLISHMENT

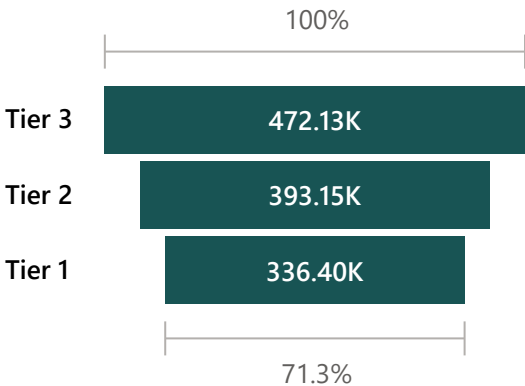


### OUTLET SIZE

Medium Small High



### OUTLET LOCATION



### OUTLET TYPE

Outlet Type	Total Sales	No of Items	Avg Sales	Avg Rating	Item Visibility
Grocery Store	151,939.15	1083	140	4	0.10
Supermarket Type1	787,549.89	5577	141	4	0.06
Supermarket Type2	131,477.78	928	142	4	0.06
Supermarket Type3	130,714.67	935	140	4	0.06