



Jio Presence Insights

Apr 22

May 22

Jun 22

4/1/2022



6/17/2022



89.69% 11.2% 1.7%

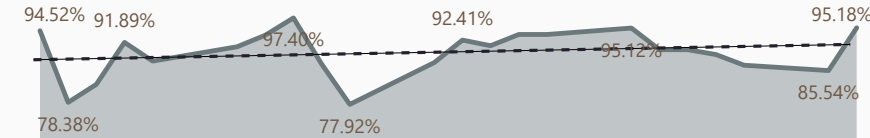
Attendance % WFH % SL %

Name	Employee ID	Attendance %	Present Days
Kaylah Schultz	Atq -419	27.27%	1
Ayanna Atkins	Atq -452	59.09%	1
Finnegan Gilbert	Atq -385	63.64%	1
Joel Cruz	Atq -396	68.18%	1
Esperanza Irwin	Atq -467	68.18%	1
Madelynn Gray	Atq -335	77.27%	1
Trystan Ortega	Atq -349	77.27%	1
Kenley Marsh	Atq -375	77.27%	1
Konner Henson	Atq -387	77.27%	1
Total		89.69%	154

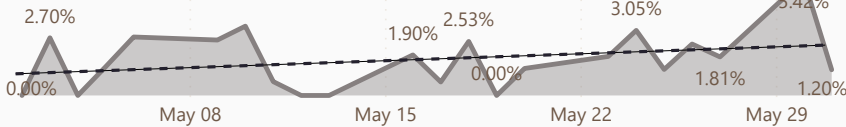
Employee ID	Monday, May 02, 2022	Tuesday, May 03, 2022
Atq -331	P	P
Atq -334	P	P
Atq -335	P	P
Atq -343	P	P
Atq -348	P	P
Atq -349	P	P
Atq -362		
Atq -364		
Atq -366	P	P
Total	HPL	FFL

SL - Sick Leave, WFH - Work From Home

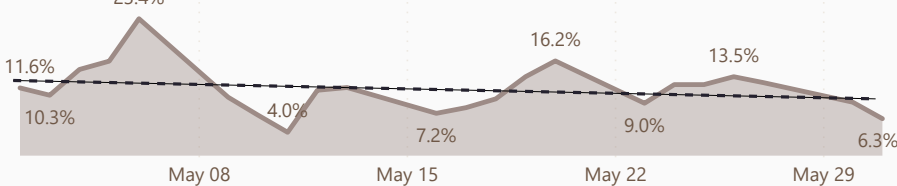
% of Attendance over time



% of SL over time



% of WFH over time



day of week Attendance %

day of week	Attendance %
Wed	90.38%
Tue	90.13%
Thu	90.42%
Mon	90.61%
Fri	86.54%
Total	89.69%

day of week SL %

day of week	SL %
Mon	2.41%
Tue	2.15%
Fri	1.44%
Wed	1.12%
Thu	0.96%
Total	1.68%

day of week WFH %

day of week	WFH %
Fri	15.9%
Thu	13.6%
Wed	9.9%
Mon	9.4%
Tue	8.7%
Total	11.2%

61.62%

Attendace %

MMM YY

☐ Apr 22

☐ May 22

☒ Jun 22

9.5%

WFH %

936

Present Days

1519

Office Working days

1.21%

SL %

29.00

SL Count

MMM YY

Apr 22

May 22

Jun 22