

Credit Card Customer Report

Total Revenue

55.4M

Total Interest

7.9M

Total Income

577M

CSS

3.19

Revenue vs Gender



Q4

Q3

Q2

Q1

Week_Start_Date

All

Low

Mid

High

Platinum

Gold

Silver

Blue

F

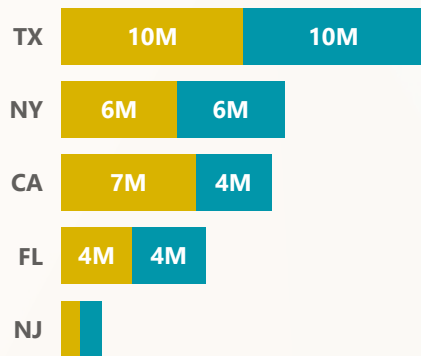
29.6M

M

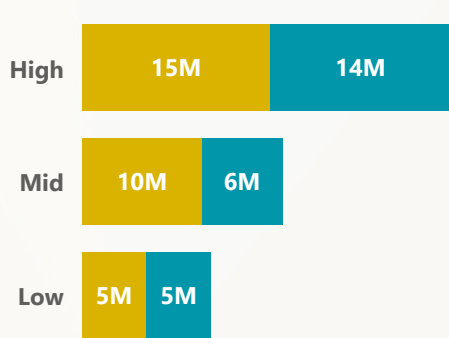
25.8M

| Customer_Job | Revenue | Sum of Total_Trans_Amt | Sum of Income |
|--------------|---------------|------------------------|---------------|
| Selfemployed | 1,39,89,258.0 | 11224983 | 7,54,35,370 |
| Businessman | 1,06,38,013.0 | 8595931 | 18,72,92,178 |
| Blue-collar | 86,71,904.0 | 6994023 | 7,24,63,375 |
| Govt | 85,07,474.0 | 6830372 | 8,88,56,996 |
| White-collar | 83,23,136.0 | 6713203 | 10,41,40,130 |
| Retirees | 52,81,088.0 | 4241670 | 4,87,34,360 |
| Total | 5,54,10,873.0 | 44600182 | 57,69,22,409 |

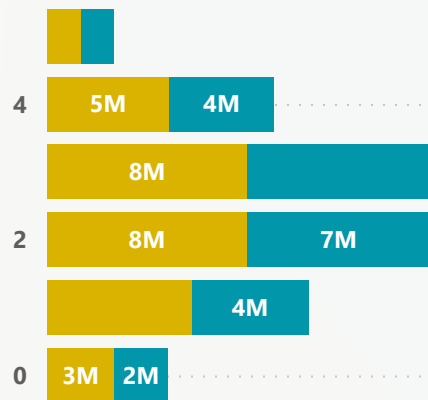
Top 5 States



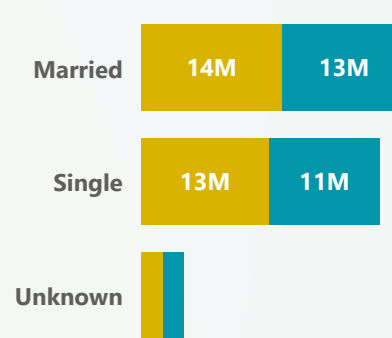
Salary Group



Dependent Count



Marital Status



Education Level

