

# Beer Profiles and Ratings

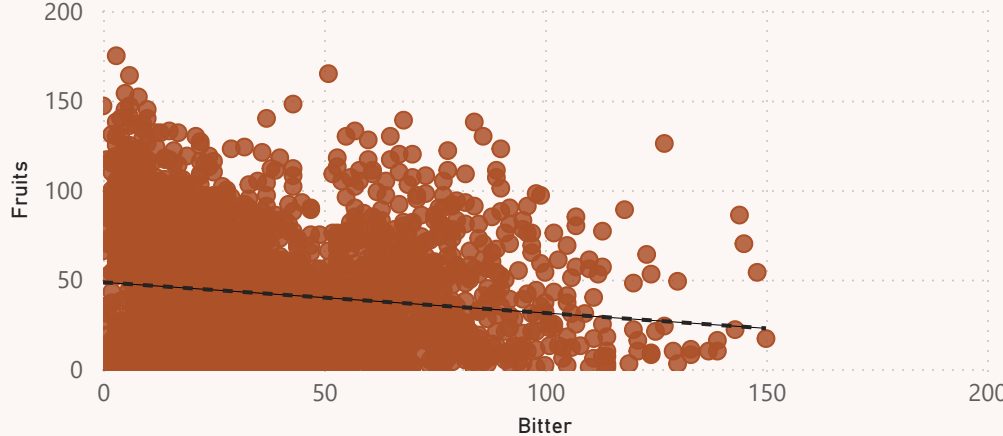
5740

## Count of brewery...

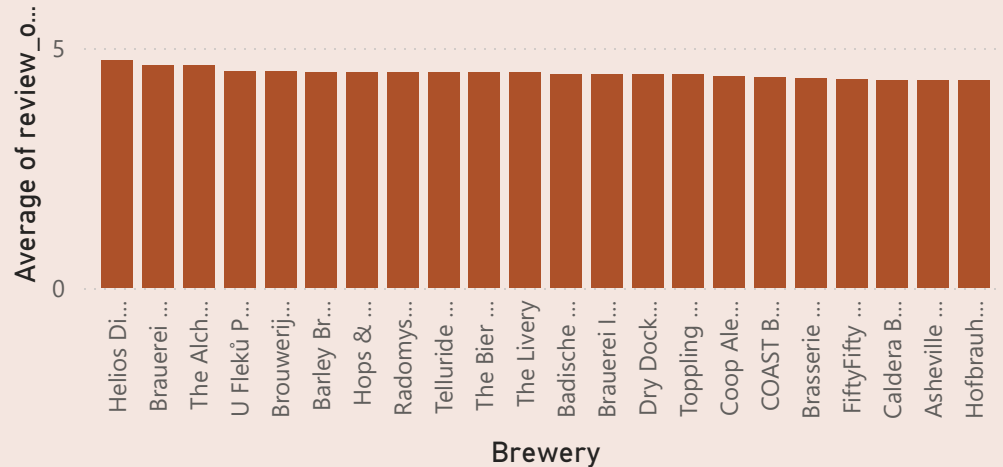
1.59M

## Count of review ...

### Average of review\_overall and First Brewery by Bitter and Fruits

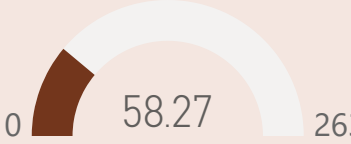


### Average of review\_overall by Brewery




## Overall

## Average of Sweet, Min of Sweet and Max of Sweet



## Average of Alcohol by Brewery



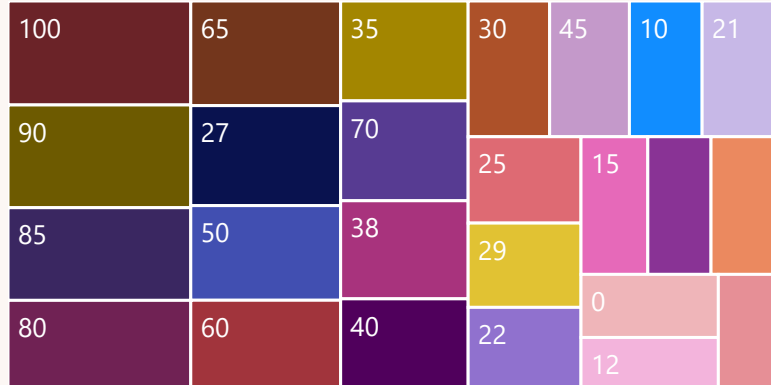
Beer Name (Full)

All

## Brewery

All

### Average of ABV by Max IBU



### Description



### Data Retrieved From Kaggle

# Brewery

(512) Brewing Company

## beer\_name

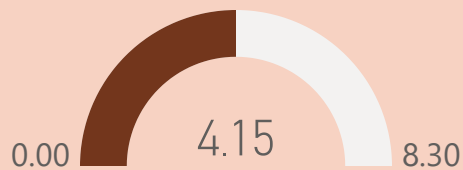
(512) Pecan Porter

(512) Whiskey Barrel

## beer\_style

American Porter

## Average of review\_overall



review_profilename	Average of review_appearance	Average of review_palate	Average of review_taste	Average of review_overall
bisonkron	5.00	5.00	5.00	5.00
gawnphishin	4.00	5.00	4.00	4.50
Nada05	5.00	5.00	5.00	4.50
nonamecom	5.00	5.00	5.00	5.00
omnigrits	5.00	5.00	5.00	4.50
<b>Total</b>	<b>4.17</b>	<b>4.01</b>	<b>4.16</b>	<b>4.15</b>

## Key influencers

What influences review\_overall to Increase ?

When...

....the average of review\_overall increases by

Average of review\_taste goes up 0.51

0.27

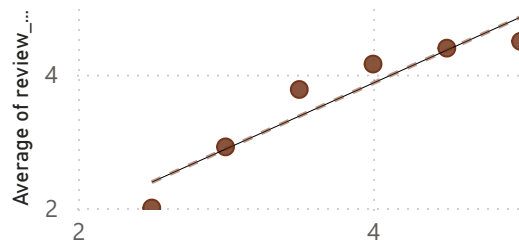
Average of review\_appearance goes up 0.42

0.13

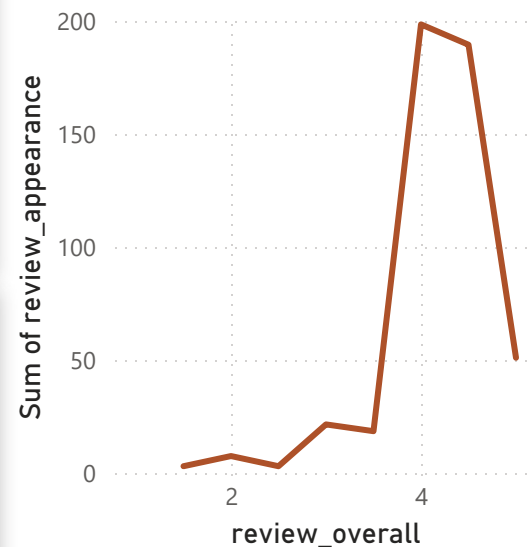
Average of review\_aroma goes up 0.52

0.12

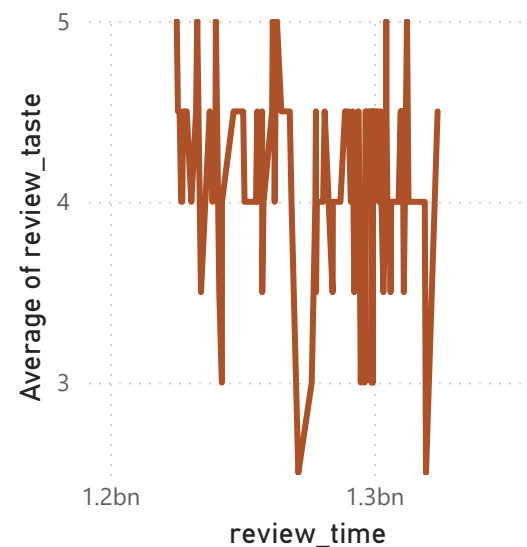
← On average when Average of review\_taste increases, review\_overall also increases.



## Sum of review\_appearance by review\_overall



## Average of review\_taste by review\_time



## Count of review\_aroma by review\_palate and review\_aroma

