

10.67M

Net Sales

20K

Orders

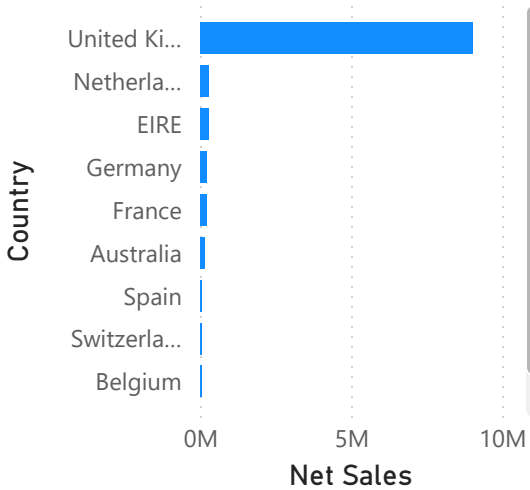
4339

Customers

534.40

AOV

Net Sales by Country



(Blank)

Return Rate %

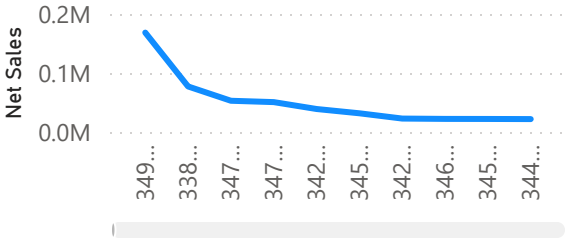
Country

- ☐ Australia
- ☐ Austria
- ☐ Bahrain
- ☐ Belgium
- ☐ ...

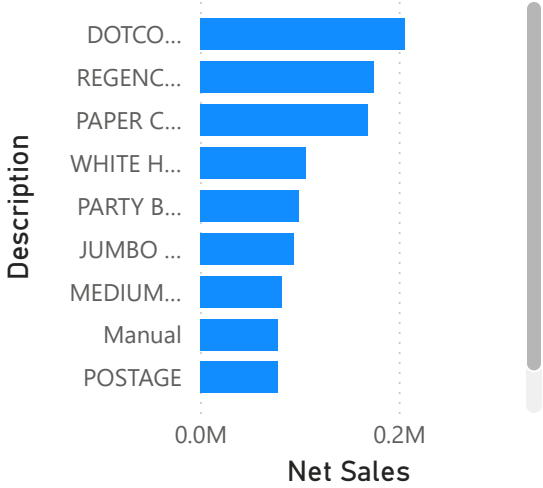
Month

- ☐ (Blank)
- ☐ 2010-01
- ☐ 2010-02
- ☐ 2010-03
- ☐ ...

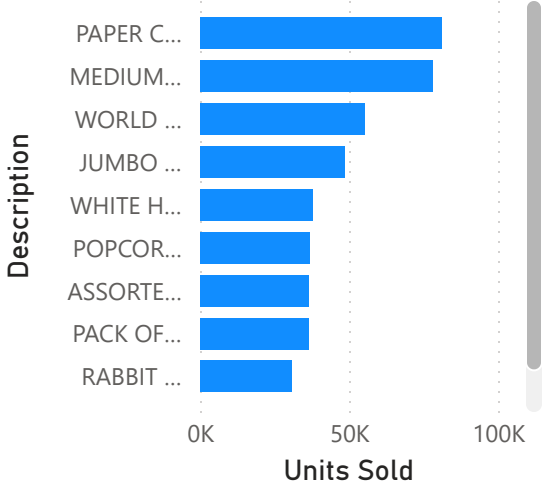
Net Sales by Week



Net Sales by Description



Units Sold by Description



Month

- (Blank)
- 2010-01
- 2010-02
- 2010-03

Country

- Australia
- Austria
- Bahrain
- Belgium

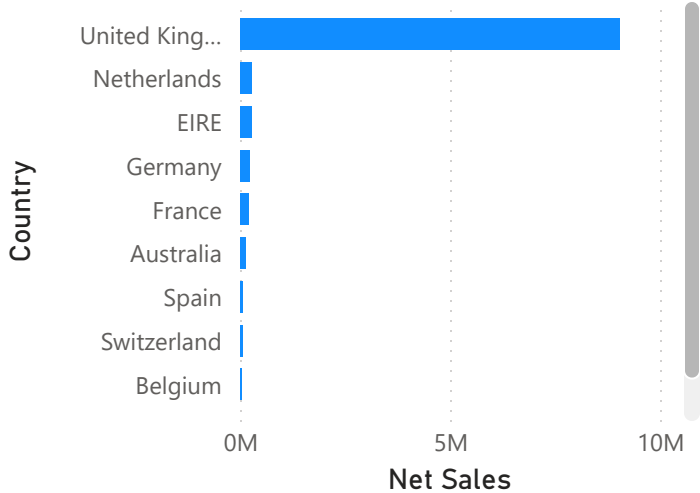
Return Sales by Description

Description

- Month
- ☐ (Blank)
- ☐ 2010-01
- ☐ 2010-02
- ☐ 2010-03
- ☐ 2010-04
- ☐ 2010-05
- ☐ 2010-06
- ☐ 2010-07
- ☐ 2010-08
- Country
- ☐ Australia
- ☐ Austria
- ☐ Bahrain
- ☐ Belgium
- ☐ Brazil
- ☐ Canada
- ☐ Channel Islands
- ☐ Cyprus
- ☐ Czech Republic

Country	Net Sales	Orders	Customers	AOV	Return Rate %
Australia	138,521.31	57	9	2,430.20	
Austria	10,198.68	17	11	599.92	
Bahrain	754.14	3	3	251.38	
Belgium	41,196.34	98	25	420.37	
Brazil	1,143.60	1	1	1,143.60	
Canada	3,666.38	6	4	611.06	
Channel Islands	20,450.44	26	9	786.56	
Cyprus	13,590.38	16	8	849.40	
Czech Republic	826.74	2	1	413.37	
Denmark	18,955.34	18	9	1,053.07	
EIRE	283,453.96	288	4	984.22	
European Community	1,300.25	4	1	325.06	
Finland	22,546.08	41	12	549.90	
Total	10,666,684.54	19960	4339	534.40	

Net Sales by Country



Net Sales by Date

