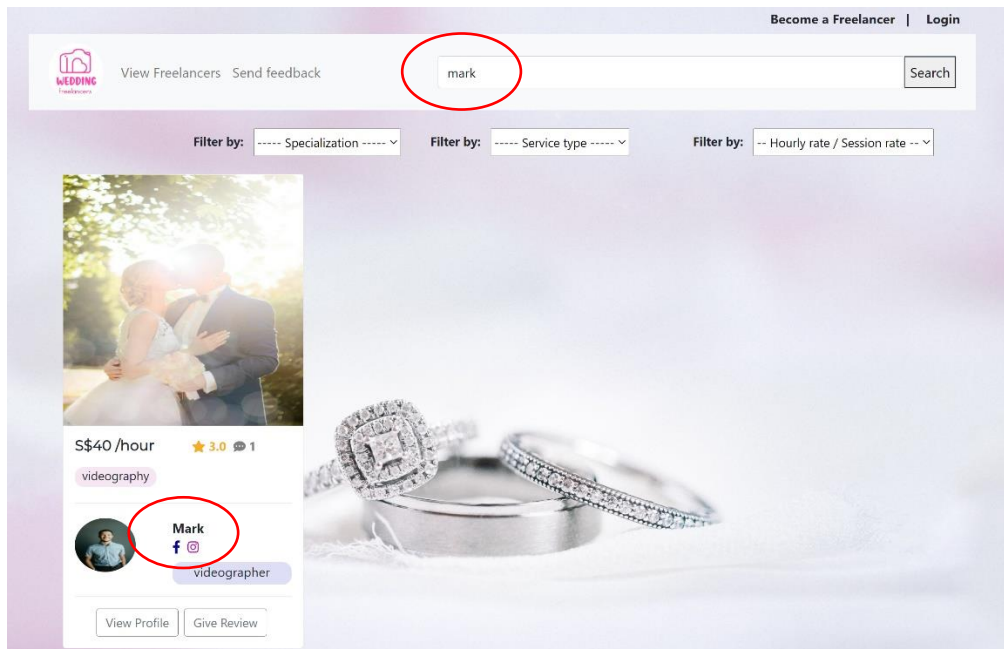


## Table of Contents

<b>Testing .....</b>	<b>2</b>
<b>1. Search .....</b>	<b>2</b>
<b>2. Filter .....</b>	<b>2</b>
<b>3. Account registration and profile creation .....</b>	<b>3</b>
<b>4. Login.....</b>	<b>6</b>
<b>5. Manage profile .....</b>	<b>7</b>
Account setting.....	7
Change password .....	8
Delete account.....	10
<b>6. Submit feedback form.....</b>	<b>13</b>

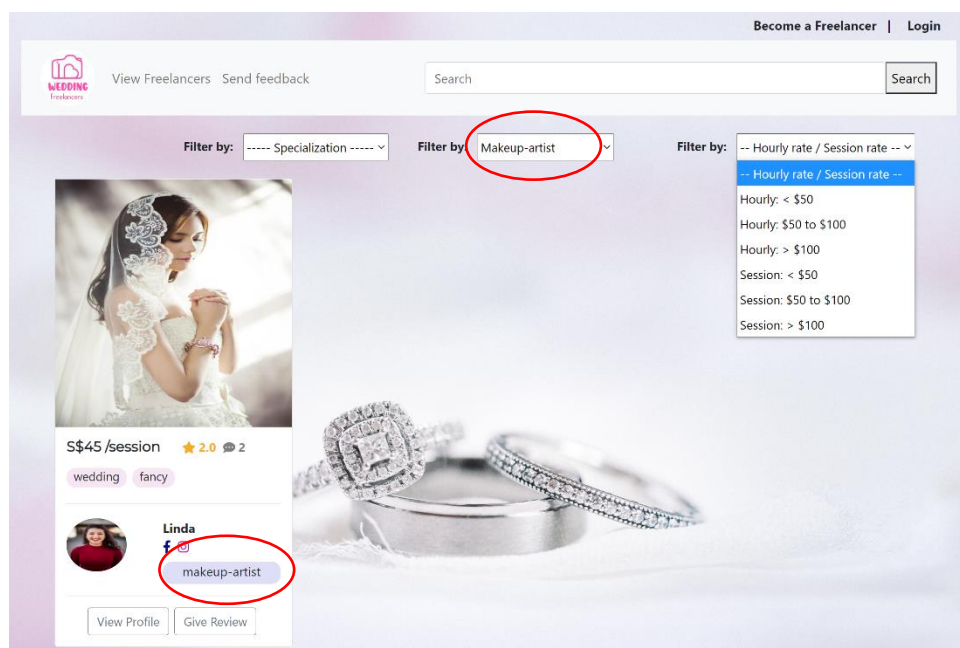
# Testing

## 1. Search



Test steps	Expected result
Type the key word in the search input	the system will find match those key words in freelancer profile (name, bio, showcase, portfolio, description, reviews) and display the list accordingly.

## 2. Filter



Test steps	Expected result
------------	-----------------

Choose from the drop-down list (choice of selection by service type, the specialization and filter by rate range such as lesser than \$50, between \$50-100 or more than \$100)

The rendering will display the list according to the filter.

### 3. Account registration and profile creation

Next

Test steps	Expected result
Select "become a Freelance" to register the profile	<p>There will be 2 options given:</p> <p><b>Create account and profile</b> – to create account (user credential) and profile listing in the same form.</p> <p><b>Create profile</b> - just to create listing with no ability to modify and update.</p> <p><i>* There will be no user name creation filed in <b>Create profile</b> tab</i></p>



[View Freelancers](#) [Send feedback](#)

Search

Search

### Create Account and Profile

*New? – register profile and start promote your talent*

### Create Profile

*OR listing profile without registration (no ability to modify listing)*

## Create Your Login details

Create your account. It's free and takes only few seconds.

User Name:

Please enter your preferred username

Password:

Please enter your preferred password

Confirm Password:

Please enter your preferred password again

## Create Profile and Post Your Services

Name:

Please enter your name

Profession:

☐ Photographer ☐ Videographer ☐ Makeup-artist

Please select your profession

Specialization (only 6 list will be displayed) :

- ☐ Photography ☐ Videography ☐ Pre-wedding ☐ Wedding day / ROM ☐ Maternity shoot ☐ Newborn shoot ☐ Bridal makeup ☐ Fancy makeup  
☐ Natural glow makeup

Please select at least 1 specialization

Rate (\$GD):

hourly

Please enter rate of your service

Bio:

Describe about past experience and overall profile

Please describe your bio

Social Media:

Facebook:

Instagram:

Tiktok:

Please provide at least 1 social media

Contact:

Mobile:

Email:

Website:

Please enter email address

Upload your profile image:

image URL (portrait orientation image)

Preview image




Upload your showcase (to display on profile first page):

image/VDO URL (portrait orientation image)

Please provide image URL to be displayed on your profile first page

Preview image

**Upload your portfolio:**

Portfolio 1	Portfolio 2	Portfolio 3
Title: <input type="text" value="portfolio title"/>	Title: <input type="text" value="portfolio title"/>	Title: <input type="text" value="portfolio title"/>
Description: <input type="text" value="describe your portfolio (max 60 characters)"/>	Description: <input type="text" value="describe your portfolio (max 60 characters)"/>	Description: <input type="text" value="describe your portfolio (max 60 characters)"/>
url: <input type="text" value="image URL (landscape orientation image)"/>	url: <input type="text" value="image URL (landscape orientation image)"/>	url: <input type="text" value="image URL (landscape orientation image)"/>
		

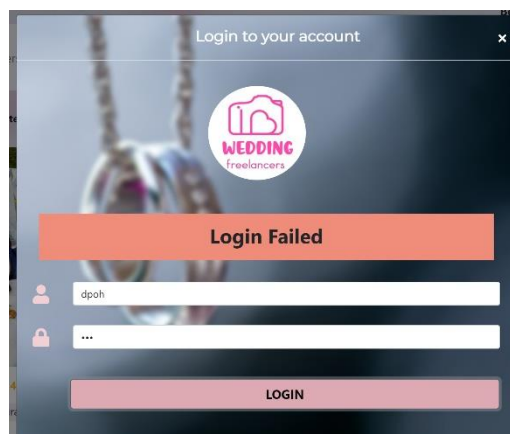
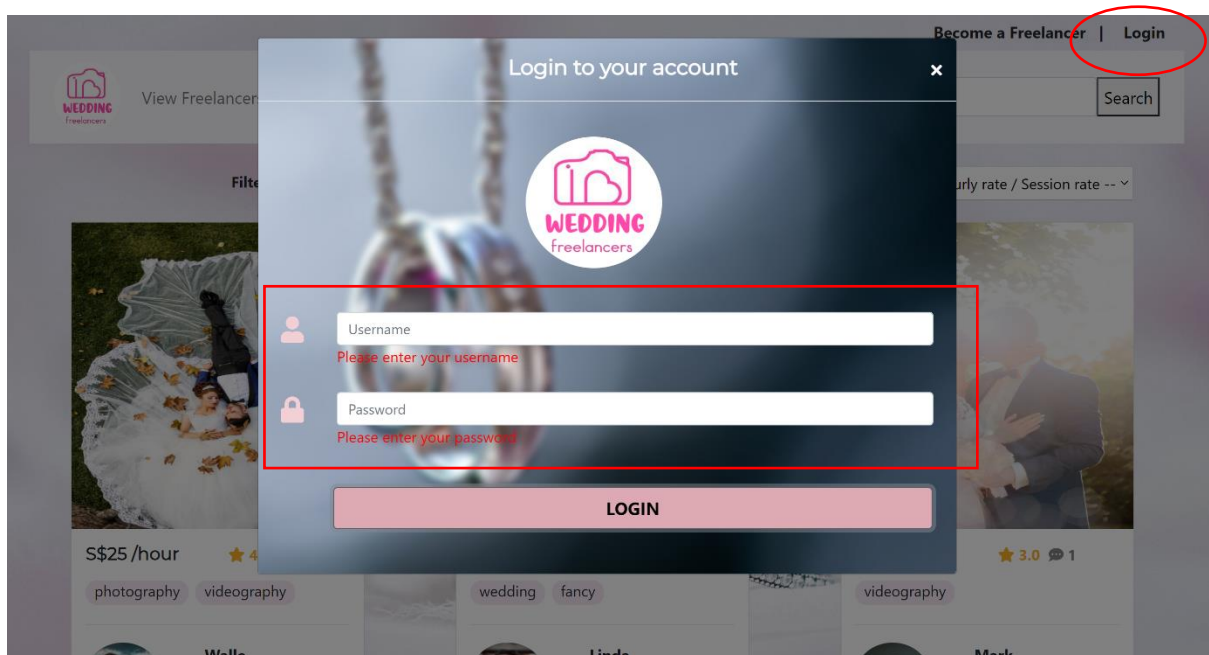
Please provide at least 1 portfolio

[Register & Create](#)

Test steps	Expected result
fields to be filled in the registration form	Beside the <b>validation on mandatory fields</b> that are shown above, there are also additional validation as below:
react validation is setup	<p><u>For user account creation</u></p> <ul style="list-style-type: none"> <li>• <b>Password and confirm password:</b> must be matched</li> <li>• For security reason, perform password encryption before storing into DB. So, when retrieve password, using the function to encrypted the given password and compare with the encrypted password in DB (bcrypt.compare)</li> </ul> <p><u>For profile creation</u></p> <ul style="list-style-type: none"> <li>• <b>Specialization</b> - If the user chooses more than 6 choices, system will not process unless user reduce the choices to max 6.</li> <li>• <b>Social media and website</b> - Will check for the correct website address format (like http:)</li> <li>• <b>Profile image</b> – if user do not provide any image, system will take the default profile image set in DB.</li> </ul> <p><u>After click registered and create button</u></p> <ul style="list-style-type: none"> <li>• The system will extract/remove the login credential to store them separately (in separate DB collection)</li> <li>• Only the profile details section to display on the listing page</li> <li>• After submit the registration request, the page will route to listing page</li> <li>• User still require to login if they want to manage their profile</li> </ul>



## 4. Login



Test steps	Expected result
User to enter the user ID and password in the login page react validation is setup	If the username and password is correct, the page will route to listing page and the “ <b>manage profile</b> ” page tab will appear.  Above are the <b>validation on mandatory fields</b> , and the error message displayed when user enter incorrect login details that doesn't match.

## 5. Manage profile

### Account setting

WEDDING  
freelancers

View FreelancersManage ProfileSend feedback

Search

Alan Ho | Logout

Dashboard (BETA)

Account Details

Contact & Social Media

Profile Image & Showcase

Portfolio

Change Password

Delete Account

### Account Setting

**Name:**

Alan Ho

**Profession:**

☒ Photographer ☐ Videographer ☐ Makeup-artist

**Specialization** (only 6 list will be displayed) :

☒ Photography ☐ Videography ☐ Pre-wedding ☐ Wedding day / ROM ☐ Maternity shoot ☐ Newborn shoot ☐ Bridal makeup ☐ Fancy makeup ☐ Natural glow makeup

**Rate** (USD):

40

hourly

**Bio:**

Let the best memory remains forever!

Update

Update and Close

Cancel

WEDDING  
freelancers

View FreelancersManage ProfileSend feedback

Search

Alan Ho | Logout

Dashboard (BETA)

Account Details

Contact & Social Media

Profile Image & Showcase

Portfolio

Change Password

Delete Account

### Contact & Social Media Setting

**Social Media:**

**Facebook:**

https://fb.com/alan-ho

**Instagram:**

Instagram URL

**Tiktok:**

Tiktok URL

**Contact:**

**Mobile:**

mobile number

**Email:**

alan@gmail.com

**Website:**

website URL

Update

Update and Close

Cancel

Test steps	Expected result
After login, the "Manage Profile" tap will appear	The existing information on the profile will auto-populated. User just change any fields of desired.
User is able to update, change the existing info on their profile.	Validation stays the same as the registration or those mandatory fields.

## Change password

Alan Ho | Logout

WEDDING Freelancers

View Freelancers Manage Profile Send feedback Search

Dashboard (BETA)

Account Details

Contact & Social Media

Profile Image & Showcase

Portfolio

Change Password

Delete Account

### Change Password

Username:

Current password:

New password:

Confirm new password:

Cancel Change Password

Alan Ho | Logout

WEDDING Freelancers

View Freelancers Manage Profile Send feedback Search

Dashboard (BETA)

Account Details

Contact & Social Media

Profile Image & Showcase

Portfolio

Change Password

Delete Account

### Change Password

Username:   
Please enter your username

Current password:   
Please enter your current password


New password:   
Please enter your new password

Confirm new password:   
Please re-enter your new password

Cancel Change Password



Alan Ho | Logout

View FreelancersManage ProfileSend feedbackSearch

Dashboard (BETA)

Account Details

Contact & Social Media

Profile Image & Showcase

Portfolio

Change Password

Delete Account

Change Password

Username:

dpoh

Current password:

.....

New password:

.....


Confirm new password:

.....

New password mismatch

CancelChange Password

Alan Ho | Logout

View FreelancersManage ProfileSend feedbackSearch

Dashboard (BETA)

Account Details

Contact & Social Media

Profile Image & Showcase

Portfolio

Change Password

Delete Account

Change Password

Change Password Failed

Username:


Current password:

New password:

Confirm new password:

CancelChange Password

Alan Ho | Logout

View FreelancersManage ProfileSend feedbackSearch

Dashboard (BETA)

Account Details

Contact & Social Media

Profile Image & Showcase

Portfolio

Change Password

Delete Account

Change Password

Completed. Password has been changed

Test steps	Expected result
under "Manage Profile", select change password	<p>The validation done above are for;</p> <ul style="list-style-type: none"> <li>on mandatory fields</li> <li>when enter new password wrongly (mismatched of new password)</li> <li>when enter the existing username or password incorrect, the error message shown as change password failed.</li> <li>When change password successful, completion message appear to inform user of change request completion</li> </ul>

## Delete account

Alan Ho | Logout

View Freelancers Manage Profile Send feedback Search

Dashboard (BETA)

Account Details

Contact & Social Media

Profile Image & Showcase

Portfolio

Change Password

Delete Account

### Delete Your Account

Dear Alan Ho

We are sorry to hear that you would like to delete your account.

**Are you sure you want to proceed?**

This mean you are deleting your portfolio profile and account permanently. You won't be able to retrieve the content or information that tag to your profile in Wedding Freelancer platform. All account information including reviews & rating will be deleted permanently.

Why do you want to delete this account ? ----- Select One -----

To continue, please re-enter your password

Cancel Delete Account

Next

Alan Ho | Logout

View Freelancers Manage Profile Send feedback Search

Dashboard (BETA)

Account Details

Contact & Social Media

Profile Image & Showcase

Portfolio

Change Password

Delete Account

### Delete Your Account

Dear Alan Ho

We are sorry to hear that you would like to delete your account.

**Are you sure you want to proceed?**

This mean you are deleting your portfolio profile and account permanently. You won't be able to retrieve the content or information that tag to your profile in Wedding Freelancer platform. All account information including reviews & rating will be deleted permanently.

Why do you want to delete this account ? Something else

Please specify:

To continue, please re-enter your password

Cancel Delete Account

Dashboard (BETA)

Account Details

Contact & Social Media

Profile Image & Showcase

Portfolio

Change Password

Delete Account

## Delete Your Account

Dear **Alan Ho**

We are sorry to hear that you would like to delete your account.

**Are you sure you want to proceed?**

This mean you are deleting your portfolio profile and account permanently. You won't be able to retrieve the content or information that tag to your profile in Wedding Freelancer platform. All account information including reviews & rating will be deleted permanently.

Why do you want to delete this account ?


Please specify:

Please specify why you want to delete this account

To continue, please re-enter your password

Please enter your password

Next

View FreelancersManage ProfileSend feedback

Dashboard (BETA)

Account Details

Contact & Social Media

Profile Image & Showcase

Portfolio

Change Password

Delete Account

## Delete Your Account

### Delete Account Failed

Dear **Alan Ho**

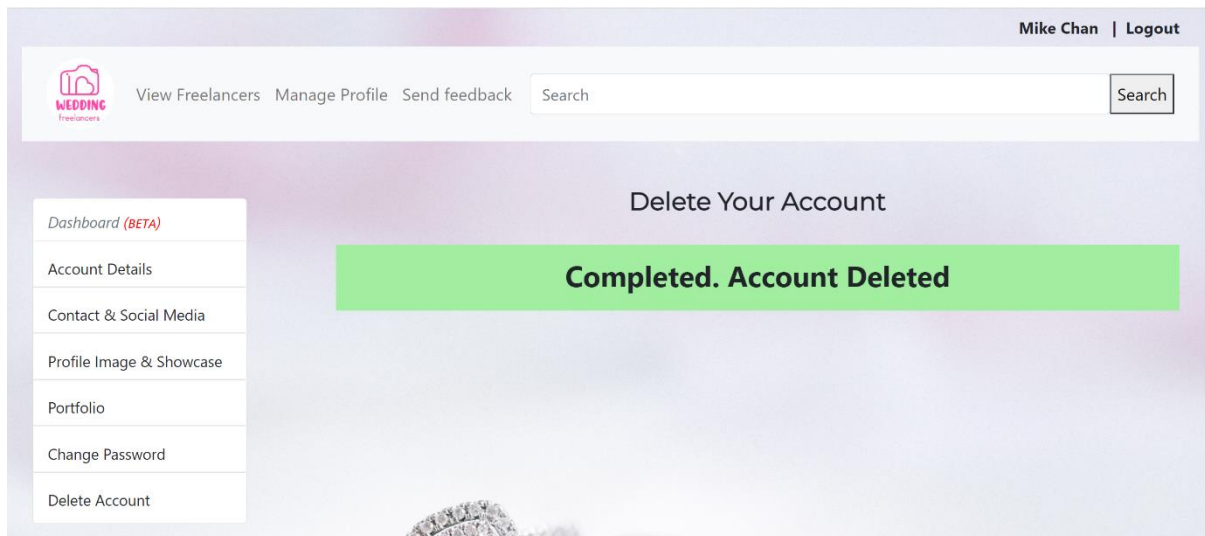
We are sorry to hear that you would like to delete your account.

**Are you sure you want to proceed?**

This mean you are deleting your portfolio profile and account permanently. You won't be able to retrieve the content or information that tag to your profile in Wedding Freelancer platform. All account information including reviews & rating will be deleted permanently.

Why do you want to delete this account ?

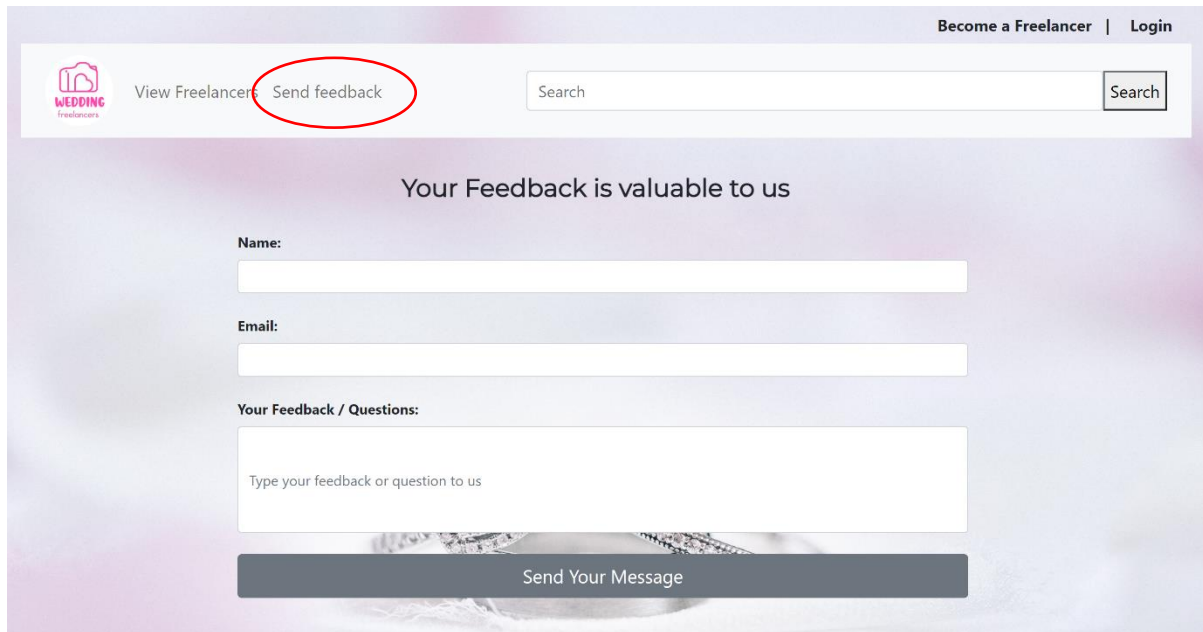
To continue, please re-enter your password



Test steps	Expected result
<p>under “Manage Profile”, select delete account.</p> <p>User can delete account as desired. In the form, they need to provide the reason to delete this account.</p>	<p>The validation done above are for:</p> <ul style="list-style-type: none"> <li>on mandatory fields (reason to delete and enter the password as a form of authentication).</li> <li>When they choose “something else” as a reason to delete the account, the input box will auto-populated to enter the text.</li> <li>when enter the password wrongly, the error message shown as delete account failed.</li> <li>When the delete account request is completed, completion message appear to inform user of deletion request completion</li> <li>The system will set timeout for 5 seconds to stay on this page and will re-direct to listing page after 5 seconds.</li> </ul> <p><u>What will happened after delete the account?</u></p> <ul style="list-style-type: none"> <li>The account and profile are removed from the platform DB</li> <li>The data provided for the reason to leave the platform will be collected and stored separately for future revision.</li> </ul>



## 6. Submit feedback form



The screenshot shows the top navigation bar of the WEDDING freelancers website. It includes a logo, a 'View Freelancers' link, a 'Send feedback' link (circled in red), and a search bar. Below the navigation bar, the main heading reads 'Your Feedback is valuable to us'. The form contains three input fields: 'Name:', 'Email:', and 'Your Feedback / Questions:'. The 'Your Feedback / Questions:' field has a placeholder text 'Type your feedback or question to us'. At the bottom of the form is a dark grey button labeled 'Send Your Message'.

Become a Freelancer | Login

WEDDING freelancers View Freelancers Send feedback Search Search

Your Feedback is valuable to us

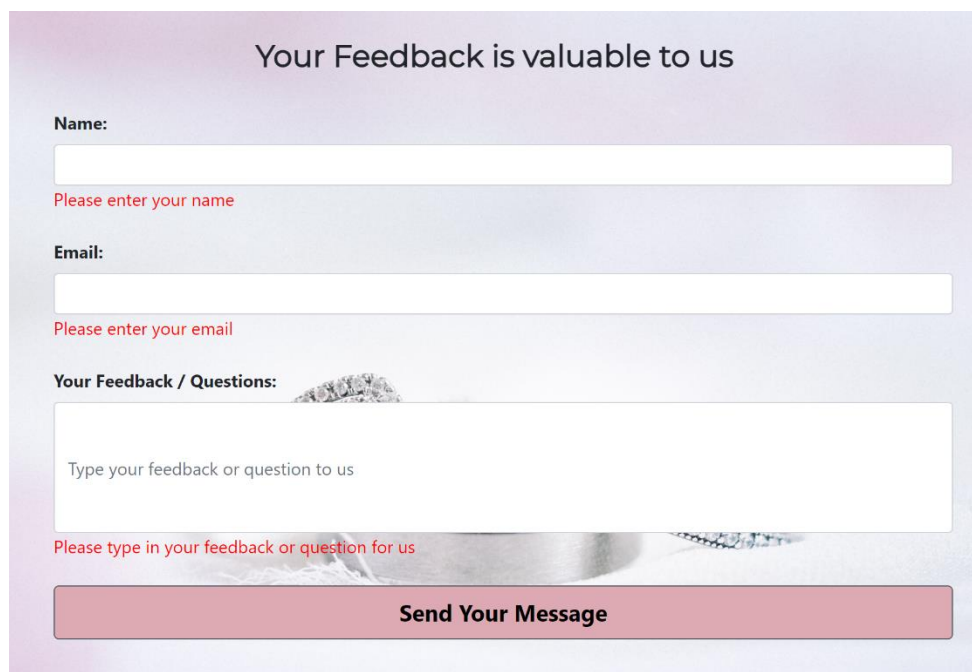
Name:

Email:

Your Feedback / Questions:

Send Your Message

Next



This screenshot shows the same feedback form as the previous one, but with red error messages indicating that the 'Name' and 'Email' fields are required. The 'Your Feedback / Questions:' field still has its placeholder text. The 'Send Your Message' button is now highlighted in a light red color.

Your Feedback is valuable to us

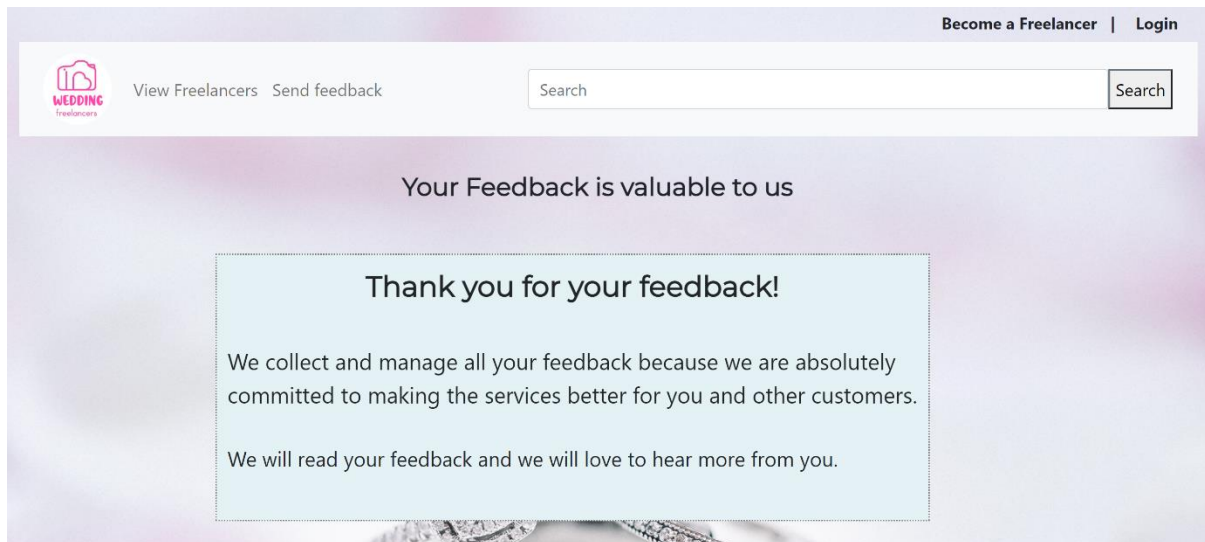
Name:  
  
Please enter your name

Email:  
  
Please enter your email

Your Feedback / Questions:  
  
Please type in your feedback or question for us

Send Your Message





Test steps	Expected result
<p>select "Send feedback" on the navigation bar</p> <p>both customers and freelancers can send feedback to the site owner on whatever suggestion or request they might have or wish to improve the usability.</p>	<p>The validation done above are for:</p> <ul style="list-style-type: none"> <li>on mandatory fields (name, email and feedback details).</li> <li>When all fields are filled up and the form submission is complete, the thank you message will show up on the screen)</li> </ul> <p><u>What will happened after feedback form sent?</u></p> <ul style="list-style-type: none"> <li>The feedback details are sent to site owner or admin through email.</li> </ul>