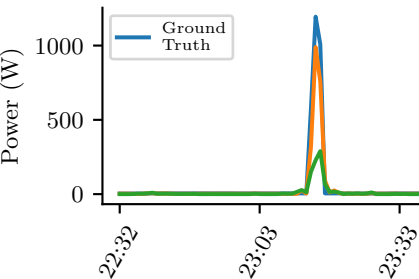
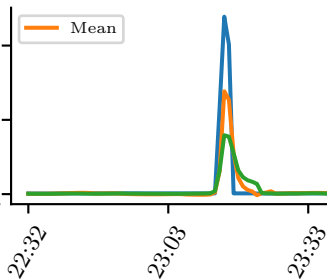


Homo S2P DE  
MAE = 11.17, ECE = 0.44



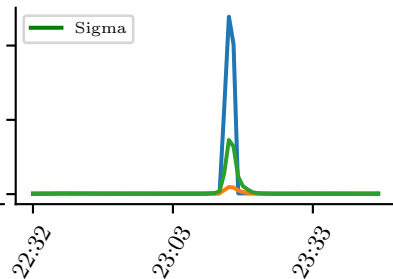
(a)

Homo LSTM BS  
MAE = 14.80, ECE = 0.12



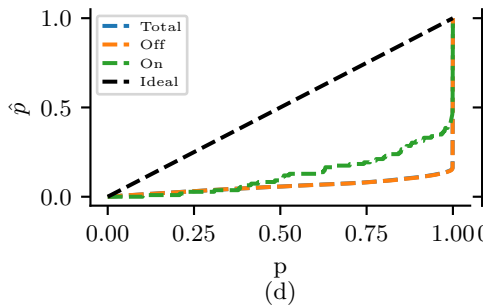
(b)

Hetero S2P NN  
MAE = 12.46, ECE = 0.03



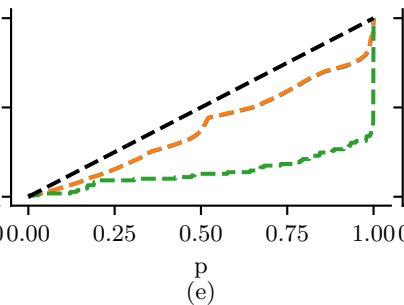
(c)

On ECE = 0.3748  
Off ECE = 0.4403



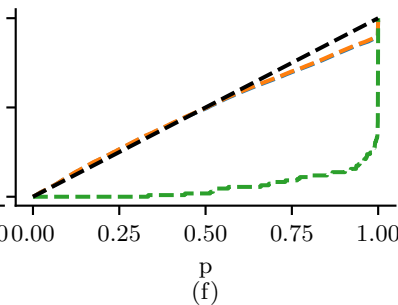
(d)

On ECE = 0.3620  
Off ECE = 0.1161



(e)

On ECE = 0.4443  
Off ECE = 0.0295



(f)