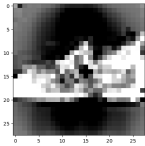
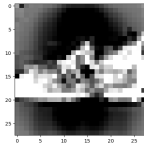
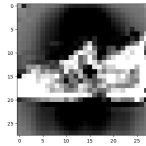
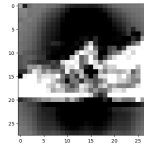
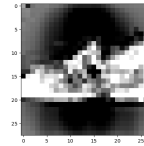
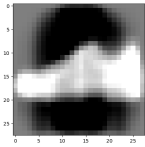
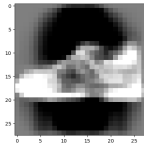
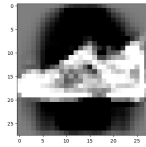
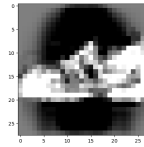
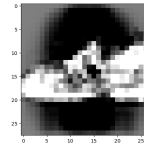
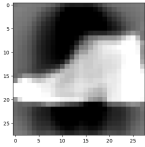
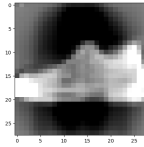
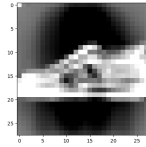
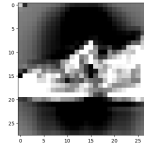
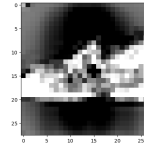


	SNR = -20 dB	SNR = -10 dB	SNR = 0 dB	SNR = 10 dB	SNR = 20 dB
Original					
CME					
DM (ours)					
Re-samp	