

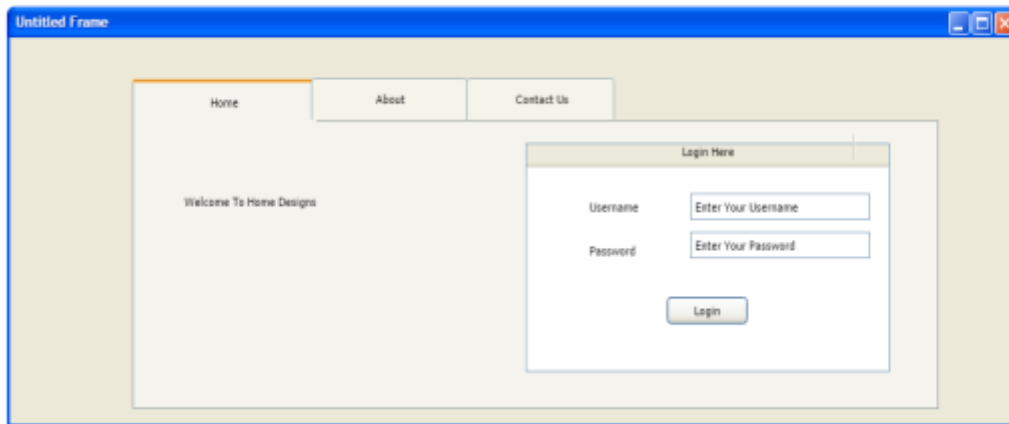


# FORM DESIGN

HOME DESIGNS

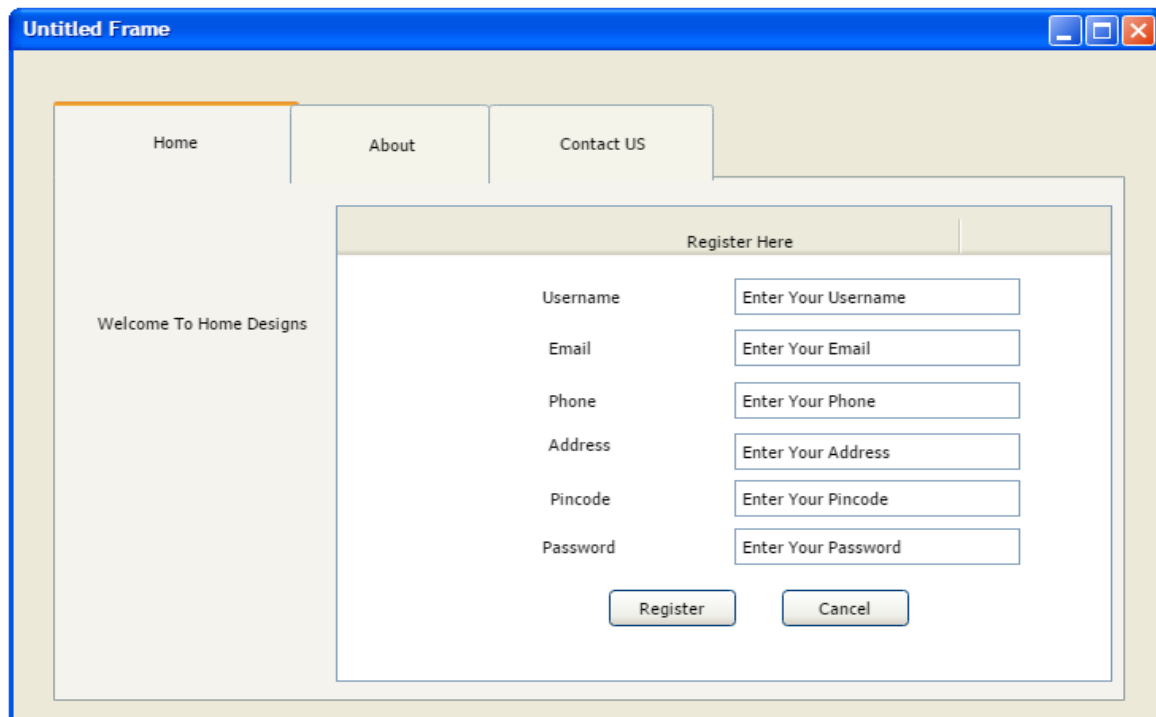
ANSA ANTONY  
2-26-2019

## LOGIN

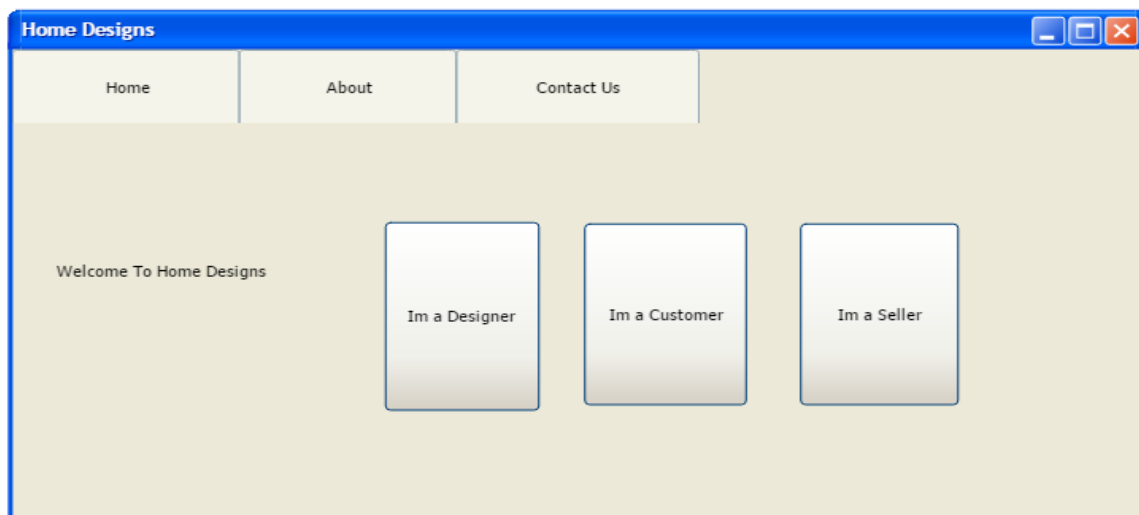


A screenshot of a web application window titled "Untitled Frame". The window has a light beige background. At the top, there is a navigation bar with three tabs: "Home" (selected), "About", and "Contact Us". Below the navigation bar, the main content area displays "Welcome To Home Designs". Overlaid on the right side of the main content area is a "Login Here" dialog box. This dialog box contains two input fields: "Username" with the placeholder text "Enter Your Username" and "Password" with the placeholder text "Enter Your Password". Below these fields is a "Login" button.

## REGISTRATION



A screenshot of a web application window titled "Untitled Frame". The window has a light beige background. At the top, there is a navigation bar with three tabs: "Home" (selected), "About", and "Contact US". Below the navigation bar, the main content area displays "Welcome To Home Designs". Overlaid on the right side of the main content area is a "Register Here" dialog box. This dialog box contains six input fields: "Username" (placeholder: "Enter Your Username"), "Email" (placeholder: "Enter Your Email"), "Phone" (placeholder: "Enter Your Phone"), "Address" (placeholder: "Enter Your Address"), "Pincode" (placeholder: "Enter Your Pincode"), and "Password" (placeholder: "Enter Your Password"). Below these fields are two buttons: "Register" and "Cancel".



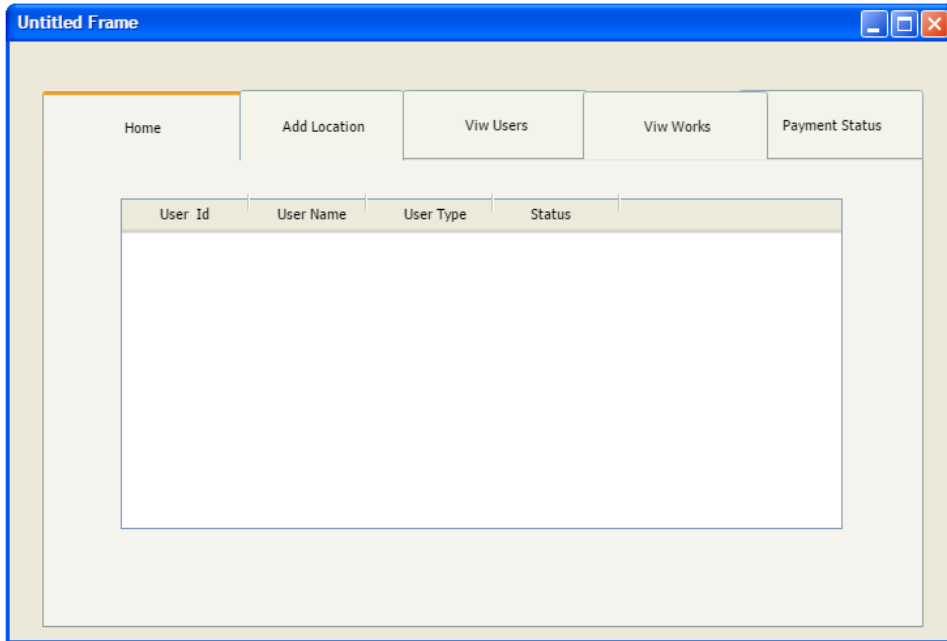
#### ADMIN-ADD CITY

The screenshot shows an "Untitled Frame" window. It has a navigation bar with five links: "Home", "Add Location", "Viw Users", "Viw Works", and "Payment Status". The "Add Location" link is highlighted with an orange underline. Below the navigation bar, the main content area has a light beige background. On the left, it says "Welcome Admin". In the center, there is a form titled "Location" with the following fields and labels:

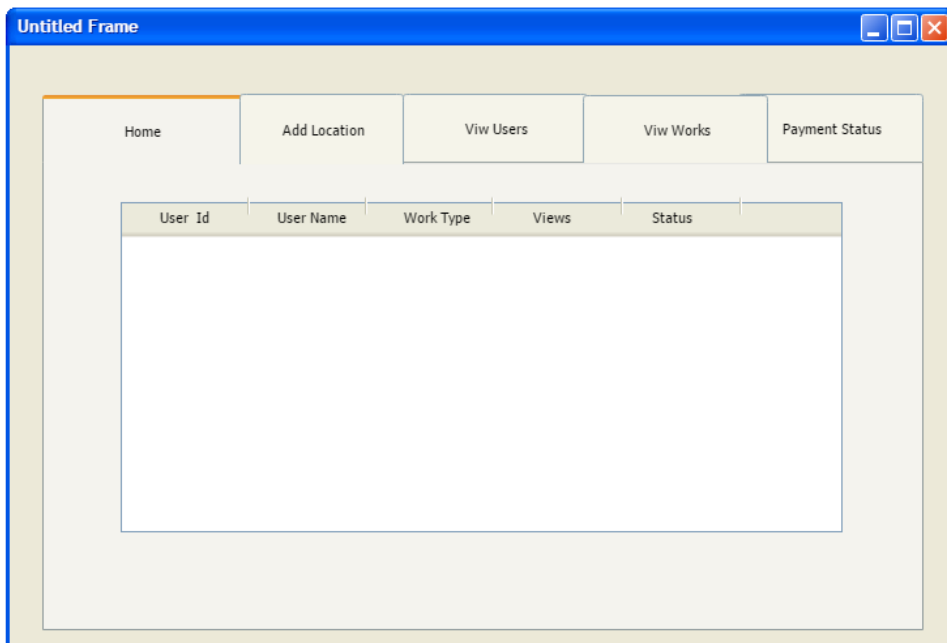
- Country: Enter Country Name
- State: Enter State Name
- District: Enter District Name
- City: Enter City Name
- Pincode: Enter Your Pincode

Below the form, there are two buttons: "Register" and "Cancel".

## ADMIN-VIEW USERS



## ADMIN – VIEW WORK



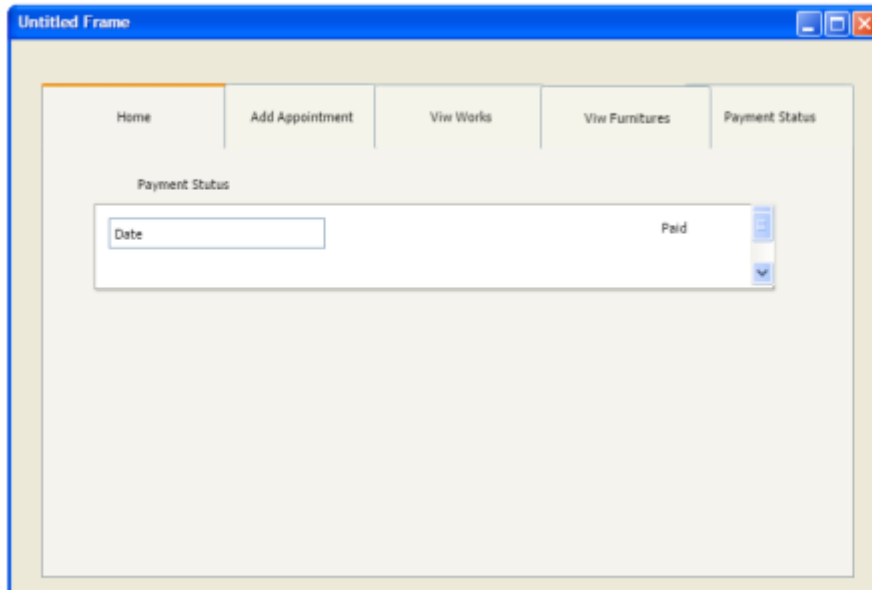
## ADMIN-CHECK PAYMENT STATUS

The screenshot shows a web application window titled "Untitled Frame". It features a navigation bar with five tabs: "Home", "Add Location", "Viw Users", "Viw Works", and "Payment Status". The "Payment Status" tab is currently selected. Below the navigation bar, there is a table with three columns: "Payment Id", "User Name", and "Status". The table is currently empty, showing only the header row.

## USER-TAKE APPOINTMENT

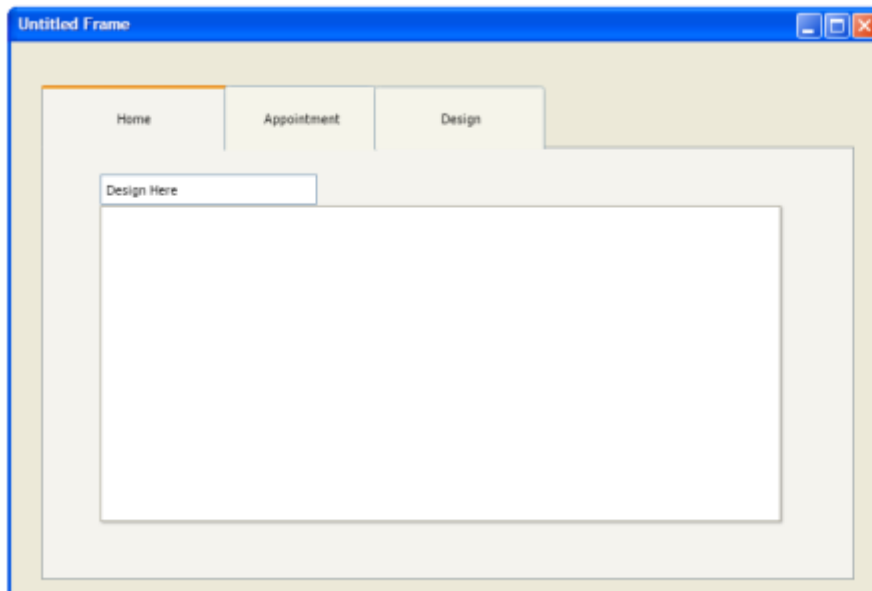
The screenshot shows a web application window titled "Untitled Frame". It features a navigation bar with five tabs: "Home", "Add Appointment", "Viw Works", "Viw Furnitures", and "Payment Status". The "Add Appointment" tab is currently selected. Below the navigation bar, there is a form for taking an appointment. The form includes a "Welcome User" message on the left and a registration form on the right. The registration form has the following fields: "Date", "Designer", "Time", "Location", and "Pincode". Each field has a corresponding input box with a placeholder text: "Date", "Enter Designer Name", "Enter Time", "Enter City Name", and "Enter Your Pincode". Below the input fields, there are two buttons: "Register" and "Cancel".

## USER-PAYMENT STATUS



The image shows a web application window titled "Untitled Frame". It features a navigation bar with five tabs: "Home", "Add Appointment", "Viv Works", "Viv Furnitures", and "Payment Status". The "Payment Status" tab is currently selected. Below the navigation bar, the text "Payment Status" is displayed. There is a form with a "Date" input field and a "Paid" button. A dropdown menu is visible next to the "Paid" button.

## DESIGN PAGE



The image shows a web application window titled "Untitled Frame". It features a navigation bar with three tabs: "Home", "Appointment", and "Design". The "Design" tab is currently selected. Below the navigation bar, the text "Design Here" is displayed. There is a large empty rectangular area for design.

## PAYMENT

Untitled Frame

Home Add Appointment View Works View Furnitures Payment Status

Payment

Location

Name as in the Card

Card No

IFSC

CVV

Card Expiry date