

Atliq Hardware's

Filters

region	All
market	All
division	All




























Customer

Net Sales Performance

All Values are in USD

Customer	NS 2019	NS 2020	NS 2021	2021 vs 2020
Acclaimed Stores	1.4M	2.9M	10.9M	378.08%
All-Out		0.2M	0.8M	495.70%
Amazon	12.2M	37.5M	82.1M	218.87%
Argos (Sainsbury's)	0.4M	0.7M	2.3M	305.98%
Atlas Stores	0.2M	0.7M	3.2M	470.34%
Atliq e Store	7.2M	23.7M	53.0M	223.83%
Atliq Exclusive	9.6M	17.7M	61.1M	345.77%
BestBuy	0.9M	1.8M	6.3M	356.08%
Boulanger	0.2M	0.8M	4.1M	492.93%
Chip 7	0.6M	1.3M	5.5M	416.07%
Chiptec		0.4M	3.0M	722.03%
Control	0.9M	2.2M	7.7M	349.23%
Coolblue	0.5M	1.2M	4.2M	360.00%
Costco	1.1M	2.8M	9.3M	337.37%
Croma	1.7M	2.5M	7.5M	305.11%
Currys (Dixons Carphone)	0.3M	0.8M	1.9M	246.94%
Digimarket	0.8M	1.7M	4.1M	241.05%
Ebay	2.6M	6.3M	15.2M	242.16%
Electricalsara Stores	0.1M	0.6M	1.9M	285.96%
Electricalsbea Stores		0.1M	0.7M	504.64%
Electricalslance Stores	0.1M	0.7M	2.3M	313.34%
Electricalslytical	1.8M	2.6M	11.9M	457.50%
Electricalsocity	2.3M	3.5M	12.4M	358.75%
Electricalsquipo Stores	0.2M	0.7M	3.6M	535.32%
Elite	0.4M	0.8M	4.1M	495.52%
Elkj�p	0.5M	1.3M	5.2M	391.90%
Epic Stores	0.4M	0.9M	4.2M	446.06%
Euronics	0.4M	0.9M	3.9M	444.67%
Expert	0.8M	1.8M	6.4M	363.98%
Expression	1.7M	3.0M	9.8M	328.24%
Ezone	1.5M	2.0M	7.9M	391.62%
Flawless Stores	0.1M	0.5M	1.8M	396.28%
Flipkart	2.9M	8.3M	19.3M	231.03%
Fnac-Darty	0.5M	0.8M	2.9M	349.77%
Forward Stores	0.6M	1.5M	4.1M	271.97%
Girias	1.5M	2.1M	8.7M	419.29%
Info Stores	0.1M	0.5M	1.8M	384.09%
Insight	0.4M	1.0M	2.8M	271.84%
Integration Stores		0.2M	1.4M	887.19%
Leader	4.7M	6.0M	18.8M	314.81%

Atliq Hardwares

Logic Stores	0.2M	0.9M	4.8M	 515.17%
Lotus	1.5M	2.1M	8.1M	 382.61%
Neptune	1.0M	3.4M	16.1M	 471.50%
Nomad Stores	0.5M	1.6M	4.0M	 246.89%
Notebillig	0.2M	0.4M	1.1M	 287.39%
Nova		0.0M	0.4M	 2664.92%
Novus	1.9M	3.7M	9.9M	 264.20%
Otto	0.3M	0.4M	1.2M	 298.58%
Premium Stores	0.5M	1.1M	3.9M	 353.09%
Propel	1.6M	2.5M	10.8M	 440.64%
Radio Popular	0.5M	1.5M	5.3M	 362.56%
Radio Shack	0.8M	1.7M	5.4M	 311.51%
Reliance Digital	1.6M	2.6M	9.7M	 377.90%
Relief	0.4M	1.0M	4.1M	 403.57%
Sage	4.8M	6.4M	20.7M	 321.52%
Saturn	0.2M	0.4M	1.2M	 310.46%
Sorefoz	0.6M	1.1M	4.7M	 433.63%
Sound	0.6M	1.7M	4.4M	 260.26%
Staples	1.2M	2.9M	8.8M	 306.95%
Surface Stores	0.1M	0.5M	2.1M	 398.80%
Synthetic	1.9M	4.4M	12.2M	 275.98%
Taobao	0.2M	1.3M	3.3M	 248.66%
UniEuro	0.6M	1.6M	7.3M	 457.03%
Vijay Sales	1.7M	2.1M	8.5M	 397.78%
Viveks	1.6M	2.2M	7.8M	 348.10%
walmart	1.3M	2.6M	9.7M	 370.45%
Zone	0.3M	1.6M	5.3M	 336.20%
Grand Total	87.5M	196.7M	598.9M	304.48%