

Pizza Sales Analysis Dashboard

category

All

817.86K

Total Sales

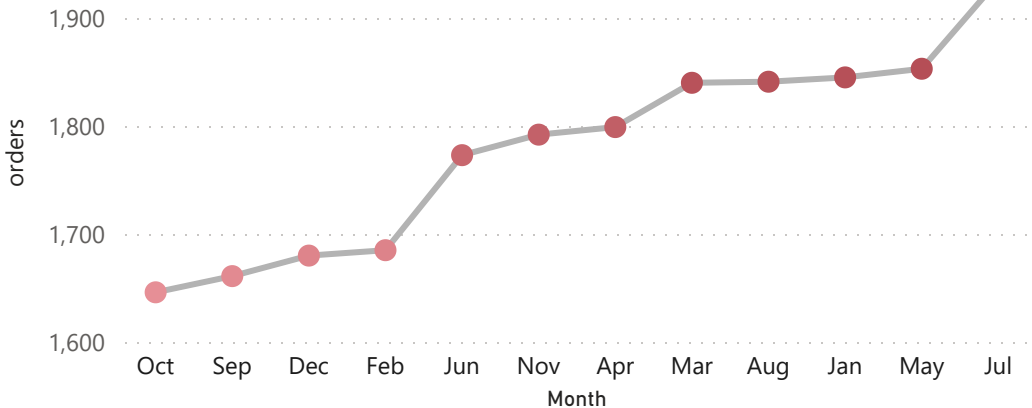
135.81

Avg orders in a day

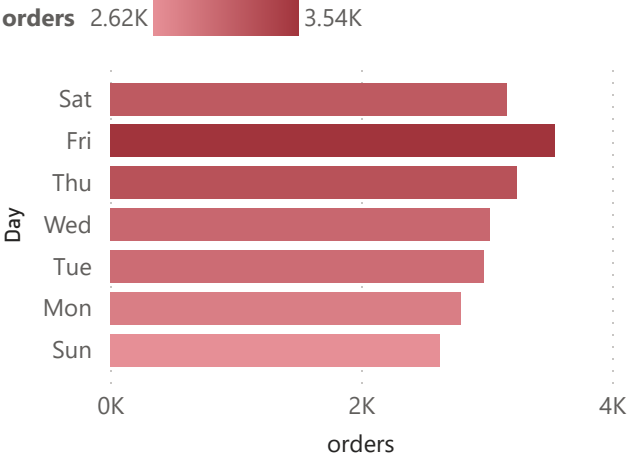
21K

orders

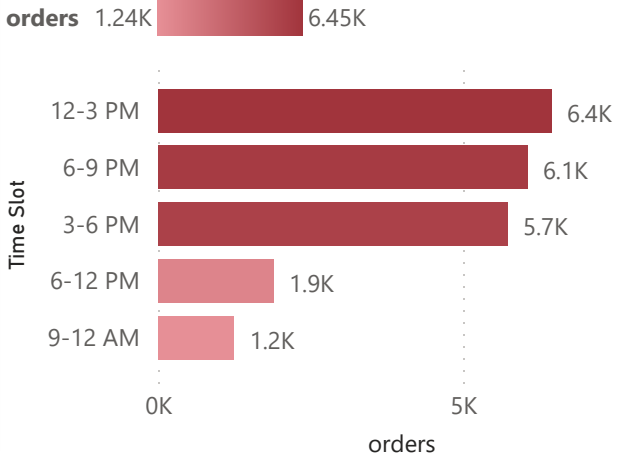
Sales by Month



What days are more likely busy??



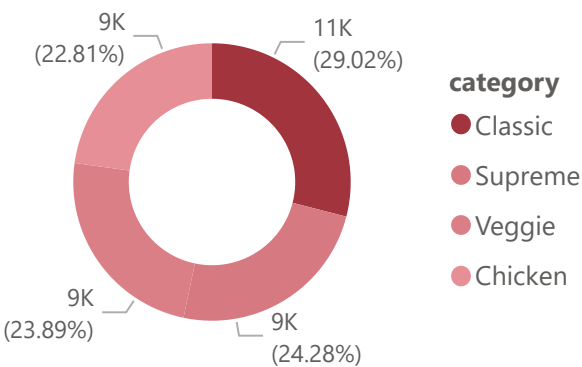
What are the peaks hours?



Top 5 Pizzas

category	name	Total Sales	Sum of quantity
Supreme	The Spicy Italian Pizza	34,831.25	1924
Classic	The Classic Deluxe Pizza	38,180.50	2453
Chicken	The California Chicken Pizza	41,409.50	2370
Chicken	The Barbecue Chicken Pizza	42,768.00	2432
Chicken	The Thai Chicken Pizza	43,434.25	2371
Total		200,623.50	11550

Preferred Category



Preferred Size

