

URBAN ECOMMERCE SALES DASHBOARD

438K

Sum of Amount

5615

Sum of Quantity

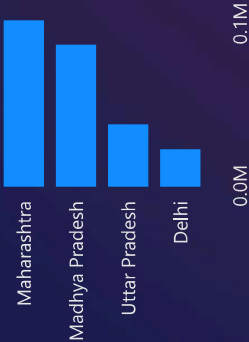
37K

Sum of Profit

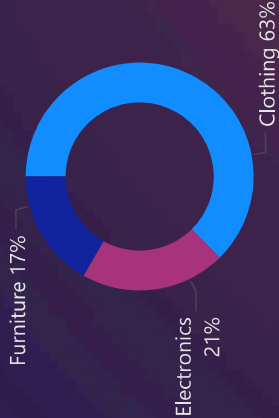
121K

Sum of AOV


Sum of Amount by State



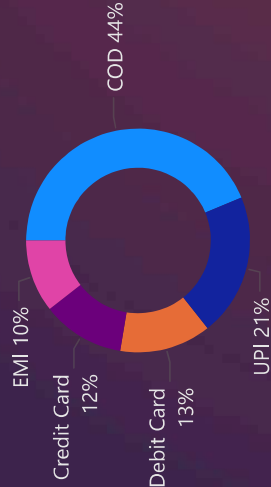
Sum of Quantity by Category



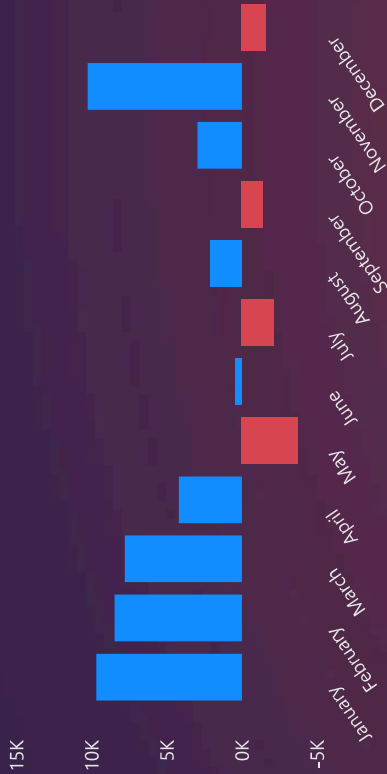
Sum of Amount by CustomerName



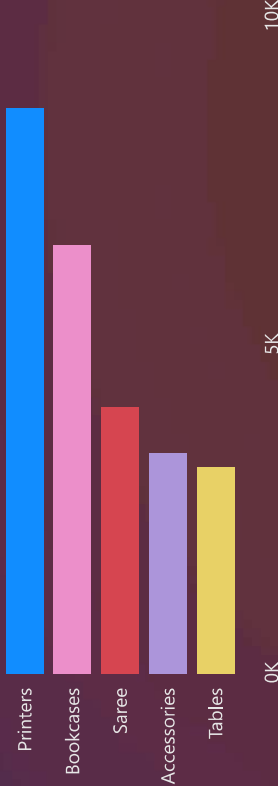
Sum of Quantity by PaymentMode



Profit by Month



Sum of Profit by Sub-Category



State

All

Qtr 1

Qtr 2

Qtr 3

Qtr 4